





### Uzbekistan 2 - 2 Spain

• 非 紫 ※

Group B - Match 27 16 November 2023 16:00 Kick Off Manahan Stadium

**POST MATCH SUMMARY REPORT** 

#### **Match Summary - Teams**



#### **Uzbekistan**

#### STARTING

- SOBIROV Muhammadyusuf GK
- KARIMOV Behruzjon ↓ 56'
- TULKUNBEKOV Azizbek
- MIRZAEV Lazizbek (C)
- - SHUKURULLAEV Bekhruz **⊕** 45+4'
- SAIDOV Amirbek © 54' + 86'
- DJUMATOV Bekhruz 13
- **REIMOV Mukhammedali** 16
- KARIMOV Ollabergan 485'
- ABDULBORIEV Sherzodbek
- DF ABDULLAEV Dilshod

#### SUBSTITUTES

- GK BURIEV Jakhongir
- GK MAMATKULOV Jahongir
- YOKUBOV Aminbek
- URINBOEV Yakhyo **1** 85'
- **UKTAMOV** Ozodbek
- TURGUNBOEV Abdulkhamid
- FW ABRAEV Kuvonchbek
- FW SHODIBOEV Shodiyor 14
- **ERGASHOV Ozodbek**
- HIKMATULLAEV Jasur





#### **Distribution in the Final Third**





#### STARTING

- JIMENEZ Raul GK
- 47' (C) MARTIN Jon DF (2) 4
  - LOPEZ Pablo (2)
- **19'** MARTIN Roberto FW
- **HUESTAMENDIA Peio** MF 11
- **₹ 79' ⊕ 10'** OYONO Igor MF 12
  - MERINO Izan DF 14
  - DF 15 **CUENCA Andres**
  - BERNAL Marc MF 16
    - MESA Oscar FW 17 (2)
  - JUNYENT Quim MF 18

#### SUBSTITUTES

- ARBOL Fran GK 13
- GONZALEZ Marcos GK 21
  - **FORT Hector** DF
  - MUNOZ Dani DF 3
  - 0
  - **CUBARSI** Pau MF (2)
- (2) **1** 63' PRIM Pau MF 6
- GUIU Marc 8
- HERNANDEZ Juan FW 10
  - YANEZ Daniel MF (2) **1** 63' 19
  - PAULO IAGO MF 20

#### **Match Summary - Key Statistics**



#### **Uzbekistan**





#### **Possession**

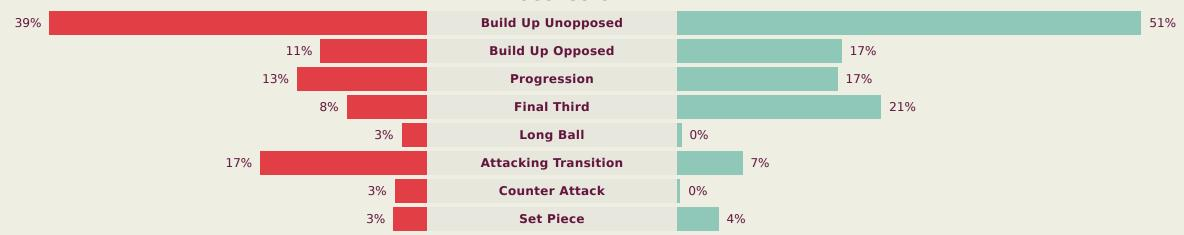
Total	31.7%	7.3%	61%		Total		
2			2				
11 (3)		Attempts at Goal (On Target)					
389 (339)			744 (688)				
87 %			92 %				
71			105				
5			15				
65			213				
11			28				
6		Ball Progressions			33		
300 (63)	De	efensive Pressures Applied (Dir	ect Pressures)		140 (31)		
54			35				
59	Second Balls				70		
119.6 km			111.6 km				
5.4 km			5.4 km				



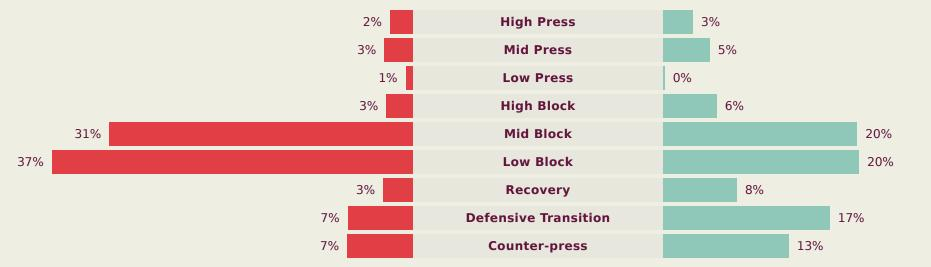
#### **Phases of Play**







#### **OUT OF POSSESSION**





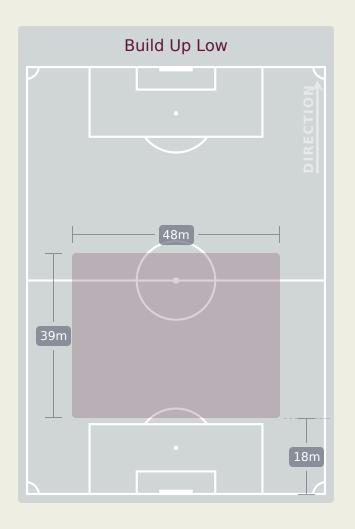
# IN POSSESSION

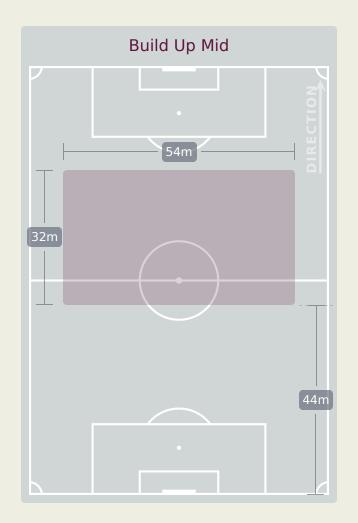


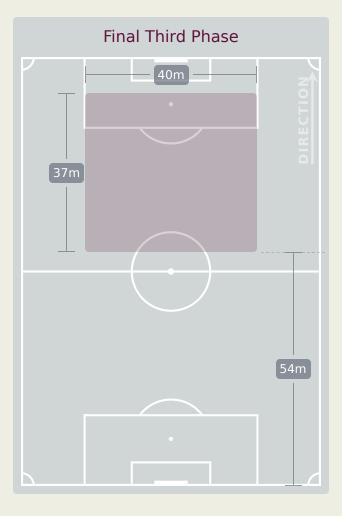


#### **In Possession Line Height & Team Length**



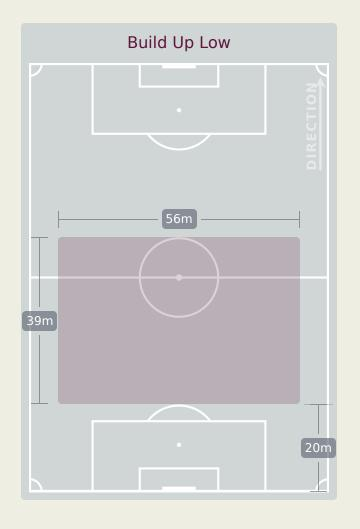


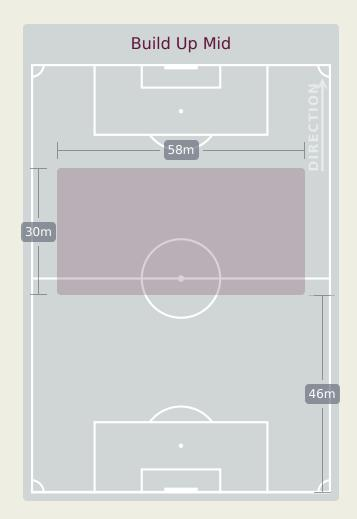


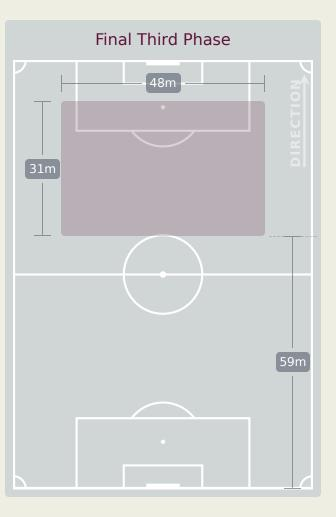


#### In Possession Line Height & Team Length











#### **Uzbekistan**

4 Units Complete Attempted DEFENSIVE MIDFIELD ADVANCED MIDFIELD

Attempted Line Breaks 7
Inside Shape 2
Outside Shape 5

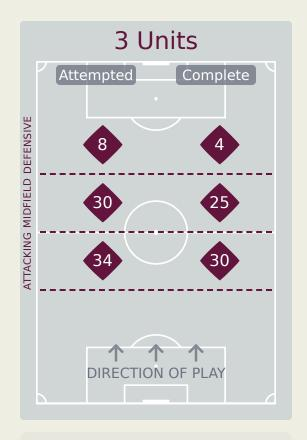
Attempted Line Breaks

96

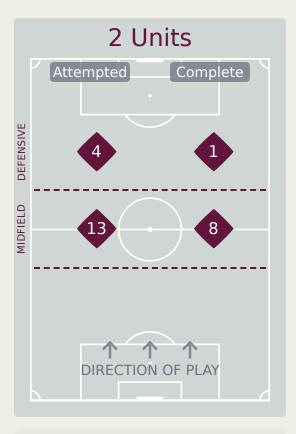






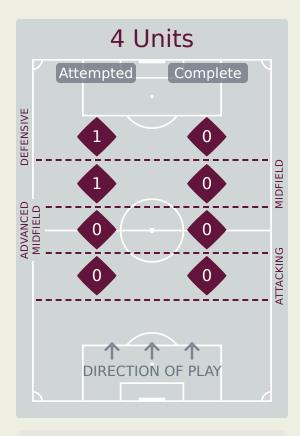


Attempted Line Breaks	72
Inside Shape	25
Outside Shape	47



Attempted Line Breaks	17
Inside Shape	11
Outside Shape	6





Attempted Line Breaks 2
Inside Shape 1
Outside Shape 1

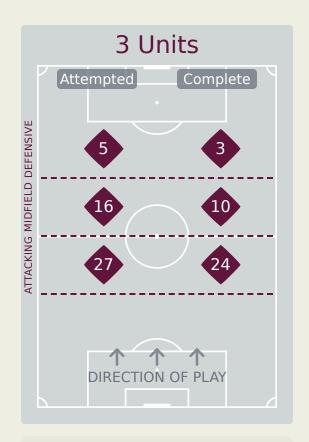
Attempted Line Breaks

133

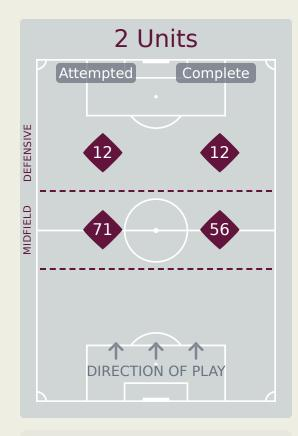












Attempted Line Breaks	83
Inside Shape	40
Outside Shape	43





						4 Uı	nits			3 Units		2 \	Jnits		Direction		Di	stribution 1	Гуре
#	Player	Line Breaks Attempted	Line Breaks Completed	Completion	Attacking Line	Attacking Midfield Line	Midfield Line	Defensive Line	Attacking Line	Midfield Line	Defensive Line	Midfield Line	Defensive Line	Through	Around	Over	Pass	Cross	Ball Progression
21	SOBIROV Muhammadyusuf	11	4	36%			1	1	2	2	2	3				11	11		
4	KARIMOV Behruzjon	3	1	33%				1	1				1	1	2		3		
5	TULKUNBEKOV Azizbek	11	10	90%	1	1			4	3		2		1	9	1	10		1
7	MIRZAEV Lazizbek	5	5	100%			1		1	2	1			1	4		5		
8	SHUKURULLAEV Bekhruz	7	6	85%						4	1	1	1	2	5		6	1	
9	SAIDOV Amirbek	1											1	1				1	
13	DJUMATOV Bekhruz	6	5	83%					1	3		2				6	6		
16	REIMOV Mukhammedali	7	4	57%					4	1	1	1		3	4		7		
17	KARIMOV Ollabergan	12	7	58%				1	3	3	2	2	1	4	3	5	12		
19	ABDULBORIEV Sherzodbek	24	22	91%					14	7	1	2		1	20	3	23	1	
20	ABDULLAEV Dilshod	6	5	83%					4	2				1	4	1	6		
3	URINBOEV Yakhyo	2	1	50%						2						2	2		
14	SHODIBOEV Shodiyor																		
18	HIKMATULLAEV Jasur	1	1	100%						1					1		1		





					4 Units		3 Units		2 Units		Direction			Distribution Type					
#	Player	Line Breaks Attempted	Line Breaks Completed	Line Break Completion %	Attacking Line	Attacking Midfield Line	Midfield Line	Defensive Line	Attacking Line	Midfield Line	Defensive Line	Midfield Line	Defensive Line	Through	Around	Over	Pass	Cross	Ball Progression
1	JIMENEZ Raul	5	2	40%			1		2			2				5	5		
4	MARTIN Jon	20	15	75%					5	2	1	12		10	6	4	20		
7	LOPEZ Pablo	5	3	60%						1		2	2	2		3	2	2	1
8	MARTIN Roberto	9	8	88%						2	1	3	3	2	5	2	8	1	
11	HUESTAMENDIA Peio	4	4	100%								1	3		3	1	3	1	
12	OYONO Igor	1	1	100%								1		1			1		
14	MERINO Izan	14	11	78%					6	1		7		3	9	2	13	1	
15	CUENCA Andres	24	18	75%					8	2	2	11	1	10	9	5	23		1
16	BERNAL Marc	11	9	81%					1	2		6	2	4	3	4	11		
17	MESA Oscar	18	15	83%					5	3		10		3	12	3	17		1
18	JUNYENT Quim	15	14	93%				1		3		11		7	8		15		
6	PRIM Pau	3	2	66%								3		2		1	2	1	
9	GUIU Marc																		
10	HERNANDEZ Juan																		
19	YANEZ Daniel	1	1	100%									1		1				1
20	PAULO IAGO	3	2	66%							1	2		1		2	3		

#### **Passing Networks**



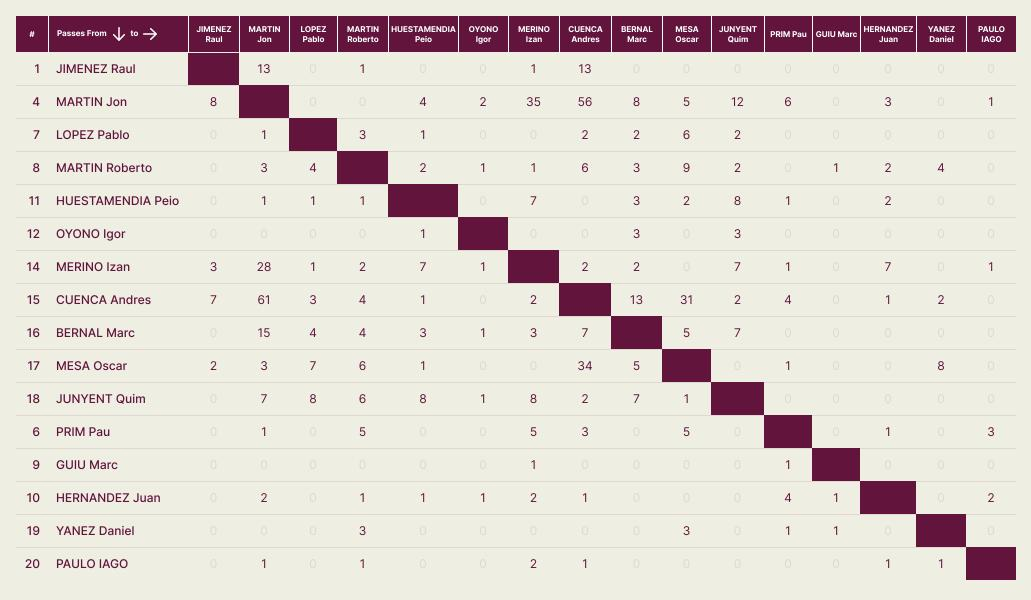


#	Passes From $\downarrow$ to $\rightarrow$	SOBIROV Muhammadyusuf	KARIMOV Behruzjon	TULKUNBEKOV Azizbek	MIRZAEV Lazizbek	SHUKURULLAEV Bekhruz	SAIDOV Amirbek	DJUMATOV Bekhruz	REIMOV Mukhammedali	KARIMOV Ollabergan	ABDULBORIEV Sherzodbek	ABDULLAEV Dilshod	URINBOEV Yakhyo	SHODIBOEV Shodiyor	HIKMATULLAEV Jasur
21	SOBIROV Muhammadyusuf		1	1	3			1			3	4			
4	KARIMOV Behruzjon	0		5			2		1	1		2			
5	TULKUNBEKOV Azizbek		4		5	0	1	5	3	4		13			
7	MIRZAEV Lazizbek		2	3		3	1	2		3	5	3			
8	SHUKURULLAEV Bekhruz				4		3	1	2	3	6				3
9	SAIDOV Amirbek					0		0	3	3					
13	DJUMATOV Bekhruz	5		3	1		2		3	1	21	18			
16	REIMOV Mukhammedali			7	2	3		3		3	3	5	1		
17	KARIMOV Ollabergan		1	7	2	3		4	4		7	1			
19	ABDULBORIEV Sherzodbek				5	11	1	12	5	5		7		1	1
20	ABDULLAEV Dilshod	2	7	8	1			21	3	3	8		0		
3	URINBOEV Yakhyo				1				1			0		0	
14	SHODIBOEV Shodiyor												0		0
18	HIKMATULLAEV Jasur					3					1				

Top 5 Player to Player Passers							
Player	Passed To	% of Total Team Passes					
DJUMATOV Bekhruz	ABDULBORIEV Sherzodbek	6.4%					
ABDULLAEV Dilshod	DJUMATOV Bekhruz	6.4%					
DJUMATOV Bekhruz	ABDULLAEV Dilshod	5.5%					
TULKUNBEKOV Azizbek	ABDULLAEV Dilshod	4%					
ABDULBORIEV Sherzodbek	DJUMATOV Bekhruz	3.7%					

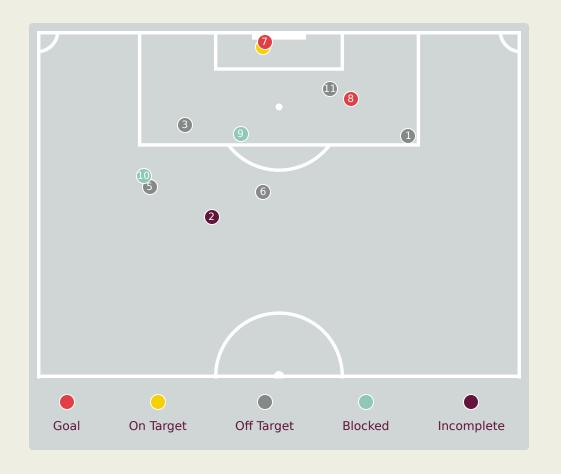
#### **Passing Networks**

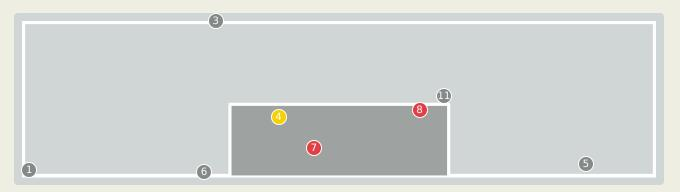




Top 5 Player to Player Passers							
Player	Passed To	% of Total Team Passes					
CUENCA Andres	MARTIN Jon	9.1%					
MARTIN Jon	CUENCA Andres	8.4%					
MARTIN Jon	MERINO Izan	5.2%					
MESA Oscar	CUENCA Andres	5.1%					
CUENCA Andres	MESA Oscar	4.6%					





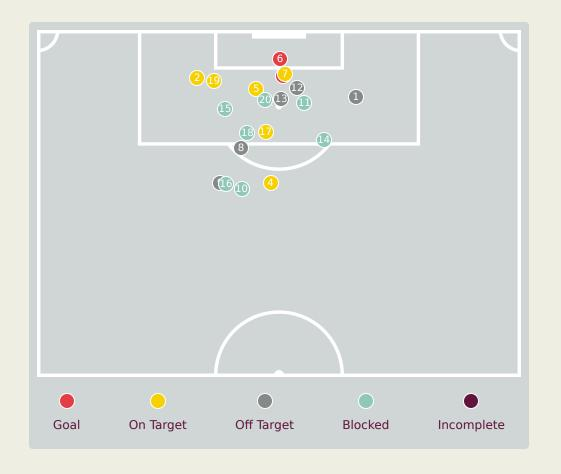


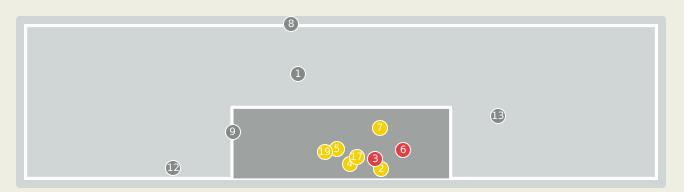
Key	Outcome	Shots
•	Goals	2
•	On Target	1
•	Off Target	5
•	Blocked	2
•	Incomplete	1



Time	Player	Outcome	Body Part	Delivery Type
31	5 TULKUNBEKOV Azizbek	Deflected Off Target - Defensive Event	Right Foot	Ball Progression
39	19 ABDULBORIEV Sherzodbek	Incomplete	Left Foot	Pass
39	19 ABDULBORIEV Sherzodbek	Deflected Off Target - Defensive Event	Left Foot	Pass
40	20 ABDULLAEV Dilshod	On Target - Saved	Head	Corner
42	19 ABDULBORIEV Sherzodbek	Off Target	Left Foot	Other
46	16 REIMOV Mukhammedali	Off Target	Right Foot	Pass
48	8 SHUKURULLAEV Bekhruz	On Target - Goal	Right Foot	Loose Ball
53	9 SAIDOV Amirbek	On Target - Goal	Right Foot	Pass
61	16 REIMOV Mukhammedali	Incomplete - Blocked	Right Foot	Pass
64	18 HIKMATULLAEV Jasur	Incomplete - Blocked	Right Foot	Pass
82	9 SAIDOV Amirbek	Off Target	Head	Cross







Key	Outcome	Shots
•	Goals	2
•	On Target	6
•	Off Target	5
•	Blocked	7
	Incomplete	0

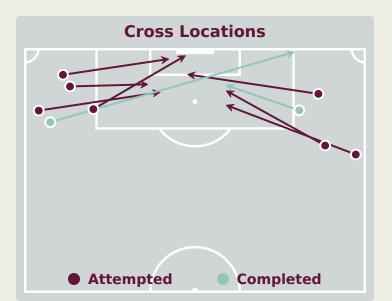


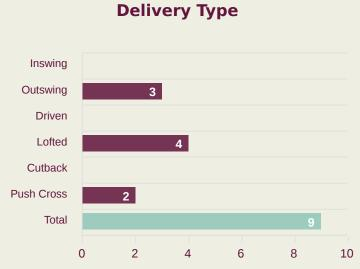
Time	Player	Outcome	Body Part	Delivery Type
4	14 MERINO Izan	Off Target	Right Foot	Pass
9	8 MARTIN Roberto	On Target - Saved	Left Foot	Pass
9	12 OYONO Igor	On Target - Goal	Right Foot	Other
18	16 BERNAL Marc	Deflected On Target - Saved	Right Foot	Pass
18	8 MARTIN Roberto	On Target - Saved	Right Foot	Other
18	8 MARTIN Roberto	On Target - Goal	Left Foot	Other
33	4 MARTIN Jon	On Target - Goal Prevented	Head	Corner
35	16 BERNAL Marc	Off Target	Left Foot	Loose Ball
52	17 MESA Oscar	Deflected Off Target - Saved	Left Foot	Other
58	16 BERNAL Marc	Incomplete - Blocked	Left Foot	Loose Ball
58	12 OYONO Igor	Incomplete - Blocked	Left Foot	Loose Ball
59	8 MARTIN Roberto	Off Target	Head	Cross
66	4 MARTIN Jon	Off Target	Head	Corner
75	10 HERNANDEZ Juan	Incomplete - Blocked	Left Foot	Pass
81	19 YANEZ Daniel	Incomplete - Blocked	Left Foot	Pass
81	8 MARTIN Roberto	Incomplete - Blocked	Right Foot	Pass
81	9 GUIU Marc	On Target - Saved	Right Foot	Loose Ball



Time	Player	Outcome	Body Part	Delivery Type
83	9 GUIU Marc	Incomplete - Blocked	Left Foot	Pass
83	9 GUIU Marc	On Target - Saved	Left Foot	Pass
92	9 GUIU Marc	Incomplete - Blocked	Right Foot	Cross

#### **Crosses (Open Play)**









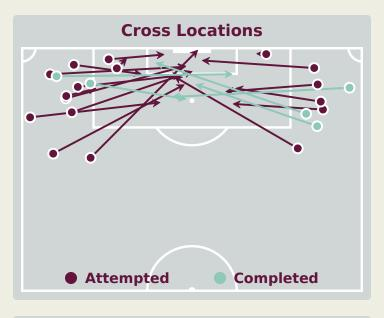


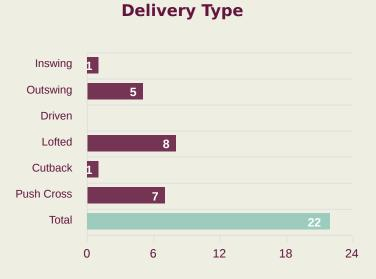


#	Player	Inswing	Outswing	Driven	Lofted	Cutback	Push Cross	Total Attempted
21	SOBIROV Muhammadyusuf							
4	KARIMOV Behruzjon		2					2
5	TULKUNBEKOV Azizbek							
7	MIRZAEV Lazizbek						1	1
8	SHUKURULLAEV Bekhruz		1				1	2
9	SAIDOV Amirbek				1			1
13	DJUMATOV Bekhruz							
16	REIMOV Mukhammedali							
17	KARIMOV Ollabergan				2			2
19	ABDULBORIEV Sherzodbek				1			1
20	ABDULLAEV Dilshod							
3	URINBOEV Yakhyo							
14	SHODIBOEV Shodiyor							
18	HIKMATULLAEV Jasur							

#### **Crosses (Open Play)**







Cross Zones					
	2	•	1		
11				8	



#	Player	Inswing	Outswing	Driven	Lofted	Cutback	Push Cross	Total Attempted
1	JIMENEZ Raul	0	0	0	0	0	0	0
4	MARTIN Jon							
7	LOPEZ Pablo	1	2		3		3	9
8	MARTIN Roberto				1			1
11	HUESTAMENDIA Peio		1		2		1	4
12	OYONO Igor							
14	MERINO Izan				1			1
15	CUENCA Andres							
16	BERNAL Marc							
17	MESA Oscar				1			1
18	JUNYENT Quim							
6	PRIM Pau							
9	GUIU Marc							
10	HERNANDEZ Juan		1			1		2
19	YANEZ Daniel		1				3	4
20	PAULO IAGO							

#### **Offering to Receive**



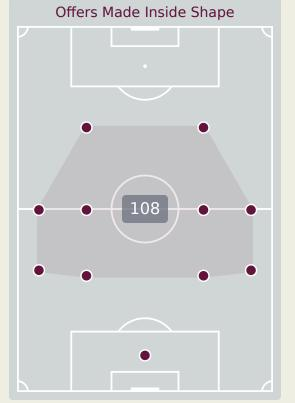


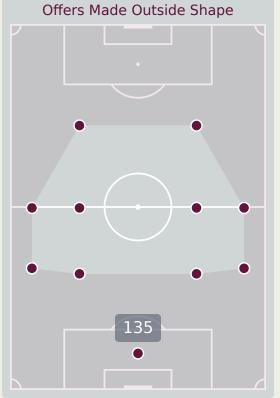












#	Player	Offers Made	Offers Received	% Made & Received
21	SOBIROV Muhammadyusuf	4	2	50%
4	KARIMOV Behruzjon	29	13	44.8%
5	TULKUNBEKOV Azizbek	22	8	36.4%
7	MIRZAEV Lazizbek	43	12	27.9%
8	SHUKURULLAEV Bekhruz	17	7	41.2%
9	SAIDOV Amirbek	13	3	23.1%
13	DJUMATOV Bekhruz	0	0	0%
16	REIMOV Mukhammedali	22	10	45.5%
17	KARIMOV Ollabergan	50	25	50%
19	ABDULBORIEV Sherzodbek	12	7	58.3%
20	ABDULLAEV Dilshod	17	8	47.1%
3	URINBOEV Yakhyo	0	0	0%
14	SHODIBOEV Shodiyor	4	1	25%
18	HIKMATULLAEV Jasur	10	3	30%



**Offers Made in Middle Third** 

#### **Offering to Receive**

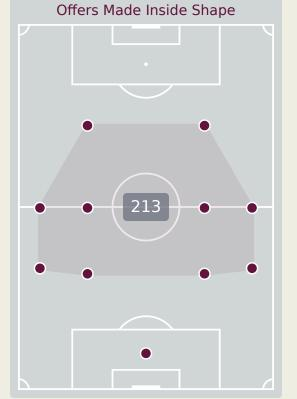


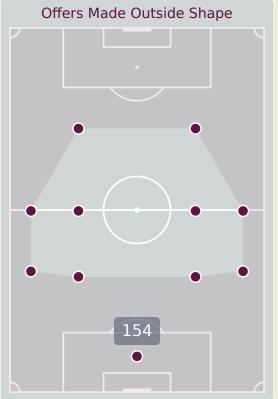












#	Player	Offers Made	Offers Received	% Made & Received
1	JIMENEZ Raul	4	0	0%
4	MARTIN Jon	2	2	100%
7	LOPEZ Pablo	11	1	9.1%
8	MARTIN Roberto	36	14	38.9%
11	HUESTAMENDIA Peio	41	14	34.1%
12	OYONO Igor	41	5	12.2%
14	MERINO Izan	40	9	22.5%
15	CUENCA Andres	14	13	92.9%
16	BERNAL Marc	33	12	36.4%
17	MESA Oscar	13	5	38.5%
18	JUNYENT Quim	74	29	39.2%
6	PRIM Pau	13	1	7.7%
9	GUIU Marc	6	2	33.3%
10	HERNANDEZ Juan	22	10	45.5%
19	YANEZ Daniel	5	1	20%
20	PAULO IAGO	12	3	25%



131

**Offers Made in Middle Third** 

#### **Movement to Receive**

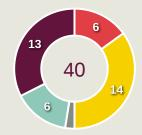
#### **Uzbekistan**



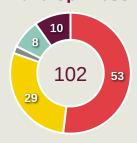
#### **Movement Types by Phase**

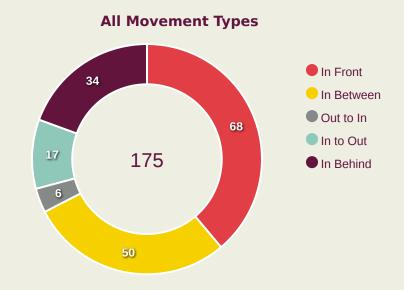


#### **Progression Phase**



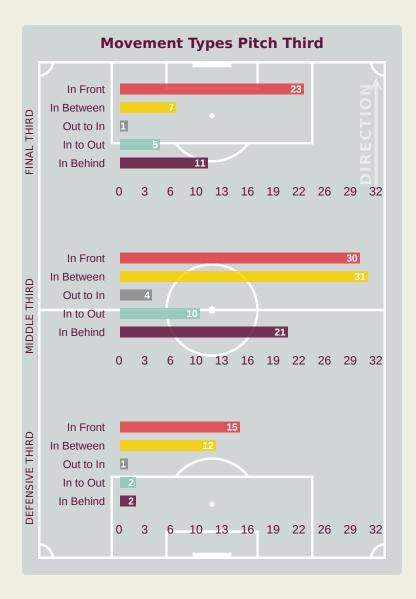
#### **Build Up Phase**





#### **Top Ranked Players**

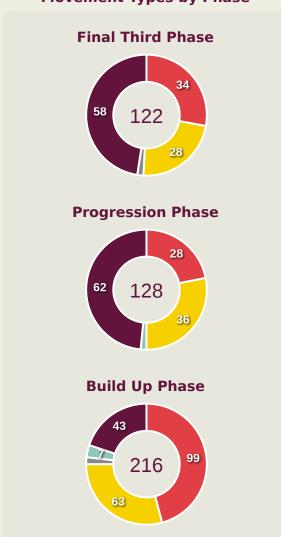
Туре	Player	Movements
In Front	17 KARIMOV Ollabergan	19
In Between	17 KARIMOV Ollabergan	15
Out to In	17 KARIMOV Ollabergan	2
In to Out	17 KARIMOV Ollabergan	8
In Behind	9 SAIDOV Amirbek	10

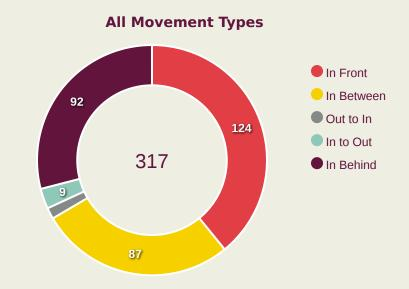


#### **Movement to Receive**



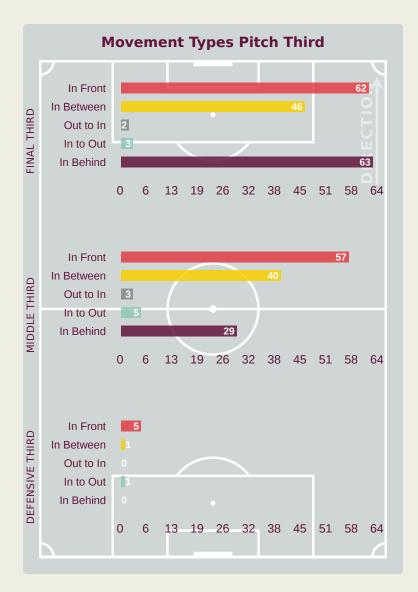
#### **Movement Types by Phase**





#### **Top Ranked Players**

Туре	Player	Movements
In Front	18 JUNYENT Quim	36
In Between	18 JUNYENT Quim	28
Out to In	8 MARTIN Roberto	2
In to Out	18 JUNYENT Quim	4
In Behind	12 OYONO Igor	20





# OUT OF POSSESSION





#### **Defensive Actions**





•

**Forced Turnovers** 



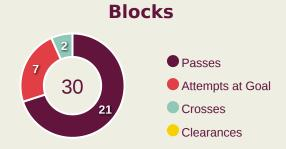




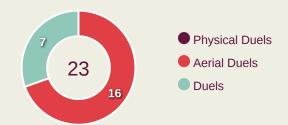




	Action
	Possession Regain
DIRECTION	DIRECTION
•	
• •	• •







Most Possession Regains
11
SOBIROV Muhammadyusuf  GOALKEEPER

#	Player	Total Possession Regains
21	SOBIROV Muhammadyusuf	11
4	KARIMOV Behruzjon	
5	TULKUNBEKOV Azizbek	2
7	MIRZAEV Lazizbek	1
8	SHUKURULLAEV Bekhruz	1
9	SAIDOV Amirbek	2
13	DJUMATOV Bekhruz	2
16	REIMOV Mukhammedali	1
17	KARIMOV Ollabergan	1
19	ABDULBORIEV Sherzodbek	1
20	ABDULLAEV Dilshod	2
3	URINBOEV Yakhyo	
14	SHODIBOEV Shodiyor	
18	HIKMATULLAEV Jasur	

#### **Defensive Actions**



1

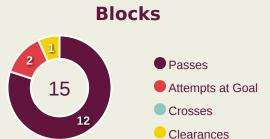












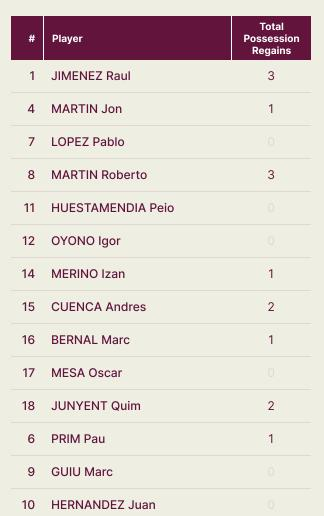
**Possession Contests** 

23

Physical Duels

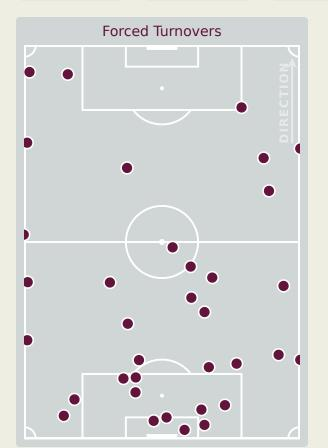
Aerial Duels

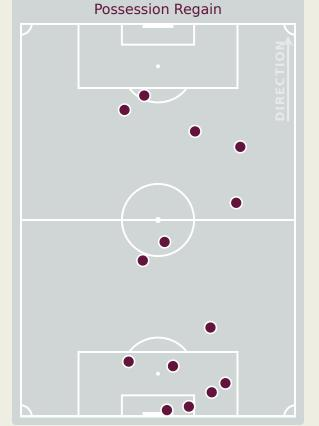
Duels



YANEZ Daniel

**PAULO IAGO** 

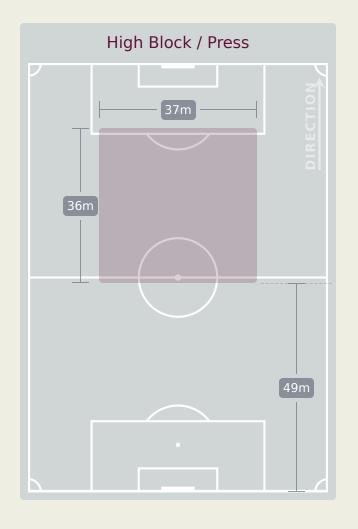


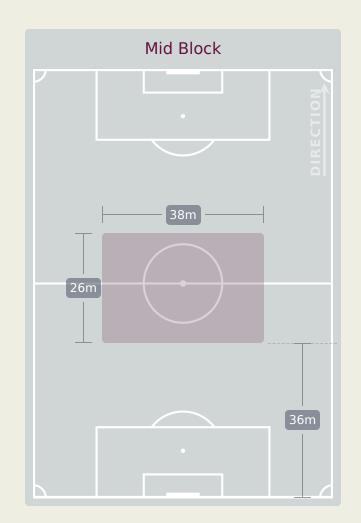


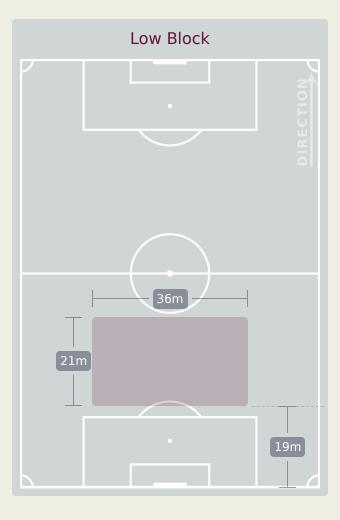


#### **Defensive Line Height & Team Length**





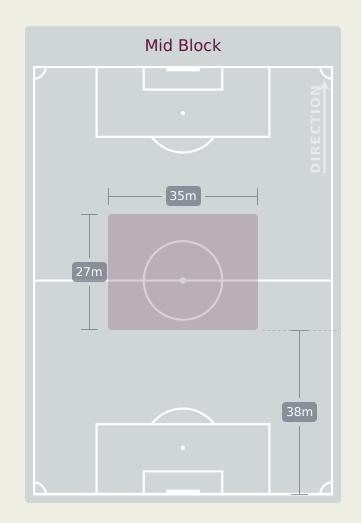


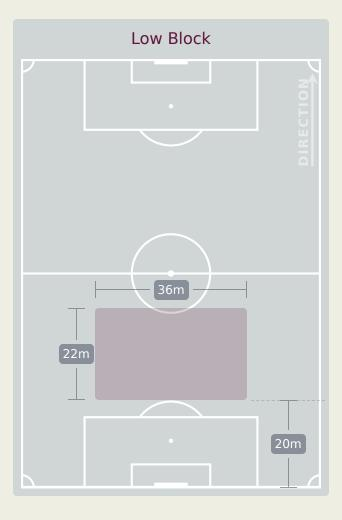


#### **Defensive Line Height & Team Length**







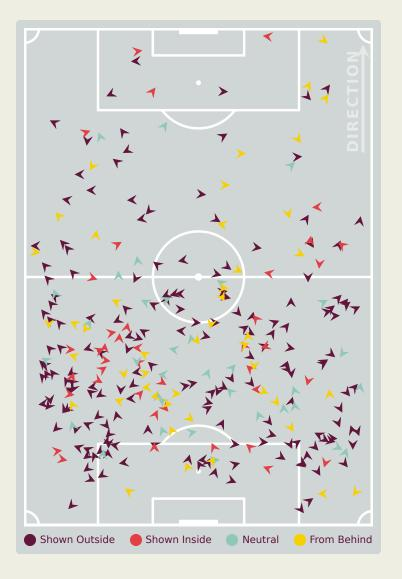


#### **Defensive Pressure**



#### **Uzbekistan**





300	Total Pressures	140
63	Direct Pressures	31
1.32s	Avg Pressure Duration	1.43s
54	Forced Turnovers	35
19.44s	Ball Recovery Time	9.49s
117	Pushing on into Pressing	56
263	Pushing on	131
41	Pressing Direction Inside	15
179	Pressing Direction Outside	76

Most Direct
Pressures

12

SAIDOV Amirbek
CENTRE FORWARD

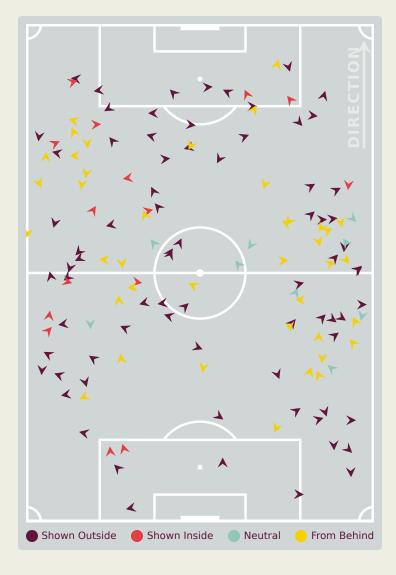
Pressures

6

MESA Oscar

LEFT BACK

**Most Direct** 





# GOALKEEPING



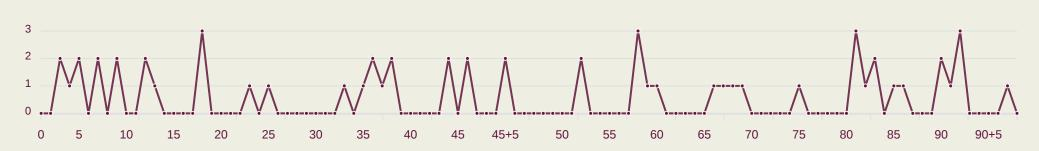


#### **Goalkeeping Involvement**



#### **Uzbekistan**

#### **Uzbekistan GK Involvement Timeline**

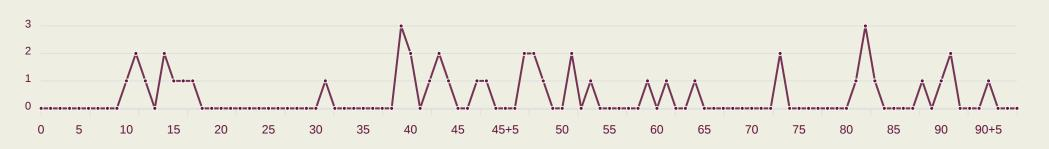






#### **Spain**

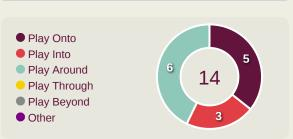
#### **Spain GK Involvement Timeline**





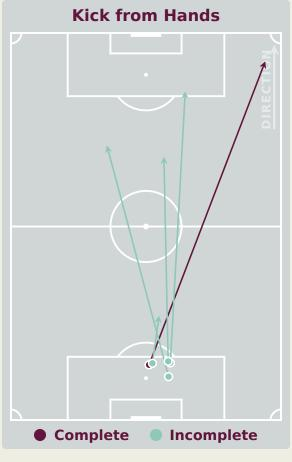
#### **Goalkeeping Distribution**

# **Kick from Feet**

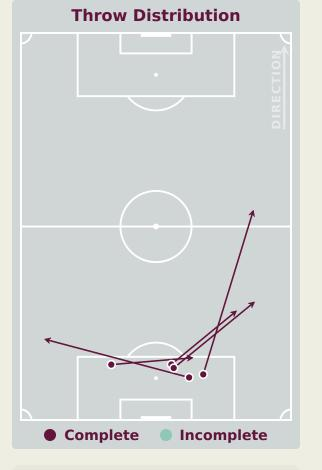


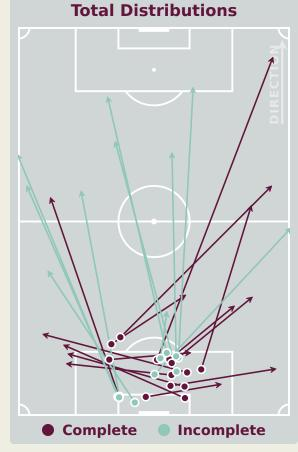
Incomplete

Complete









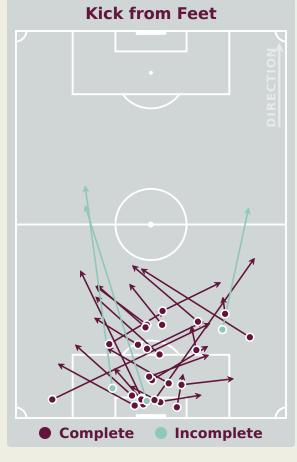
**Uzbekistan** 



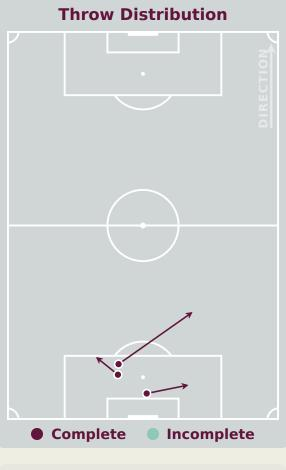


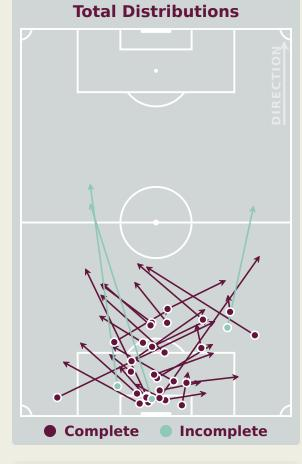
#### **Goalkeeping Distribution**
















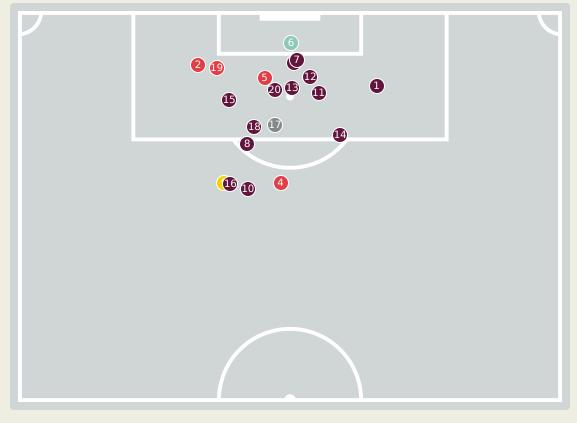




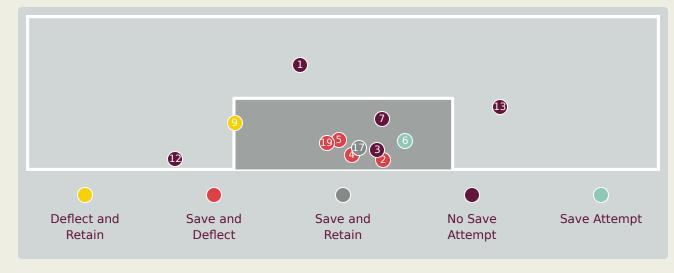
#### **Goal Prevention**

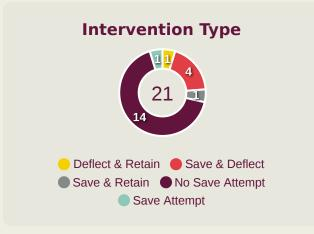


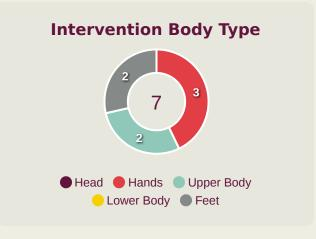








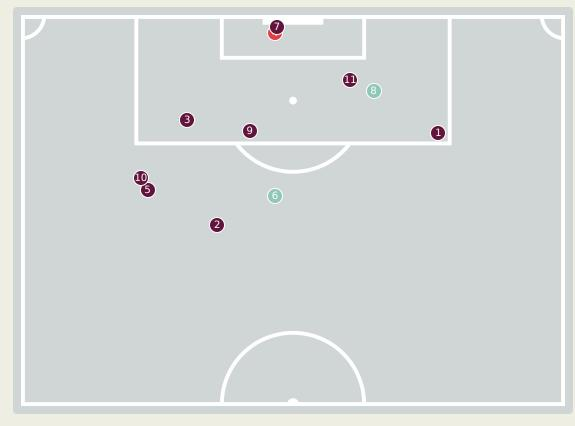




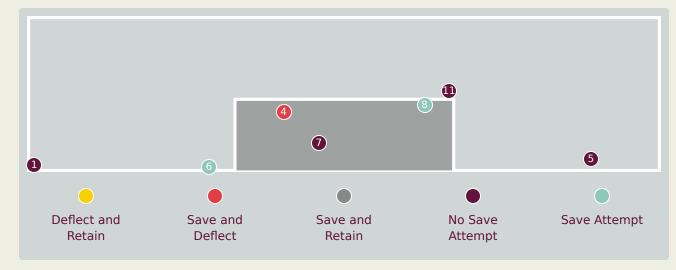
Total Attempts on Goal	Total Goal	Save &	Deflect &	Save &	Save	No Save
Faced	Interventions	Retain	Retain	Deflect	Attempt	Attempt
21	5	1	0	4	1	14

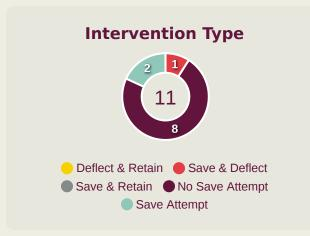
#### **Goal Prevention**

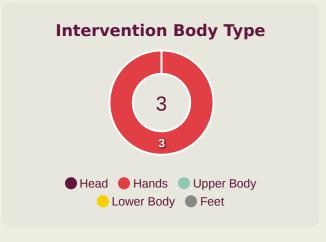













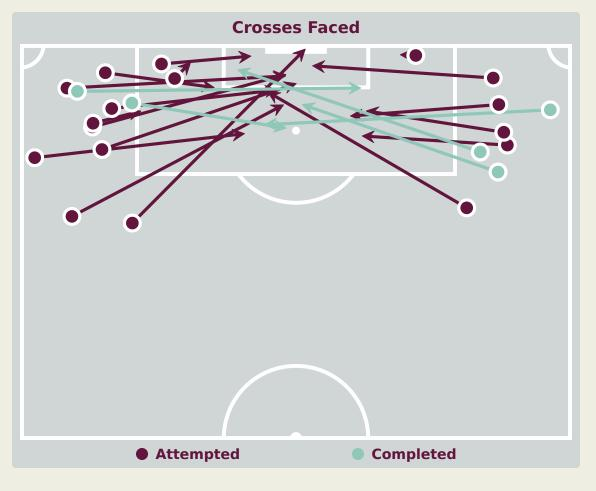
Total Attempts on Goal	Total Goal	Save &	Deflect &	Save &	Save	No Save
Faced	Interventions	Retain	Retain	Deflect	Attempt	Attempt
11	1	0	0	1	2	8

#### **Aerial Control**










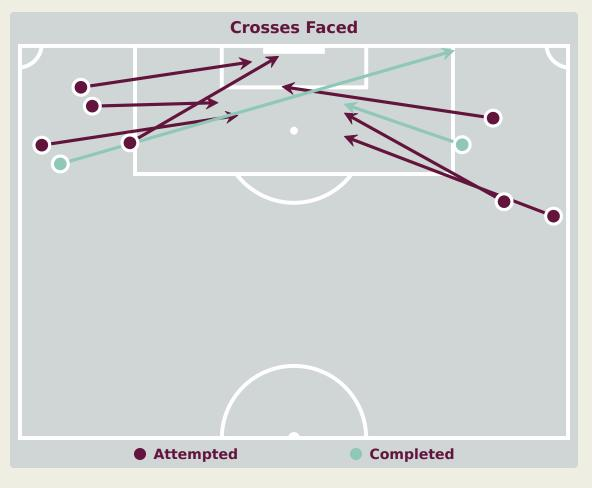
#### **Delivery Types Faced**

Total	In Swing	Out Swing	Driven	Lofted	Cutback	Push
28	4	6		10	1	7

#### **Aerial Control**







#### **Delivery Types Faced**

Total	In Swing	Out Swing	out Swing Driven		Cutback	Push
11	2	3		4		2









### **Set Plays - Corners**















Corners - Fi	rst Contact	
Uzbekistan	• Spai	n

Delivery Type	From Left Side	From Right Side	Total
Direct to Area	2		2
Short			
Edge of Penalty Area			

Delivery Style	Total
Inswing	2
Outswing	
Driven	

Free Kicks	
Туре	Total
Direct	3
Direct (on target)	
Direct (off target)	
Indirect	

#### **First Contacts on Uzbekistan Crosses**





Top 5 Player First Contacts							
Player	Total						
KARIMOV Behruzjon	Uzbekistan	1					
ABDULLAEV Dilshod	Uzbekistan	1					

### **Set Plays - Corners**





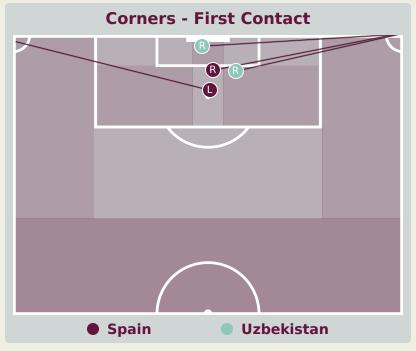












Delivery Type	From Left Side	From Right Side	Total		
Direct to Area	1	3	4		
Short					
Edge of Penalty Area					

Delivery Style	Total
Inswing	1
Outswing	1
Driven	

Free Kicks					
Туре	Total				
Direct	8				
Direct (on target)					
Direct (off target)					
Indirect	6				

#### **First Contacts on Spain Crosses**





Top 5 Player First Contacts									
Player	Team	Total							
MARTIN Jon	Spain	2							
SOBIROV Muhammadyusuf	Uzbekistan	1							
ABDULLAEV Dilshod	Uzbekistan	1							

# INDIVIDUAL DATA IN POSSESSION





#### **In Possession - Distributions**





#	Player	Passes Attempted	Passes Completed	Pass Completion %	Switches of Play	Crosses Attempted	Crosses Completed	Line Breaks Attempted	Line Breaks Completed	Line Break Completion %	Ball Progressions	Take Ons	Step Ins	Attempts at Goal	Goals
21	SOBIROV Muhammadyusuf	24	14	58%	0	0	0	11	4	36%	0	0	0	0	0
4	KARIMOV Behruzjon	16	11	69%		2		3	1	33%	1		1		
5	TULKUNBEKOV Azizbek	46	43	93%				11	10	90%	2	1	1	1	
7	MIRZAEV Lazizbek	26	22	85%		3	2	5	5	100%	1		1		
8	SHUKURULLAEV Bekhruz	26	22	85%		2		7	6	85%				1	1
9	SAIDOV Amirbek	8	6	75%		1		1						2	1
13	DJUMATOV Bekhruz	57	56	98%				6	5	83%					
16	REIMOV Mukhammedali	33	27	82%				7	4	57%				2	
17	KARIMOV Ollabergan	37	29	78%		2	1	12	7	58%					
19	ABDULBORIEV Sherzodbek	54	50	93%		1	1	24	22	91%				3	
20	ABDULLAEV Dilshod	55	53	96%				6	5	83%	1		1	1	
3	URINBOEV Yakhyo	3	2	67%				2	1	50%					
14	SHODIBOEV Shodiyor										1	1			
18	HIKMATULLAEV Jasur	4	4	100%				1	1	100%				1	

## **In Possession - Offers & Receptions**





			Offer movement types									
#	Player	Total Offers	In Front	In Between	Out to In	In to Out	In Behind	No Movement	Offers Received			
21	SOBIROV Muhammadyusuf	4						4	2			
4	KARIMOV Behruzjon	29	9	1	1		3	15	13			
5	TULKUNBEKOV Azizbek	22	15	1		2	1	3	8			
7	MIRZAEV Lazizbek	43	7	13	1	5	7	10	12			
8	SHUKURULLAEV Bekhruz	17	3			1	3	10	7			
9	SAIDOV Amirbek	13		2	1		10		3			
13	DJUMATOV Bekhruz											
16	REIMOV Mukhammedali	22	12	8		1		1	10			
17	KARIMOV Ollabergan	50	19	15	2	8	3	3	25			
19	ABDULBORIEV Sherzodbek	12	1	3			3	5	7			
20	ABDULLAEV Dilshod	17						17	8			
3	URINBOEV Yakhyo											
14	SHODIBOEV Shodiyor	4					4		1			
18	HIKMATULLAEV Jasur	10	2	7	1				3			

#### **In Possession - Distributions**





#	Player	Passes Attempted	Passes Completed	Pass Completion %	Switches of Play	Crosses Attempted	Crosses Completed	Line Breaks Attempted	Line Breaks Completed	Line Break Completion %	Ball Progressions	Take Ons	Step Ins	Attempts at Goal	Goals
1	JIMENEZ Raul	31	28	90%	0	0	0	5	2	40%	0	0	0	0	0
4	MARTIN Jon	149	140	94%				20	15	75%	3		3	2	
7	LOPEZ Pablo	19	17	89%		11	1	5	3	60%	5	1	4		
8	MARTIN Roberto	41	38	93%		2		9	8	88%				5	1
11	HUESTAMENDIA Peio	27	26	96%		4	2	4	4	100%	1	1			
12	OYONO Igor	7	7	100%				1	1	100%	2	1	1	2	1
14	MERINO Izan	79	71	90%		1		14	11	78%	2	1	1	1	
15	CUENCA Andres	142	131	92%				24	18	75%	10		10		
16	BERNAL Marc	56	49	88%				11	9	81%				3	
17	MESA Oscar	84	77	92%		1		18	15	83%	4	1	3	1	
18	JUNYENT Quim	50	49	98%				15	14	93%					
6	PRIM Pau	24	23	96%		1		3	2	66%	1	1			
9	GUIU Marc	2	2	100%										4	
10	HERNANDEZ Juan	15	15	100%		2	1							1	
19	YANEZ Daniel	10	8	80%		5	3	1	1	100%	5	5		1	
20	PAULO IAGO	8	7	88%		1		3	2	66%					

# **In Possession - Offers & Receptions**



		Offer movement types									
# Player	Total Offers	In Front	In Between	Out to In	In to Out	In Behind	No Movement	Offers Received			
1 JIMENEZ Raul	4						4				
4 MARTIN Jon	2	1					1	2			
7 LOPEZ Pablo	11					9	2	1			
8 MARTIN Roberto	36	9	20	2	2	2	1	14			
11 HUESTAMENDIA Peio	41	6	2	2		19	12	14			
12 OYONO Igor	41	4	15		1	20	1	5			
14 MERINO Izan	40	17	2			17	4	9			
15 CUENCA Andres	14						14	13			
16 BERNAL Marc	33	26	6				1	12			
17 MESA Oscar	13	4				8	1	5			
18 JUNYENT Quim	74	36	28		4	2	4	29			
6 PRIM Pau	13	8	3				2	1			
9 GUIU Marc	6	2	1			3		2			
10 HERNANDEZ Juan	22	6	8	1	2	2	3	10			
19 YANEZ Daniel	5					5		1			
20 PAULO IAGO	12	5	2			5		3			

# INDIVIDUAL DATA OUT OF POSSESSION





#### **Out of Possession**





#	Player	Tackles Made / Won	Blocks	Interceptions	Pressing Direct	Pressing Indirect	Duels Won - Aerial	Duels Won - Physical	Possession Contests won	Clearances	Loose Ball Receptions	Pushing On	Pushing On into Pressing	Possession Regains	Possession Interrupted
21	SOBIROV Muhammadyusuf	0 / 0	0	0	0	0	0	0	0	0	2	0	0	11	0
4	KARIMOV Behruzjon	3 / 0	1		5	22				2	3	31	18		3
5	TULKUNBEKOV Azizbek	1/0	2	2	6	9				4	4	19	5	2	1
7	MIRZAEV Lazizbek	4 / 0	2		2	29					7	9	7	1	3
8	SHUKURULLAEV Bekhruz	3 / 0	5	1	5	36	2		2	3	7	39	23	1	7
9	SAIDOV Amirbek	4 / 0	3		12	12	1		1		2	13	8	2	2
13	DJUMATOV Bekhruz	1 / 0	6	2	4	1	1		1	8		21	2	2	10
16	REIMOV Mukhammedali	5 / 0	4	1	10	35	1		2	2	10	43	14	1	4
17	KARIMOV Ollabergan	1/0	5	1	4	48					6	29	12	1	5
19	ABDULBORIEV Sherzodbek	5 / 0	1	1	4	15				2	2	31	13	1	1
20	ABDULLAEV Dilshod	1/0	2	1		1	2		2	7	2	5		2	4
3	URINBOEV Yakhyo	3 / 0			2	8					2	6	5		1
14	SHODIBOEV Shodiyor			1	2	3						1	1		
18	HIKMATULLAEV Jasur	6 / 0			7	18	3		3	2	3	16	9		3

#### **Out of Possession**





#	Player	Tackles Made / Won	Blocks	Interceptions	Pressing Direct	Pressing Indirect	Duels Won - Aerial	Duels Won - Physical	Possession Contests won	Clearances	Loose Ball Receptions	Pushing On	Pushing On into Pressing	Possession Regains	Possession Interrupted
1	JIMENEZ Raul	0 / 0	0	0	0	0	0	0	0	0	7	0	0	3	0
4	MARTIN Jon	2 / 0	3		3		2		2	2	6	6		1	4
7	LOPEZ Pablo	2/0	3		4	15				1	3	5	2		1
8	MARTIN Roberto	4 / 0	3	1	1	8	1		2	1	4	2	2	3	3
11	HUESTAMENDIA Peio	1/0			5	24				1	5	20	15		1
12	OYONO Igor	1/0			1	15	1		1		1	15	9		
14	MERINO Izan	3 / 0	1	1	5	6			1		3	23	5	1	1
15	CUENCA Andres	1/0	2	3	3	2	1		1	4	7	3	2	2	3
16	BERNAL Marc	1/0	2	1		6					9	11	5	1	1
17	MESA Oscar	5 / 0			6	4				1	5	19	3		2
18	JUNYENT Quim	1/0	1	1	2	19			2		4	16	11	2	1
6	PRIM Pau					1			2		4	4		1	
9	GUIU Marc					1					2	3	1		
10	HERNANDEZ Juan					2	1		1		3	2	1		
19	YANEZ Daniel		2	1	1	3	1		1		2	1		1	1
20	PAULO IAGO					3					1	1			

# INDIVIDUAL DATA PHYSICAL





# **Physical Data**





#	Player	Total Distance (m)	Zone 1: 0-7 km/h (m)	Zone 2: 7-15 km/h (m)	Zone 3: 15-20 km/h (m)	Zone 4: 20-25 km/h (m)	Zone 5: 25+ km/h (m)	High Speed Runs (Zone 4)	Sprints (Zone 5)	Top Speed (km/h)
21	SOBIROV Muhammadyusuf	3417.8	2735.2	485.3	130.6	66.6		20.0	6.0	24.6
4	KARIMOV Behruzjon	7101.9	2200.2	3215.0	1151.9	412.6	122.2	91.0	35.0	31.1
5	TULKUNBEKOV Azizbek	10771.8	4328.1	5000.2	903.7	425.5	114.2	98.0	30.0	31.1
7	MIRZAEV Lazizbek	12345.3	3730.7	6073.9	1670.3	700.0	171.6	160.0	48.0	31.5
8	SHUKURULLAEV Bekhruz	11011.4	4375.9	4251.5	1624.2	655.2	105.7	135.0	53.0	28.2
9	SAIDOV Amirbek	10075.3	3695.6	4238.7	1175.8	716.4	247.9	113.0	59.0	30.0
13	DJUMATOV Bekhruz	10671.5	3920.7	5359.2	1115.2	214.5	60.8	101.0	19.0	29.9
16	REIMOV Mukhammedali	12321.2	3226.9	6939.3	1739.8	364.7	49.3	138.0	29.0	28.1
17	KARIMOV Ollabergan	11293.7	2715.0	5681.8	2205.7	622.3	68.9	171.0	41.0	29.4
19	ABDULBORIEV Sherzodbek	11155.1	4194.3	5129.1	1383.2	382.6	64.7	119.0	31.0	27.6
20	ABDULLAEV Dilshod	10459.6	4193.2	5096.9	860.8	265.7	43.9	87.0	20.0	32.7
3	URINBOEV Yakhyo	1959.3	400.9	973.4	353.3	167.7	64.3	26.0	12.0	30.0
14	SHODIBOEV Shodiyor	1878.4	498.9	843.2	277.3	191.4	67.8	23.0	14.0	30.0
18	HIKMATULLAEV Jasur	5113.2	1543.7	2567.4	728.1	228.6	45.0	63.0	17.0	27.5

# **Physical Data**





#	Player	Total Distance (m)	Zone 1: 0-7 km/h (m)	Zone 2: 7-15 km/h (m)	Zone 3: 15-20 km/h (m)	Zone 4: 20-25 km/h (m)	Zone 5: 25+ km/h (m)	High Speed Runs (Zone 4)	Sprints (Zone 5)	Top Speed (km/h)
1	JIMENEZ Raul	4575.8	3407.1	963.2	153.3	52.2		17.0	3.0	25.0
4	MARTIN Jon	9876.3	4135.2	4216.2	1093.3	367.4	65.2	104.0	28.0	30.0
7	LOPEZ Pablo	7556.6	2315.4	3801.0	955.2	422.4	62.7	74.0	35.0	31.1
8	MARTIN Roberto	11763.9	3817.4	5738.4	1591.7	550.6	64.7	129.0	34.0	30.0
11	HUESTAMENDIA Peio	8761.2	3076.9	3528.2	1456.1	626.4	73.6	124.0	45.0	28.1
12	OYONO Igor	8025.6	3130.0	3588.3	887.6	357.9	61.8	77.0	28.0	34.8
14	MERINO Izan	10341.2	3733.2	4751.8	1251.3	499.5	106.5	110.0	36.0	29.0
15	CUENCA Andres	8999.6	4201.0	3327.1	930.6	396.0	144.0	87.0	36.0	30.5
16	BERNAL Marc	7416.6	2388.1	3753.5	881.1	289.2	105.3	76.0	20.0	28.8
17	MESA Oscar	10249.8	3922.6	4324.4	1230.0	581.2	190.6	110.0	38.0	31.0
18	JUNYENT Quim	7810.0	2327.4	3896.4	1255.9	271.0	58.6	100.0	25.0	29.2
6	PRIM Pau	3953.8	1308.7	1999.0	399.3	207.6	38.7	41.0	13.0	28.2
9	GUIU Marc	1680.8	831.5	662.6	83.9	49.1	53.6	12.0	6.0	31.9
10	HERNANDEZ Juan	3952.7	1215.1	1978.3	420.6	329.3	9.1	48.0	21.0	26.8
19	YANEZ Daniel	3815.1	1548.9	1504.7	459.7	269.7	32.0	36.0	20.0	30.2
20	PAULO IAGO	2822.0	788.5	1471.4	462.5	84.4	15.5	34.0	6.0	26.2



