



Group C - Match 5 11 November 2023 19:00 Kick Off Jakarta International Stadium

**POST MATCH SUMMARY REPORT** 

#### **Match Summary - Teams**



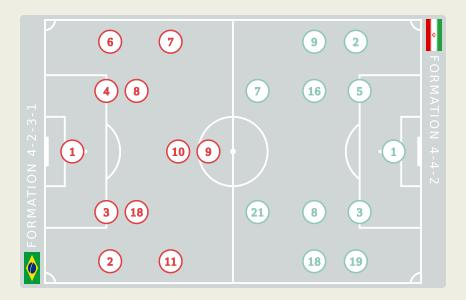
#### STARTING

- 2 1 GK PHILLIPE GABRIEL
- 2 DF PEDRO LIMA + 77'
- 3 DF VITOR REIS (C)
- 4 DF DA MATA
- 6 DF SOUZA 61'
- 7 FW RAYAN @ 28'
- 8 MF LUCAS CAMILO + 77'
- 9 FW KAUA ELIAS + 71'
- 10 MF DUDU
- 11 FW LORRAN 61'
- 18 MF SIDNEY

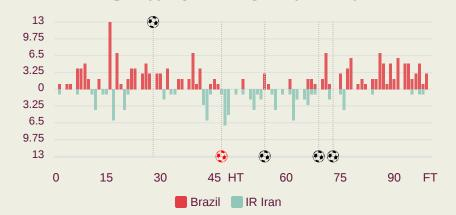
#### SUBSTITUTES

- 12 GK MATHEUS CORREA
- 21 GK PEDRO COBRA
- 5 MF GUILHERME BATISTA
- 13 DF VITOR GABRIEL 77'
- 14 DF JOAO VICTOR
- 15 MF MATHEUS FERREIRA
- 2 16 DF JOAO HENRIQUE 🛧 61'
- 2 17 FW RIQUELME FILLIPI 177'
- (2) 19 FW LUIGHI **1 61**
- 20 FW ESTEVAO 71'





#### **Distribution in the Final Third**



**IR** Iran



#### STARTING

- SHAKOURI Arsha GK 1
- ANDARZ Nima DF 2
- NAFARI Hesam DF 3
- (C) DARVISH AALI Erfan DF 5
- 3 73' GHOLIZADEH Esmaeil FW 7
- RAZAGHINIA Amirmohammad MF 8
  - 54' BARAJEH Yaghoob DF 9
- **↓ 90+3'** ZAMANI Abolfazl MF 16
  - **₹75'** SADEGHI Mahan MF 18
- 46' ZOLEIKHAEI Abolfazl DF 19
  - **↓ 46'** MOREDI Abolfazi FW 21 ⊗

#### SUBSTITUTES

- SHARIFI Mohammadhossein GK 12
  - ABASI Armin GK 20
- ↑ 46' HOMAEIFARD Alireza DF 4
  - HOBOBATI Samir MF 6
- → 75'
   ⊕ 69'
   ↑ 46'
   TAHERI Kasra
   FW
   10
   ②
  - SHARIFI Alireza MF 11
  - ↑ 90+3' HASSANI Ali DF 13 ②
    - SAADAVI Zargham MF 14
  - ↑ 75' ASKARI Mohammad MF 15 🗵
  - ↑ 75' GHANDIPOUR Reza FW 17

# **Match Summary - Key Statistics**









#### **Possession**

2       Goals       3         28 (10)       Attempts at Goal (On Target)       13 (3)         470 (395)       Total Passes (Complete)       241 (164)         84 %       Pass Completion %       68 %         93       Completed Line Breaks       56         7       Defensive Line Breaks       8         148       Receptions in the Final Third       72         30       Crosses       23         23       Ball Progressions       17         124 (43)       Defensive Pressures Applied (Direct Pressures)       190 (46)         42       Forced Turnovers       48         87       Second Balls       71         115.4 km       Total Distance Covered       113.7 km         6.3 km       Zone 4 - Low Speed Sprinting: 20-25 km/h       5.6 km	Total	53.1%	18.6%	28.3%	Total
470 (395)       Total Passes (Complete)       241 (164)         84 %       Pass Completion %       68 %         93       Completed Line Breaks       56         7       Defensive Line Breaks       8         148       Receptions in the Final Third       72         30       Crosses       23         23       Ball Progressions       17         124 (43)       Defensive Pressures Applied (Direct Pressures)       190 (46)         42       Forced Turnovers       48         87       Second Balls       71         115.4 km       Total Distance Covered       113.7 km	2	Goa	ls		3
84 %       Pass Completion %       68 %         93       Completed Line Breaks       56         7       Defensive Line Breaks       8         148       Receptions in the Final Third       72         30       Crosses       23         23       Ball Progressions       17         124 (43)       Defensive Pressures Applied (Direct Pressures)       190 (46)         42       Forced Turnovers       48         87       Second Balls       71         115.4 km       Total Distance Covered       113.7 km	28 (10)	Attempts at Go	al (On Target)		13 (3)
93       Completed Line Breaks       56         7       Defensive Line Breaks       8         148       Receptions in the Final Third       72         30       Crosses       23         23       Ball Progressions       17         124 (43)       Defensive Pressures Applied (Direct Pressures)       190 (46)         42       Forced Turnovers       48         87       Second Balls       71         115.4 km       Total Distance Covered       113.7 km	470 (395)	Total Passes	(Complete)		241 (164)
7         Defensive Line Breaks         8           148         Receptions in the Final Third         72           30         Crosses         23           23         Ball Progressions         17           124 (43)         Defensive Pressures Applied (Direct Pressures)         190 (46)           42         Forced Turnovers         48           87         Second Balls         71           115.4 km         Total Distance Covered         113.7 km	84 %	Pass Comp	letion %		68 %
148       Receptions in the Final Third       72         30       Crosses       23         23       Ball Progressions       17         124 (43)       Defensive Pressures Applied (Direct Pressures)       190 (46)         42       Forced Turnovers       48         87       Second Balls       71         115.4 km       Total Distance Covered       113.7 km	93	Completed L	ine Breaks		56
30       Crosses       23         23       Ball Progressions       17         124 (43)       Defensive Pressures Applied (Direct Pressures)       190 (46)         42       Forced Turnovers       48         87       Second Balls       71         115.4 km       Total Distance Covered       113.7 km	7	Defensive Li	ne Breaks		8
23Ball Progressions17124 (43)Defensive Pressures Applied (Direct Pressures)190 (46)42Forced Turnovers4887Second Balls71115.4 kmTotal Distance Covered113.7 km	148	Receptions in t	ne Final Third		72
124 (43) Defensive Pressures Applied (Direct Pressures) 190 (46)  42 Forced Turnovers 48  87 Second Balls 71  115.4 km Total Distance Covered 113.7 km	30	Cross	ses		23
Forced Turnovers  Second Balls  Total Distance Covered  Forced Turnovers  48  71  115.4 km	23	Ball Progr	essions		17
Second Balls 71 115.4 km Total Distance Covered 113.7 km	124 (43)	Defensive Pressures App	lied (Direct Pressures)		190 (46)
115.4 km Total Distance Covered 113.7 km	42	Forced Tu	rnovers		48
	87	Second	Balls		71
Zone 4 – Low Speed Sprinting: 20-25 km/h  5.6 km	115.4 km	Total Distanc	e Covered		113.7 km
	6.3 km	Zone 4 – Low Speed S	orinting: 20-25 km/h		5.6 km

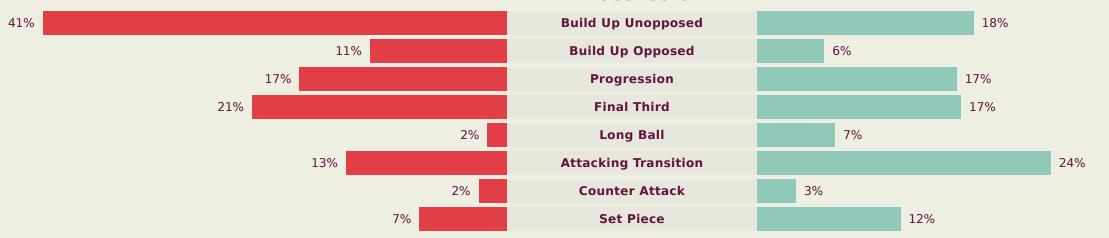


#### **Phases of Play**

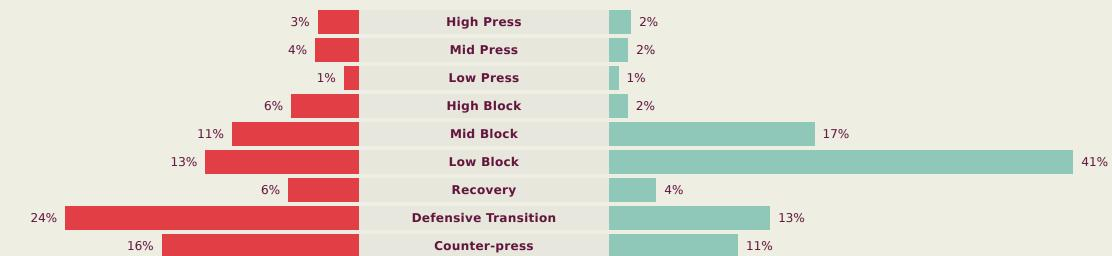




#### **IN POSSESSION**



#### **OUT OF POSSESSION**





# IN POSSESSION

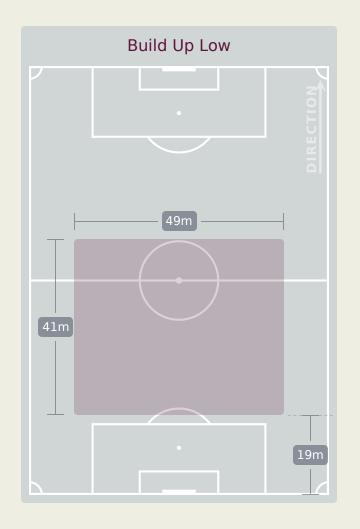


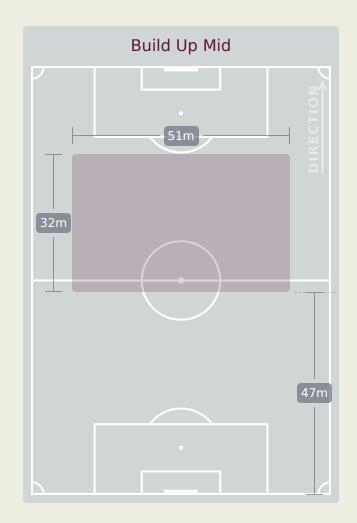


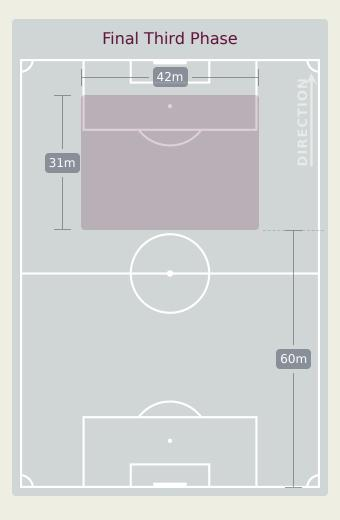


# **In Possession Line Height & Team Length**



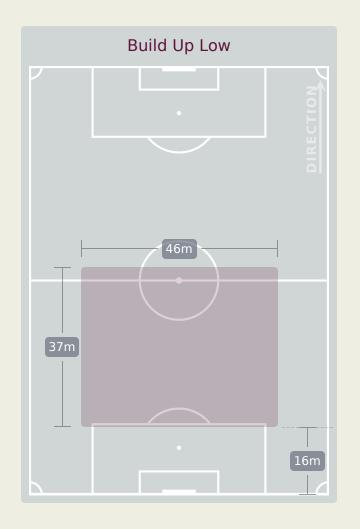


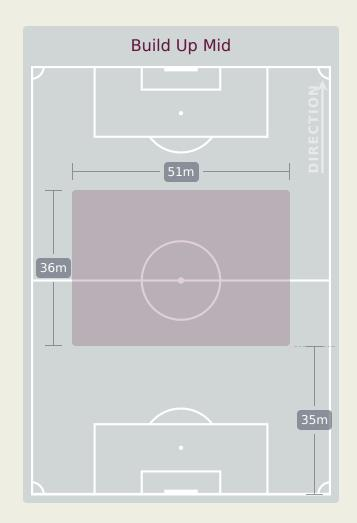


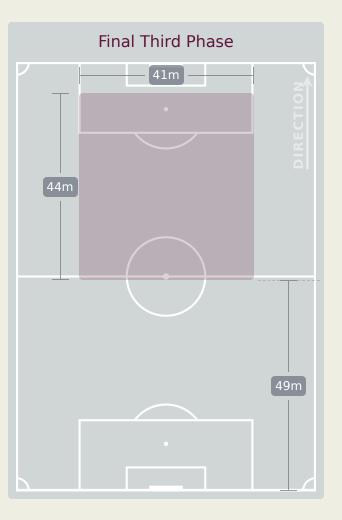


# **In Possession Line Height & Team Length**











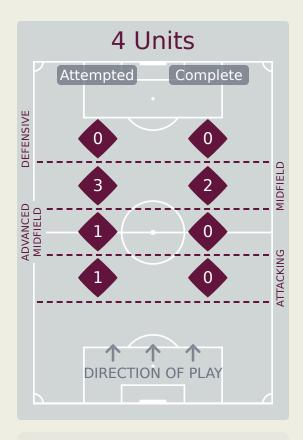
Attempted Line Breaks

136

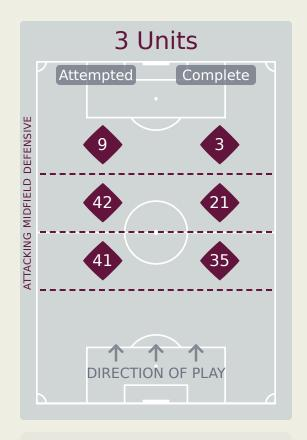




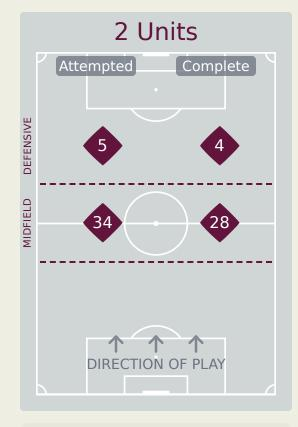




Attempted Line Breaks	5
Inside Shape	4
Outside Shape	1



Attempted Line Breaks	92
Inside Shape	52
Outside Shape	40



Attempted Line Breaks	39
Inside Shape	18
Outside Shape	21

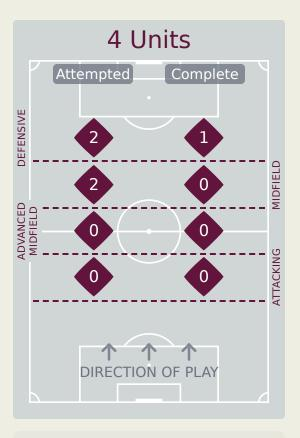


Attempted Line Breaks 107

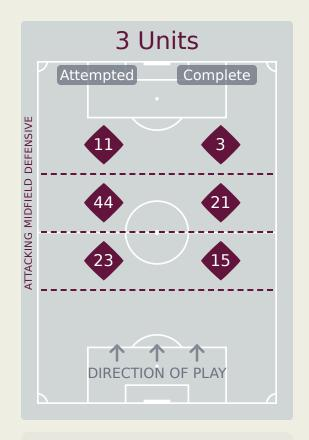




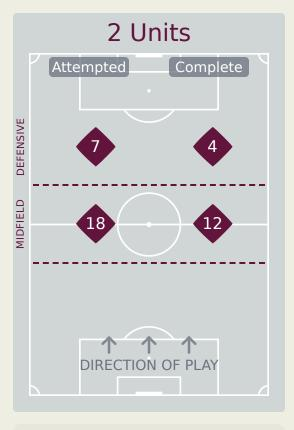




Attempted Line Breaks	4
Inside Shape	3
Outside Shape	1



Attempted Line Breaks	78
Inside Shape	50
Outside Shape	28



Attempted Line Breaks	25
Inside Shape	14
Outside Shape	11





						4 Units						2 L	nits		Direction		Distribution Type		
#	Player	Line Breaks Attempted	Line Breaks Completed	Line Break Completion %	Attacking Line	Attacking Midfield Line	Midfield Line	Defensive Line	Attacking Line	Midfield Line	Defensive Line	Midfield Line	Defensive Line	Through	Around	Over	Pass	Cross	Ball Progression
1	PHILLIPE GABRIEL	8	5	62%					5	3					1	7	8		
2	PEDRO LIMA	7	4	57%			1		3	2	1			1	3	3	6	1	
3	VITOR REIS	17	13	76%					9	4	1	3		3	10	4	17		
4	DA MATA	17	12	70%			1		10	4		2		2	9	6	17		
6	SOUZA	16	11	68%	1				6	5		4			10	6	12	2	2
7	RAYAN	4	3	75%							2	2		1	1	2	1	2	1
8	LUCAS CAMILO	8	5	62%		1	1		1	3	1	1		3	1	4	8		
9	KAUA ELIAS	1									1				1				1
10	DUDU	9	7	77%						4	1	2	2	4	1	4	7	2	
11	LORRAN	7	5	71%					1	3		3		1	3	3	6	1	
18	SIDNEY	18	14	77%					3	6		9		4	9	5	17	1	
13	VITOR GABRIEL	4	1	25%					1	2		1		1		3	3	1	
16	JOAO HENRIQUE	8	6	75%						2	1	4	1		4	4	7	1	
17	RIQUELME FILLIPI	4	4	100%					2			1	1	1	1	2	3		1
19	LUIGHI	1	1	100%						1					1		1		
20	ESTEVAO	7	2	28%						3	1	2	1	2	2	3	4	2	1





					4 Units			3 Units			2 Units		Direction			Distribution Type			
#	Player	Line Breaks Attempted	Line Breaks Completed	Line Break Completion %	Attacking Line	Attacking Midfield Line	Midfield Line	Defensive Line	Attacking Line	Midfield Line	Defensive Line	Midfield Line	Defensive Line	Through	Around	Over	Pass	Cross	Ball Progression
1	SHAKOURI Arsha	20	10	50%			1	1	6	8	2	2		2		18	20		
2	ANDARZ Nima	17	12	70%					3	5	1	7	1	3	6	8	12	2	3
3	NAFARI Hesam	6	3	50%					2	4					2	4	6		
5	DARVISH AALI Erfan	11	6	54%					4	6		1			2	9	11		
7	GHOLIZADEH Esmaeil	5	1	20%						2	1	1	1	2	1	2	3	1	1
8	RAZAGHINIA Amirmohammad	5	4	80%					3			1	1	3	1	1	5		
9	BARAJEH Yaghoob	14	7	50%			1		1	8	2	1	1	4	3	7	12	2	
16	ZAMANI Abolfazi	8	4	50%					1	4	1	1	1	1	2	5	7		1
18	SADEGHI Mahan	3	1	33%				1	1		1				1	2	3		
19	ZOLEIKHAEI Abolfazi	8	3	37%						2	3	2	1			8	8		
21	MOREDI Abolfazi	1	1	100%									1	1					1
4	HOMAEIFARD Alireza	9	4	44%					2	5		2		2	1	6	7	2	
10	TAHERI Kasra																		
13	HASSANI Ali																		
15	ASKARI Mohammad																		
17	GHANDIPOUR Reza																		

# **Passing Networks**



#	Passes From $\downarrow$ to $\rightarrow$	PHILLIPE GABRIEL	PEDRO LIMA	VITOR REIS	DA MATA	SOUZA	RAYAN	LUCAS CAMILO	KAUA ELIAS	DUDU	LORRAN	SIDNEY	VITOR GABRIEL	JOAO HENRIQUE	RIQUELME FILLIPI	LUIGHI	ESTEVAO
1	PHILLIPE GABRIEL		4	0	6	1		1					1	1			
2	PEDRO LIMA	1		12	3		1				5	4					2
3	VITOR REIS	1	6		15	10	3	7		1	2	3	4	10			2
4	DA MATA	1	2	11		18		6		1	1	4		4			
6	SOUZA			5	8		6	11		3		2					
7	RAYAN		1	1		4		3	1		1						
8	LUCAS CAMILO		9	5	7	6	2		1	3	3	9				1	
9	KAUA ELIAS							1		2	1	1					
10	DUDU			1			3	5	2		1	5		4	3	1	1
11	LORRAN			1		1	2	3				1					
18	SIDNEY		10	6	4		2	3	1	3	5		2	1		1	5
13	VITOR GABRIEL			3								3		0			2
16	JOAO HENRIQUE			5	1		2	1		8		1			0		1
17	RIQUELME FILLIPI									1			1	1		2	2
19	LUIGHI			2			1			1					0		0
20	ESTEVAO			1	1					2			3	2		1	

Тор	5 Player to Player Pas	ssers
Player	Passed To	% of Total Team Passes
DA MATA	SOUZA	4.8%
VITOR REIS	DA MATA	4%
PEDRO LIMA	VITOR REIS	3.2%
DA MATA	VITOR REIS	2.9%
SOUZA	LUCAS CAMILO	2.9%

# **Passing Networks**

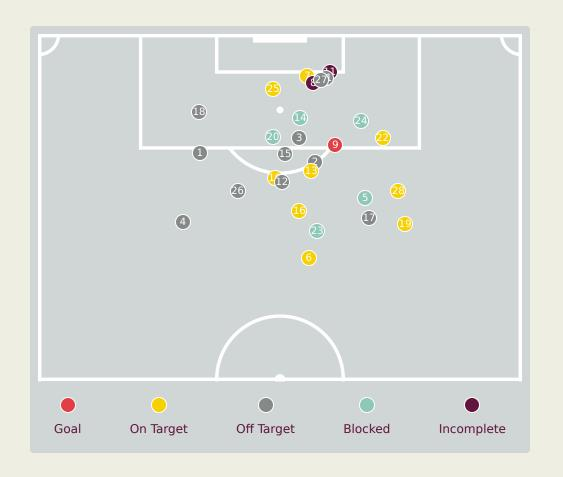


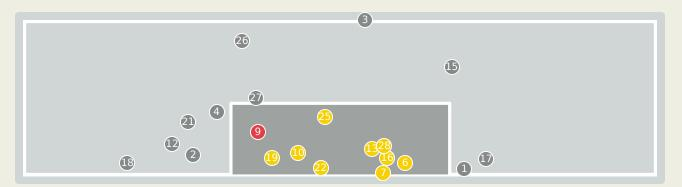


#	Passes From 🔱 to →	SHAKOURI Arsha	ANDARZ Nima	NAFARI Hesam	DARVISH AALI Erfan	GHOLIZADEH Esmaeil	RAZAGHINIA Amirmohammad	BARAJEH Yaghoob	ZAMANI Abolfazi	SADEGHI Mahan	ZOLEIKHAEI Abolfazi	MOREDI Abolfazi	HOMAEIFARD Alireza	TAHERI Kasra	HASSANI Ali	ASKARI Mohammad	GHANDIPOUR Reza
1	SHAKOURI Arsha		0	2	1	1	3	1		1		1		1			
2	ANDARZ Nima	0		0		1	2	7	2		1						
3	NAFARI Hesam	2	0		3	1				1	4		2				
5	DARVISH AALI Erfan			2		0	2	3		1							
7	GHOLIZADEH Esmaeil						0			3							
8	RAZAGHINIA Amirmohammad		1	2	3	0		2	3	3	1	1				1	1
9	BARAJEH Yaghoob		5				3		1			3		2		1	
16	ZAMANI Abolfazi		1				1	3		2	1		4	1			
18	SADEGHI Mahan		1				1		3		5		4				
19	ZOLEIKHAEI Abolfazi	1	1	1			1			2		2					
21	MOREDI Abolfazi				2	1		2		2	0		0				
4	HOMAEIFARD Alireza			4			1		3	1				0	0		
10	TAHERI Kasra		1		1	1		1					0		0		
13	HASSANI Ali															0	0
15	ASKARI Mohammad						1						2		0		0
17	GHANDIPOUR Reza		1														

Top 5 Player to Player Passers					
Player	Passed To	% of Total Team Passes			
ANDARZ Nima	BARAJEH Yaghoob	5%			
BARAJEH Yaghoob	ANDARZ Nima	3.6%			
SADEGHI Mahan	ZOLEIKHAEI Abolfazi	3.6%			
NAFARI Hesam	ZOLEIKHAEI Abolfazi	2.9%			
ZAMANI Abolfazi	HOMAEIFARD Alireza	2.9%			







Key	Outcome	Shots
•	Goals	1
•	On Target	9
•	Off Target	11
	Blocked	5
•	Incomplete	2

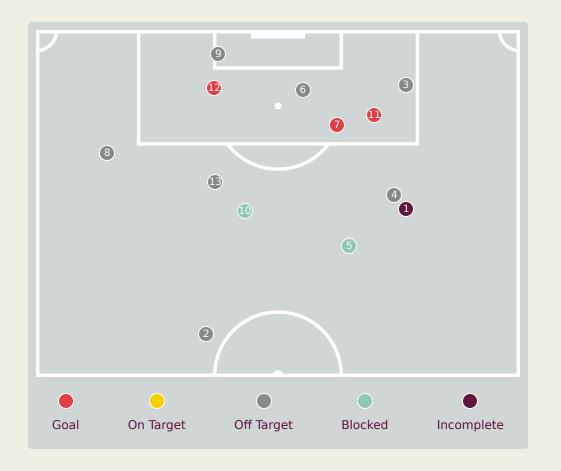



Time	Player	Outcome	Body Part	Delivery Type
4	7 RAYAN	Off Target	Left Foot	Ball Progression
9	18 SIDNEY	Off Target	Right Foot	Loose Ball
10	11 LORRAN	Off Target	Left Foot	Pass
14	8 LUCAS CAMILO	Off Target	Right Foot	Pass
18	2 PEDRO LIMA	Incomplete - Blocked	Right Foot	Pass
24	4 DA MATA	On Target - Saved	Right Foot	Pass
25	7 RAYAN	On Target - Saved	Head	Pass
26	9 KAUA ELIAS	Incomplete - Player On Ball Error	Head	Cross
27	7 RAYAN	On Target - Goal	Left Foot	Corner
32	11 LORRAN	On Target - Saved	Left Foot	Loose Ball
35	9 KAUA ELIAS	Incomplete - Player On Ball Error	Head	Cross
36	18 SIDNEY	Off Target	Right Foot	Loose Ball
38	11 LORRAN	Deflected On Target - Saved	Left Foot	Pass
41	9 KAUA ELIAS	Incomplete - Blocked	Right Foot	Cross
45	11 LORRAN	Off Target	Left Foot	Pass
48	8 LUCAS CAMILO	On Target - Saved	Right Foot	Pass
54	2 PEDRO LIMA	Deflected Off Target - Defensive Event	Left Foot	Pass



Time	Player	Outcome	Body Part	Delivery Type
55	4 DA MATA	Off Target	Head	Corner
68	7 RAYAN	On Target - Saved	Left Foot	Pass
78	20 ESTEVAO	Incomplete - Blocked	Left Foot	Pass
80	19 LUIGHI	Off Target	Head	Freekick
81	19 LUIGHI	On Target - Saved	Right Foot	Pass
83	16 JOAO HENRIQUE	Incomplete - Blocked	Left Foot	Freekick
88	20 ESTEVAO	Incomplete - Blocked	Right Foot	Other
90	19 LUIGHI	On Target - Saved	Head	Cross
91	18 SIDNEY	Off Target	Right Foot	Pass
95	7 RAYAN	Off Target	Head	Cross
98	20 ESTEVAO	On Target - Saved	Left Foot	Pass







Key	Outcome	Shots
•	Goals	3
•	On Target	0
•	Off Target	7
•	Blocked	2
•	Incomplete	1

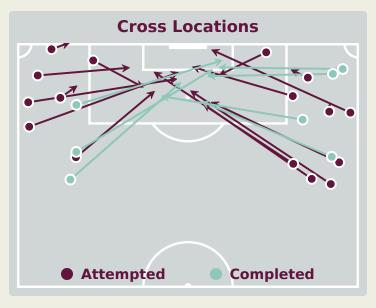


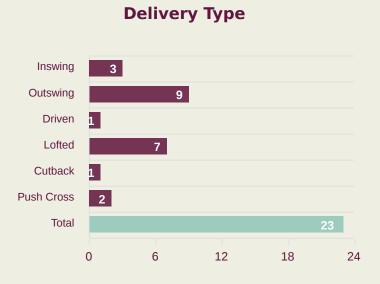


Time	Player	Outcome	Body Part	Delivery Type
2	9 BARAJEH Yaghoob	Incomplete - Player On Ball Error	Right Foot	Loose Ball
17	3 NAFARI Hesam	Off Target - Saved	Right Foot	Loose Ball
37	21 MOREDI Abolfazi	Off Target	Right Foot	Ball Progression
47	2 ANDARZ Nima	Deflected Off Target - Defensive Event	Right Foot	Pass
48	9 BARAJEH Yaghoob	Incomplete - Blocked	Right Foot	Loose Ball
49	8 RAZAGHINIA Amirmohammad	Off Target - Player On Ball Error	Right Foot	Cross
53	9 BARAJEH Yaghoob	Deflected On Target - Goal	Left Foot	Loose Ball
55	7 GHOLIZADEH Esmaeil	Off Target	Right Foot	Other
57	18 SADEGHI Mahan	Off Target - Player On Ball Error	Head	Cross
62	8 RAZAGHINIA Amirmohammad	Incomplete - Blocked	Right Foot	Loose Ball
68	10 TAHERI Kasra	On Target - Goal	Right Foot	Other
72	7 GHOLIZADEH Esmaeil	On Target - Goal	Left Foot	Pass
76	8 RAZAGHINIA Amirmohammad	Off Target	Right Foot	Pass

# **Crosses (Open Play)**







Cross Zones						
	1	•	1			
9				12		
	(					

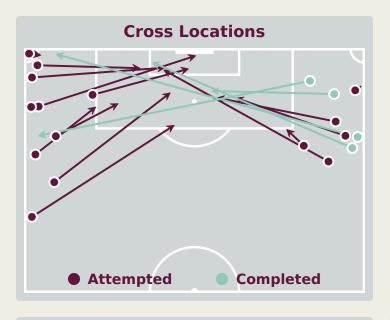


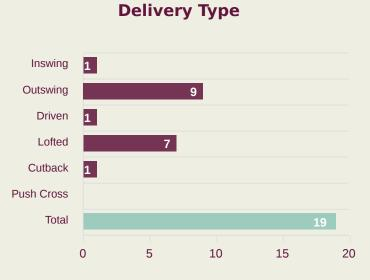
#	Player	Inswing	Outswing	Driven	Lofted	Cutback	Push Cross	Total Attempted
1	PHILLIPE GABRIEL	0	0	0	0	0	0	0
2	PEDRO LIMA		2		1			3
3	VITOR REIS							
4	DA MATA							
6	SOUZA				3			3
7	RAYAN	1	2			1	1	5
8	LUCAS CAMILO							
9	KAUA ELIAS						1	1
10	DUDU		1		1			2
11	LORRAN	1						1
18	SIDNEY		1					1
13	VITOR GABRIEL		3		1			4
16	JOAO HENRIQUE				1			1
17	RIQUELME FILLIPI							
19	LUIGHI			1				1
20	ESTEVAO	1						1

# **Crosses (Open Play)**









Cross Zones					
	0		0		
10				9	



#	Player	Inswing	Outswing	Driven	Lofted	Cutback	Push Cross	Total Attempted
1	SHAKOURI Arsha	0	0	0	0	0	0	0
2	ANDARZ Nima	1	4					5
3	NAFARI Hesam							
5	DARVISH AALI Erfan							
7	GHOLIZADEH Esmaeil					1		1
8	RAZAGHINIA Amirmohammad							
9	BARAJEH Yaghoob		1		2			3
16	ZAMANI Abolfazl				1			1
18	SADEGHI Mahan		2		1			3
19	ZOLEIKHAEI Abolfazi		1		1			2
21	MOREDI Abolfazi		1					1
4	HOMAEIFARD Alireza			1	2			3
10	TAHERI Kasra							
13	HASSANI Ali							
15	ASKARI Mohammad							
17	GHANDIPOUR Reza							

#### **Offering to Receive**















#	Player	Offers Made	Offers Received	% Made & Received
1	PHILLIPE GABRIEL	0	0	0%
2	PEDRO LIMA	10	4	40%
3	VITOR REIS	23	9	39.1%
4	DA MATA	3	1	33.3%
6	SOUZA	9	2	22.2%
7	RAYAN	13	3	23.1%
8	LUCAS CAMILO	8	5	62.5%
9	KAUA ELIAS	17	0	0%
10	DUDU	69	10	14.5%
11	LORRAN	26	6	23.1%
18	SIDNEY	33	11	33.3%
13	VITOR GABRIEL	5	2	40%
16	JOAO HENRIQUE	10	6	60%
17	RIQUELME FILLIPI	4	1	25%
19	LUIGHI	25	4	16%
20	ESTEVAO	11	4	36.4%



93

**Offers Made in Middle Third** 

#### **Offering to Receive**



Offers

Offers











**57** 

**Offers Made in Middle Third** 





	2	ANDARZ Nima	15	7
	3	NAFARI Hesam	2	1
	5	DARVISH AALI Erfan	1	1
	7	GHOLIZADEH Esmaeil	9	3
	8	RAZAGHINIA Amirmohammad	16	5
	9	BARAJEH Yaghoob	7	1
	16	ZAMANI Abolfazi	25	5
	18	SADEGHI Mahan	16	10
	19	ZOLEIKHAEI Abolfazi	9	5
	21	MOREDI Abolfazi	13	4
	4	HOMAEIFARD Alireza	5	4
	10	TAHERI Kasra	13	3
	13	HASSANI Ali	0	0
	15	ASKARI Mohammad	8	2
	17	GHANDIPOUR Reza	3	2

# Player

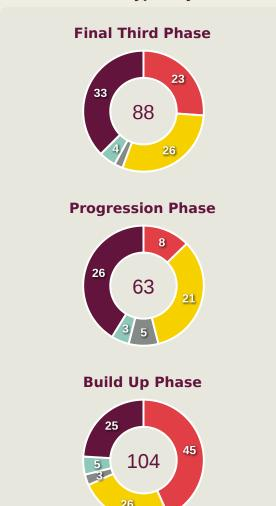


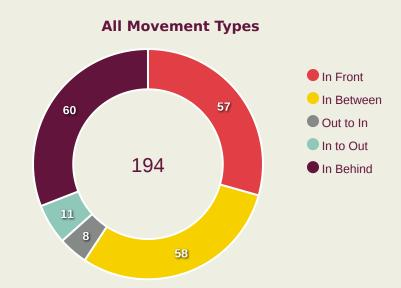
"	riayei	Made	Received	Received
1	SHAKOURI Arsha	3	1	33.3%
2	ANDARZ Nima	15	7	46.7%
3	NAFARI Hesam	2	1	50%
5	DARVISH AALI Erfan	1	1	100%
7	GHOLIZADEH Esmaeil	9	3	33.3%
8	RAZAGHINIA Amirmohammad	16	5	31.2%
9	BARAJEH Yaghoob	7	1	14.3%
16	ZAMANI Abolfazi	25	5	20%
18	SADEGHI Mahan	16	10	62.5%
19	ZOLEIKHAEI Abolfazi	9	5	55.6%
21	MOREDI Abolfazi	13	4	30.8%
4	HOMAEIFARD Alireza	5	4	80%
10	TAHERI Kasra	13	3	23.1%
13	HASSANI Ali	0	0	0%
15	ASKARI Mohammad	8	2	25%
17	GHANDIPOUR Reza	3	2	66.7%

#### **Movement to Receive**



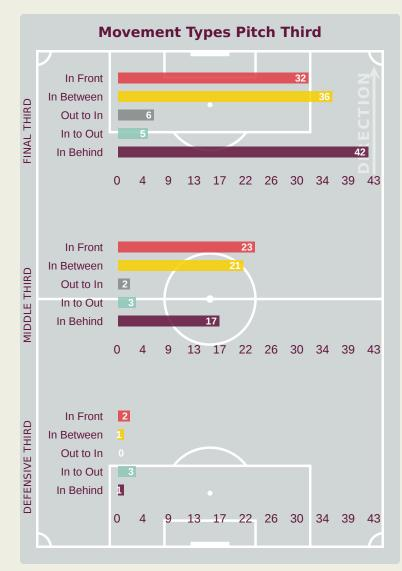
#### **Movement Types by Phase**





#### **Top Ranked Players**

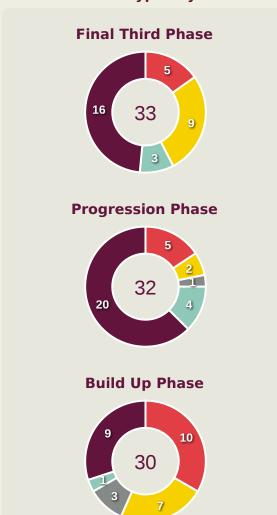
Туре	Player	Movements
In Front	18 SIDNEY	20
In Between	10 DUDU	31
Out to In	10 DUDU	4
In to Out	10 DUDU	3
In Behind	19 LUIGHI	19

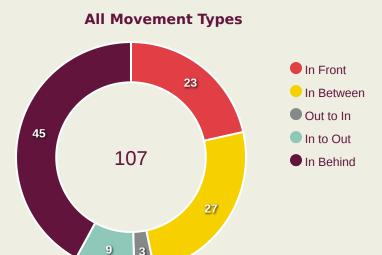


#### **Movement to Receive**



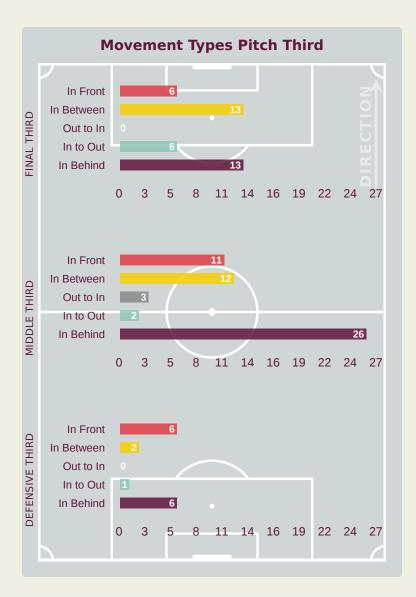
#### **Movement Types by Phase**





#### **Top Ranked Players**

Туре	Player	Movements
In Front	8 RAZAGHINIA Amirmohammad	7
In Between	16 ZAMANI Abolfazi	10
Out to In	16 ZAMANI Abolfazi	2
In to Out	2 ANDARZ Nima	2
In Behind	10 TAHERI Kasra	9





# OUT OF POSSESSION U-17 WORLD CUP INDONESIA 2023







#### **Defensive Actions**



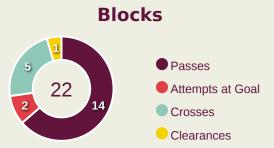


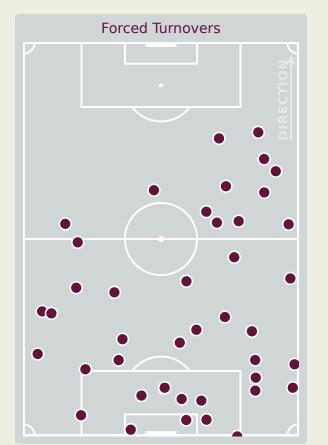


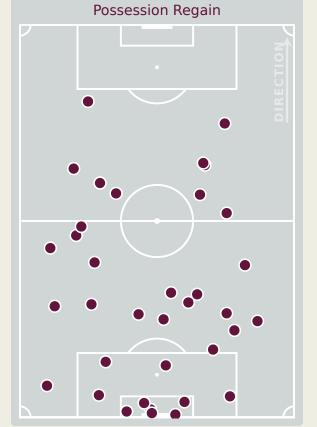


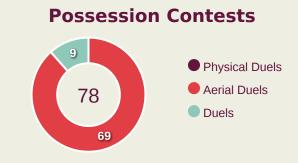














#	Player	Total Possession Regains
1	PHILLIPE GABRIEL	8
2	PEDRO LIMA	4
3	VITOR REIS	6
4	DA MATA	3
6	SOUZA	1
7	RAYAN	3
8	LUCAS CAMILO	2
9	KAUA ELIAS	
10	DUDU	2
11	LORRAN	
18	SIDNEY	6
13	VITOR GABRIEL	1
16	JOAO HENRIQUE	1
17	RIQUELME FILLIPI	
19	LUIGHI	
20	ESTEVAO	2

#### **Defensive Actions**





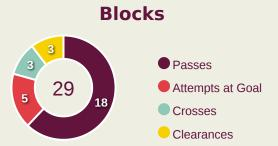


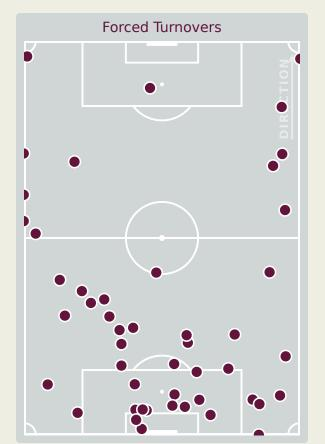


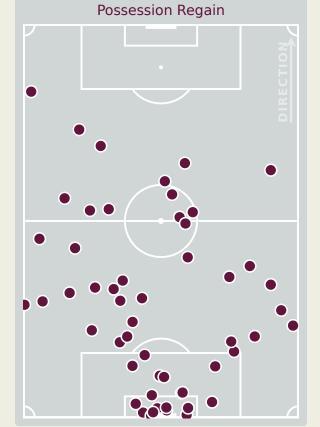


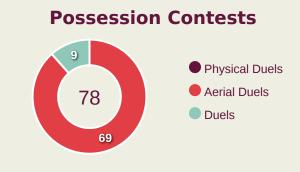










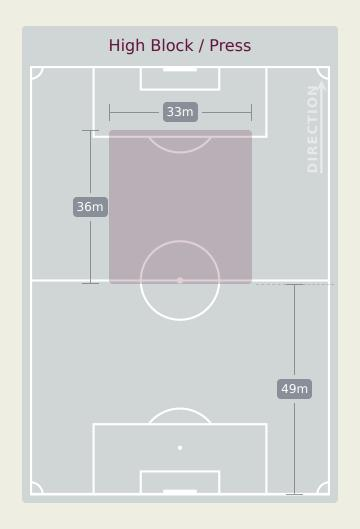


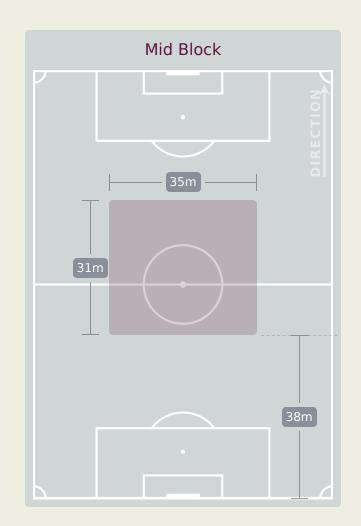


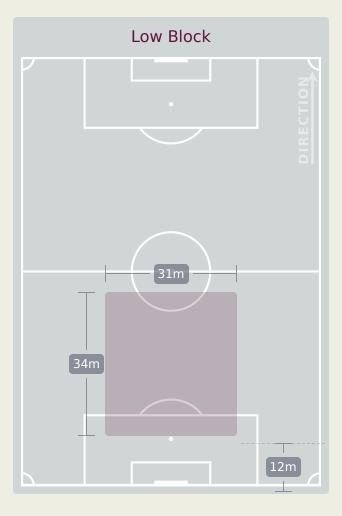
#	Player	Total Possession Regains
1	SHAKOURI Arsha	14
2	ANDARZ Nima	4
3	NAFARI Hesam	11
5	DARVISH AALI Erfan	7
7	GHOLIZADEH Esmaeil	
8	RAZAGHINIA Amirmohammad	7
9	BARAJEH Yaghoob	3
16	ZAMANI Abolfazi	5
18	SADEGHI Mahan	
19	ZOLEIKHAEI Abolfazi	2
21	MOREDI Abolfazi	5
4	HOMAEIFARD Alireza	2
10	TAHERI Kasra	
13	HASSANI Ali	
15	ASKARI Mohammad	
17	GHANDIPOUR Reza	1

# **Defensive Line Height & Team Length**





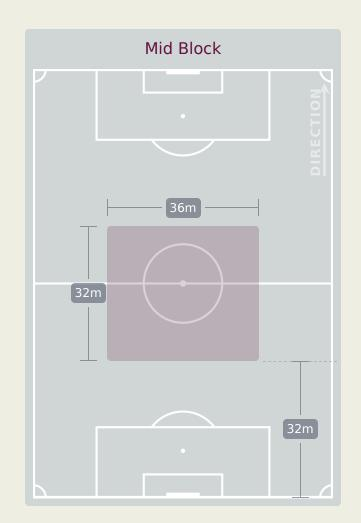


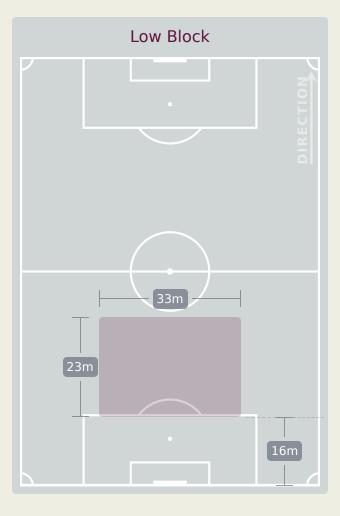


# **Defensive Line Height & Team Length**









#### **Defensive Pressure**









124	Total Pressures	190
43	Direct Pressures	46
1.65s	Avg Pressure Duration	1.48s
42	Forced Turnovers	48
8.71s	Ball Recovery Time	13.55s
36	Pushing on into Pressing	65
74	Pushing on	158
12	Pressing Direction Inside	19
76	Pressing Direction Outside	125









# GOALKEEPING







#### **Goalkeeping Involvement**



#### **Brazil GK Involvement Timeline**

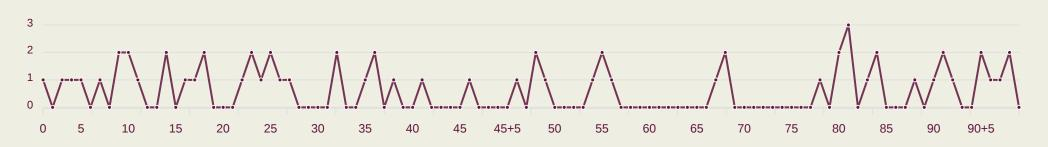






**IR** Iran

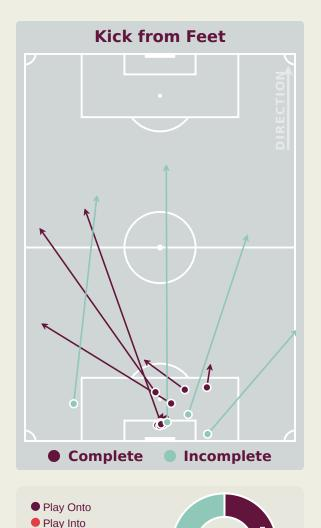
#### **IR Iran GK Involvement Timeline**





#### **Goalkeeping Distribution**



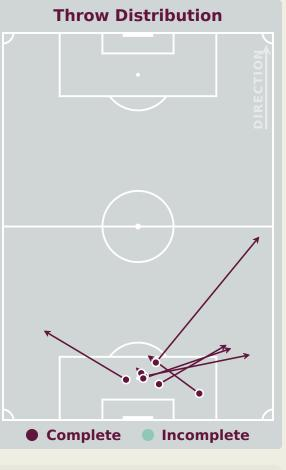


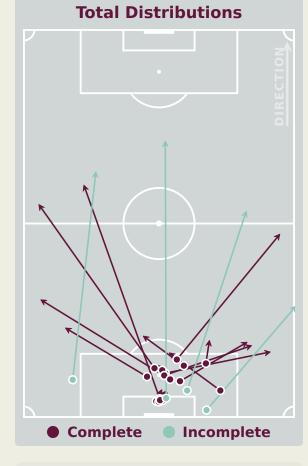
Play AroundPlay Through

Play Beyond

Other







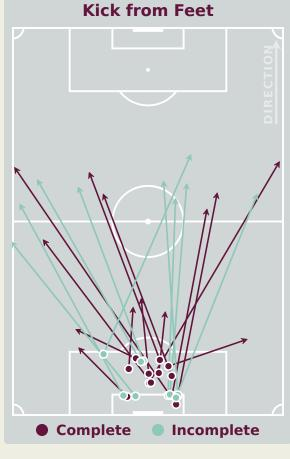


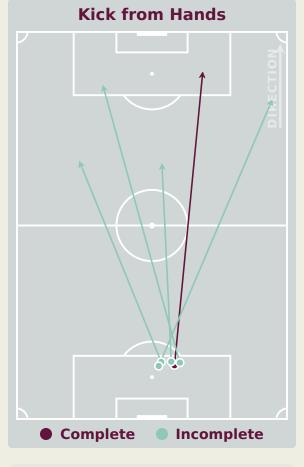


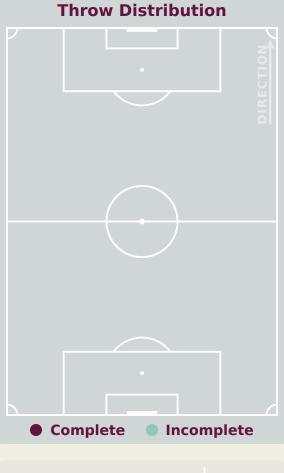
#### **Goalkeeping Distribution**

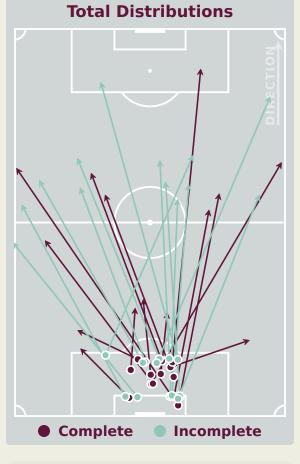














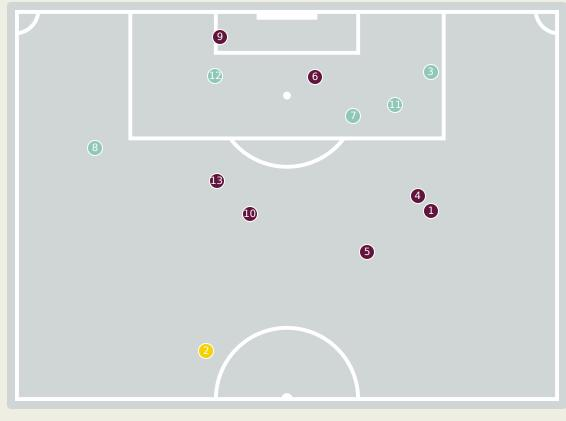




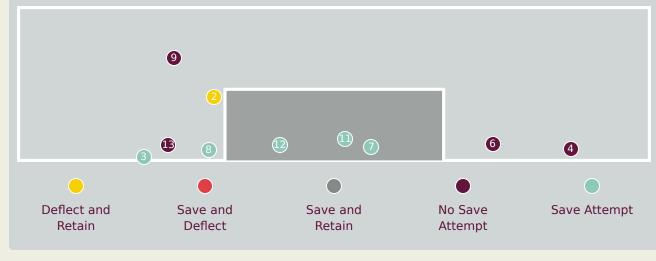


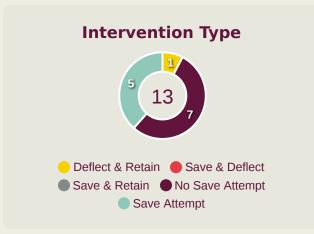
#### **Goal Prevention**

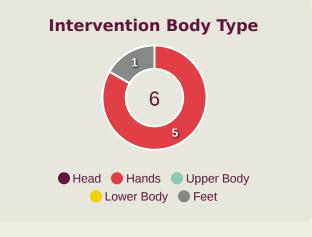










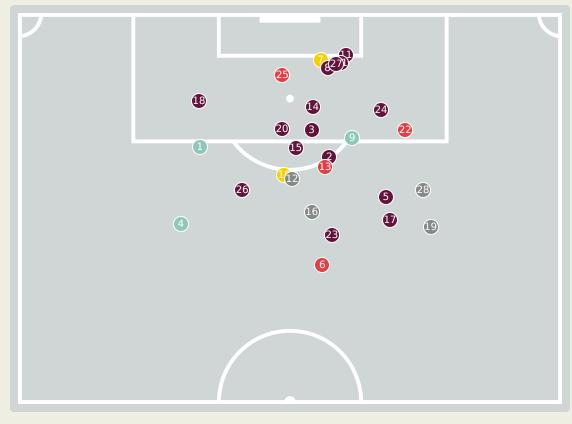


Total Attempts on Goal	Total Goal	Save &	Deflect &	Save &	Save	No Save
Faced	Interventions	Retain	Retain	Deflect	Attempt	Attempt
1/1	0	0	0	0	5	7

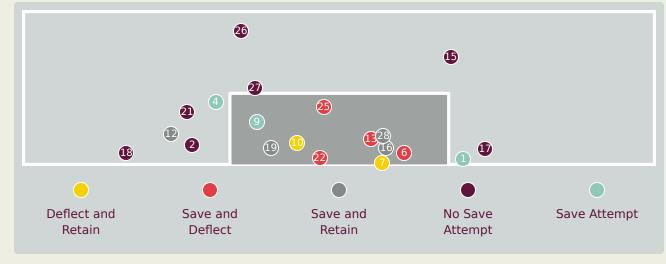
#### **Goal Prevention**

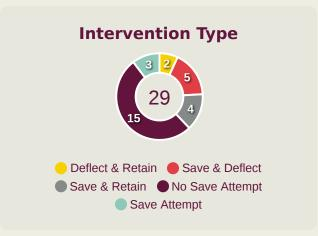


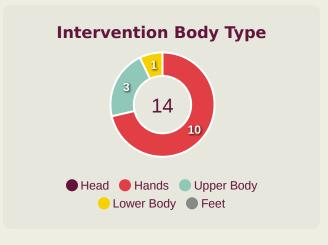











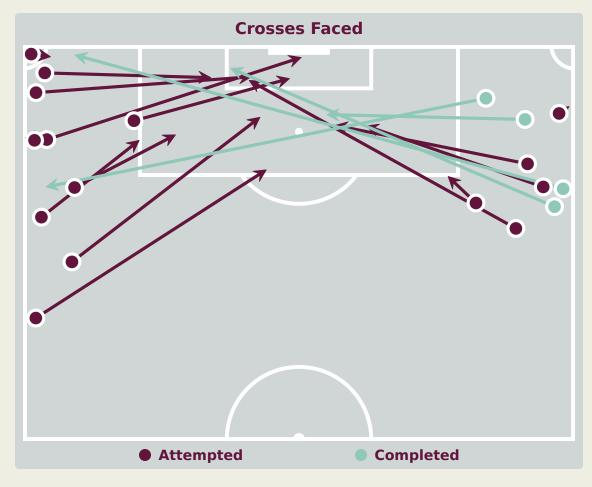


Total Attempts on Goal	Total Goal	Save &	Deflect &	Save &	Save	No Save
Faced	Interventions	Retain	Retain	Deflect	Attempt	Attempt
29	9	4	0	5	3	15

#### **Aerial Control**








#### **Delivery Types Faced**

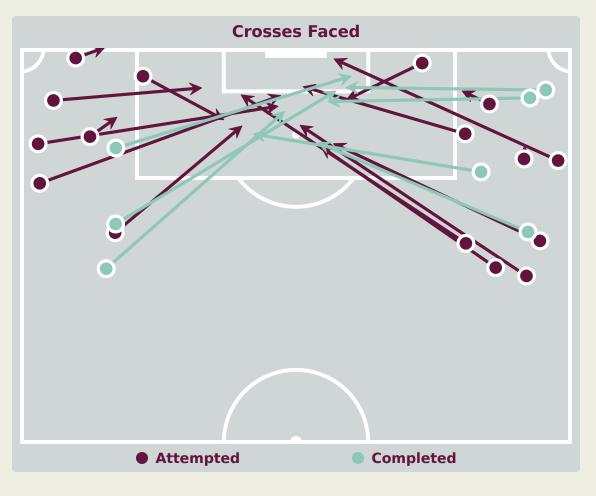
Total	In Swing	Out Swing	Driven	Lofted	Cutback	Push
23	2	10	1	9	1	

#### **Aerial Control**









#### **Delivery Types Faced**

Total	In Swing	Out Swing	Driven	Lofted	Cutback	Push
30	7	10	1	8	1	3





# SET PLAYS







#### **Set Plays - Corners**















Corners - First Contact
Brazil IR Iran

Delivery Type	From Left Side	From Right Side	Total
Direct to Area	0	4	4
Short	1	1	2
Edge of Penalty Area	1		1

Delivery Style	Total
Inswing	4
Outswing	
Driven	

Free Kid	cks
Туре	Total
Direct	14
Direct (on target)	
Direct (off target)	1
Indirect	

#### **First Contacts on Brazil Crosses**





Top 5 Player First Contacts								
Player	Team	Total						
DA MATA	Brazil	1						
RAYAN	Brazil	1						
SIDNEY	Brazil	1						
NAFARI Hesam	IR Iran	1						
DARVISH AALI Erfan	IR Iran	1						

#### **Set Plays - Corners**





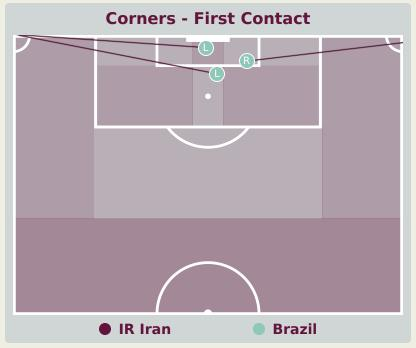












Delivery Type	From Left Side	From Right Side	Total
Direct to Area	2	1	3
Short	1		1
Edge of Penalty Area			

Delivery Style	Total
Inswing	1
Outswing	1
Driven	

Free Kicks					
Туре	Total				
Direct	7				
Direct (on target)					
Direct (off target)					
Indirect					

#### **First Contacts on IR Iran Crosses**





Top 5 Player First Contacts								
Player	Team	Total						
PHILLIPE GABRIEL	Brazil	1						
DA MATA	Brazil	1						
RAYAN	Brazil	1						

# INDIVIDUAL DATA IN POSSESSION





#### **In Possession - Distributions**





#	Player	Passes Attempted	Passes Completed	Pass Completion %	Switches of Play	Crosses Attempted	Crosses Completed	Line Breaks Attempted	Line Breaks Completed	Line Break Completion %	Ball Progressions	Take Ons	Step Ins	Attempts at Goal	Goals
1	PHILLIPE GABRIEL	20	16	80%	0	0	0	8	5	62%	0	0	0	0	0
2	PEDRO LIMA	36	31	86%		3	2	7	4	57%	1		1	2	
3	VITOR REIS	74	64	86%				17	13	76%	3		3		
4	DA MATA	54	48	89%				17	12	70%	2		2	2	
6	SOUZA	45	39	87%		3	1	16	11	68%	4		4		
7	RAYAN	15	11	73%		5	1	4	3	75%	5	2	3	5	1
8	LUCAS CAMILO	54	46	85%		1	1	8	5	62%				2	
9	KAUA ELIAS	10	5	50%		1		1			3	1	2	3	
10	DUDU	33	26	79%		3	2	9	7	77%					
11	LORRAN	15	10	67%		4	2	7	5	71%				4	
18	SIDNEY	50	43	86%		1		18	14	77%				3	
13	VITOR GABRIEL	10	8	80%		4		4	1	25%	1		1		
16	JOAO HENRIQUE	29	26	90%		1	1	8	6	75%	1	1		1	
17	RIQUELME FILLIPI	7	7	100%				4	4	100%	1	1			
19	LUIGHI	4	4	100%		1		1	1	100%				3	
20	ESTEVAO	14	11	79%		3		7	2	28%	2	1	1	3	

## **In Possession - Offers & Receptions**



				Offer move	ement types			
# Player	Total Offers	In Front	In Between	Out to In	In to Out	In Behind	No Movement	Offers Received
1 PHILLIPE GABRIEL								
2 PEDRO LIMA	10	2				1	7	4
3 VITOR REIS	23	2					21	9
4 DA MATA	3						3	1
6 SOUZA	9	2		1	1	1	4	2
7 RAYAN	13		2			9	2	3
8 LUCAS CAMILO	8	6	1				1	5
9 KAUA ELIAS	17	1	6		2	7	1	
10 DUDU	69	12	31	4	3	11	8	10
11 LORRAN	26	8	3	2	1	6	6	6
18 SIDNEY	33	20	5	1	2		5	11
13 VITOR GABRIEL	5					2	3	2
16 JOAO HENRIQUE	10	1	1			1	7	6
17 RIQUELME FILLIPI	4		1		1	1	1	1
19 LUIGHI	25		5			19	1	4
20 ESTEVAO	11	3	3		1	2	2	4

#### **In Possession - Distributions**





#	Player	Passes Attempted	Passes Completed	Pass Completion %	Switches of Play	Crosses Attempted	Crosses Completed	Line Breaks Attempted	Line Breaks Completed	Line Break Completion %	Ball Progressions	Take Ons	Step Ins	Attempts at Goal	Goals
1	SHAKOURI Arsha	27	14	52%	0	0	0	20	10	50%	0	0	0	0	0
2	ANDARZ Nima	25	21	84%		7	1	17	12	70%	7	1	6	1	
3	NAFARI Hesam	17	13	76%				6	3	50%				1	
5	DARVISH AALI Erfan	16	10	62%				11	6	54%					
7	GHOLIZADEH Esmaeil	7	3	43%		3		5	1	20%	1	1		2	1
8	RAZAGHINIA Amirmohammad	23	18	78%				5	4	80%				3	
9	BARAJEH Yaghoob	25	15	60%		3	1	14	7	50%				3	1
16	ZAMANI Abolfazi	19	13	68%		1	1	8	4	50%	1		1		
18	SADEGHI Mahan	17	14	82%		3		3	1	33%	1		1	1	
19	ZOLEIKHAEI Abolfazi	20	12	60%		2		8	3	37%	2	1	1		
21	MOREDI Abolfazi	11	7	64%		1	1	1	1	100%	1		1	1	
4	HOMAEIFARD Alireza	24	16	67%		3		9	4	44%	1	1			
10	TAHERI Kasra	5	4	80%										1	1
13	HASSANI Ali														
15	ASKARI Mohammad	3	3	100%							2	2			
17	GHANDIPOUR Reza	2	1	50%							1		1		

### **In Possession - Offers & Receptions**





		Offer movement types									
# Player	Total Offers	In Front	In Between	Out to In	In to Out	In Behind	No Movement	Offers Received			
1 SHAKOURI Arsha	3						3	1			
2 ANDARZ Nima	15	4			2	2	7	7			
3 NAFARI Hesam	2	1				1		1			
5 DARVISH AALI Erfan	1						1	1			
7 GHOLIZADEH Esmaeil	9		1			7	1	3			
8 RAZAGHINIA Amirmohammad	16	7	5			1	3	5			
9 BARAJEH Yaghoob	7		1		1	5		1			
16 ZAMANI Abolfazi	25	3	10	2	1	4	5	5			
18 SADEGHI Mahan	16	2	1	1	2	3	7	10			
19 ZOLEIKHAEI Abolfazi	9	3				1	5	5			
21 MOREDI Abolfazl	13		3		1	8	1	4			
4 HOMAEIFARD Alireza	5	3					2	4			
10 TAHERI Kasra	13		4			9		3			
13 HASSANI Ali											
15 ASKARI Mohammad	8				1	4	3	2			
17 GHANDIPOUR Reza	3		2		1			2			

# INDIVIDUAL DATA OUT OF POSSESSION





#### **Out of Possession**





#	Player	Tackles Made / Won	Blocks	Interceptions	Pressing Direct	Pressing Indirect	Duels Won - Aerial	Duels Won - Physical	Possession Contests won	Clearances	Loose Ball Receptions	Pushing On	Pushing On into Pressing	Possession Regains	Possession Interrupted
1	PHILLIPE GABRIEL	0 / 0	0	0	0	0	0	0	0	0	3	0	0	8	0
2	PEDRO LIMA	3 / 0	5		4	7	3		4	9	4	8	4	4	4
3	VITOR REIS	2/0	3	1	2	1	4		5	6	12	5	1	6	4
4	DA MATA	3 / 0	1		4	4	5		5	11	5	1	1	3	10
6	SOUZA	3/0		1	2	5	1		1	3	4	1	1	1	3
7	RAYAN	1/0	1		5	9	8		9	3	2	4	3	3	3
8	LUCAS CAMILO	4 / 0	4		5	7					6	10	6	2	1
9	KAUA ELIAS	1/0	3		1	6	2		2		1	1			1
10	DUDU	5 / 0			4	19			1		9	14	8	2	
11	LORRAN	3 / 0			4	5	1		1		1	9	4		1
18	SIDNEY	7 / 0	5		6	12	2		2	2	15	14	5	6	3
13	VITOR GABRIEL	1 / 0			2					2	2	4	2	1	1
16	JOAO HENRIQUE	3 / 0	1		2	2	1		1	1	2	1	1	1	2
17	RIQUELME FILLIPI					1				1	4	2			1
19	LUIGHI					1	1		1						
20	ESTEVAO	1 / 0	1		2	2					4			2	

#### **Out of Possession**





#	Player	Tackles Made / Won	Blocks	Interceptions	Pressing Direct	Pressing Indirect	Duels Won - Aerial	Duels Won - Physical	Possession Contests won	Clearances	Loose Ball Receptions	Pushing On	Pushing On into Pressing	Possession Regains	Possession Interrupted
1	SHAKOURI Arsha	0 / 0	0	0	0	0	0	0	0	1	1	0	0	14	0
2	ANDARZ Nima	3 / 0	1	1	7	6	1		3	5	6	8	5	4	2
3	NAFARI Hesam	1/0	5	1	1	6	4		4	15	4	4	1	11	11
5	DARVISH AALI Erfan	1 / 0	2			6	4		4	9	3	3	2	7	5
7	GHOLIZADEH Esmaeil	1 / 0	3		1	23	3		3	1	1	14	8		3
8	RAZAGHINIA Amirmohammad	4 / 0	5		5	18	7		7	5	7	9	3	7	5
9	BARAJEH Yaghoob	6 / 0	3	2	7	13	4		4	2	13	13	4	3	3
16	ZAMANI Abolfazi	3 / 0	4		6	10	1		2	3	8	25	1	5	1
18	SADEGHI Mahan	3 / 0	1		5	23	2		2	3	2	18	11		2
19	ZOLEIKHAEI Abolfazi	1 / 0	1		1	4	1		1	1	3	8	2	2	1
21	MOREDI Abolfazi	3 / 0	1		4	10	5		5	1	1	17	8	5	
4	HOMAEIFARD Alireza	1 / 0	2		2	5	2		3		3	11	2	2	3
10	TAHERI Kasra	1 / 0	1		3	6					1	13	8		1
13	HASSANI Ali											1			
15	ASKARI Mohammad	1 / 0	1		2	7	1		1	1	1	4	4		2
17	GHANDIPOUR Reza		1		2	7	2		3			10	6	1	

# INDIVIDUAL DATA PHYSICAL





## **Physical Data**





#	Player	Total Distance (m)	Zone 1: 0-7 km/h (m)	Zone 2: 7-15 km/h (m)	Zone 3: 15-20 km/h (m)	Zone 4: 20-25 km/h (m)	Zone 5: 25+ km/h (m)	High Speed Runs (Zone 4)	Sprints (Zone 5)	Top Speed (km/h)
1	PHILLIPE GABRIEL	4152.5	3189.9	776.9	146.6	38.6		18.0	3.0	25.8
2	PEDRO LIMA	8887.8	2929.4	3928.4	1279.8	639.0	111.1	117.0	43.0	30.0
3	VITOR REIS	10922.4	4200.8	4661.7	1457.1	514.4	88.5	128.0	35.0	31.3
4	DA MATA	10335.5	4268.6	4226.2	1273.3	478.5	89.9	108.0	33.0	31.1
6	SOUZA	6809.3	2522.2	2601.8	1060.2	519.6	105.5	89.0	34.0	31.8
7	RAYAN	9403.5	4182.7	3907.2	823.7	311.3	177.7	74.0	23.0	32.9
8	LUCAS CAMILO	9349.9	2883.5	4938.6	1224.8	267.4	35.5	103.0	17.0	28.1
9	KAUA ELIAS	7735.5	3415.2	2800.3	894.2	450.2	174.8	84.0	36.0	31.7
10	DUDU	12820.2	3332.0	6671.6	1907.6	788.4	121.8	155.0	50.0	30.5
11	LORRAN	7308.3	2660.2	3062.9	938.4	511.6	135.2	83.0	34.0	30.9
18	SIDNEY	11438.6	3436.2	5914.9	1497.3	504.4	85.8	110.0	32.0	30.5
13	VITOR GABRIEL	2870.4	887.0	1030.5	498.9	309.4	144.4	40.0	19.0	32.3
16	JOAO HENRIQUE	4149.4	1357.3	1842.7	549.0	341.9	58.5	46.0	19.0	30.1
17	RIQUELME FILLIPI	2573.3	835.5	1021.1	309.6	228.8	178.3	26.0	14.0	30.4
19	LUIGHI	3570.9	1535.2	1369.8	362.8	170.3	132.8	36.0	16.0	33.7
20	ESTEVAO	3079.8	918.4	1206.0	620.3	265.2	69.9	47.0	16.0	30.9

## **Physical Data**





#	Player	Total Distance (m)	Zone 1: 0-7 km/h (m)	Zone 2: 7-15 km/h (m)	Zone 3: 15-20 km/h (m)	Zone 4: 20-25 km/h (m)	Zone 5: 25+ km/h (m)	High Speed Runs (Zone 4)	Sprints (Zone 5)	Top Speed (km/h)
1	SHAKOURI Arsha	4614.2	3642.9	828.7	112.6	30.0		17.0	3.0	25.1
2	ANDARZ Nima	9750.2	4346.6	3665.1	1108.6	475.8	153.1	98.0	34.0	30.0
3	NAFARI Hesam	9408.0	4795.3	3440.5	750.8	341.5	80.0	69.0	22.0	28.8
5	DARVISH AALI Erfan	8924.7	4718.5	3345.9	528.3	186.5	144.6	43.0	15.0	31.1
7	GHOLIZADEH Esmaeil	11303.4	4235.4	4917.0	1362.1	542.6	246.4	118.0	48.0	32.9
8	RAZAGHINIA Amirmohammad	11962.6	3951.3	5725.3	1619.7	606.5	59.8	136.0	37.0	32.2
9	BARAJEH Yaghoob	11341.2	4272.2	4773.5	1278.2	742.8	274.5	117.0	55.0	31.5
16	ZAMANI Abolfazi	11750.2	3475.7	5603.7	1803.7	689.7	177.4	143.0	40.0	31.1
18	SADEGHI Mahan	8919.6	2700.0	4713.1	1086.4	371.9	48.2	100.0	34.0	28.1
19	ZOLEIKHAEI Abolfazi	4815.2	1932.8	2006.0	578.3	249.4	48.6	56.0	17.0	29.0
21	MOREDI Abolfazi	5623.6	2274.2	2320.3	658.0	291.3	79.9	59.0	23.0	28.9
4	HOMAEIFARD Alireza	5654.4	2236.9	2382.2	632.7	285.5	117.6	56.0	23.0	30.3
10	TAHERI Kasra	3163.9	1332.6	928.3	433.8	265.8	203.1	41.0	24.0	32.0
13	HASSANI Ali	680.1	343.2	255.4	25.8	32.2	23.5	4.0	2.0	30.5
15	ASKARI Mohammad	2816.0	934.9	1128.9	388.3	227.0	136.9	35.0	16.0	29.9
17	GHANDIPOUR Reza	2991.1	1165.9	990.9	466.9	276.7	90.3	42.0	23.0	32.3



