



• 非 紫 ※

Group C - Match 18 14 November 2023 19:00 Kick Off Jakarta International Stadium

POST MATCH SUMMARY REPORT

Match Summary - Teams

England

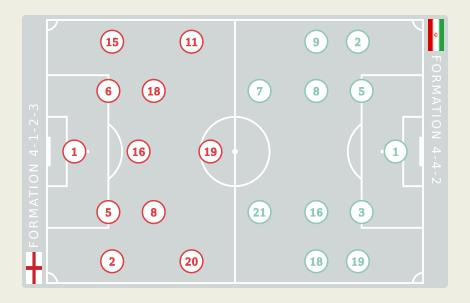
STARTING

- ② 1 GK SETFORD Tommy
- 2 DF ACHEAMPONG Josh-Kofi
- S DF SAMUEL Lakyle (C)
- 6 DF SAMUELS-SMITH Ishe
- 8 MF GOLDING Michael
- (2) 11 FW NDALA Joel (9 90'
- 2 15 DF JOHNSON Joe 64' 76'
- 16 MF LEWIS-SKELLY Myles + 76'
- 2 18 MF RIGG Chris 4 59'
- (2) 19 FW WARHURST Matty
- 20 FW NWANERI Ethan + 59°

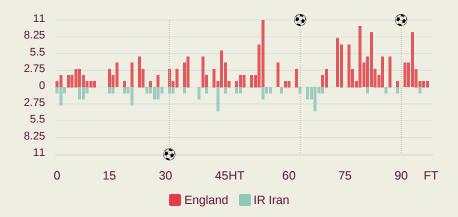
SUBSTITUTES

- 13 GK CURD Teddy
- 21 GK HERRICK Finlay
- 3 DF MEGHOMA Jayden 176
- 4 MF McALLISTER Finley
- 7 FW DIBLING Tyler
- 9 FW OBOAVWODUO Justin 🛧 59'
- 10 MF AMO-AMEYAW Sam 176'
- 12 DF MURRAY-CAMPBELL Harrison
- (2) 14 MF DENNY Reiss **↑ 59' © 63'**
- 17 FW STEVENS Archie

2-0



Distribution in the Final Third



IR Iran



STARTING

- SHAKOURI Arsha GK 1
- ANDARZ Nima DF 2
- NAFARI Hesam DF 3
- (C) DARVISH AALI Erfan DF 5
- 🕨 **88'**) GHOLIZADEH Esmaeil FW 7 🙁
- 89' RAZAGHINIA Amirmohammad MF 8 🙁
 - BARAJEH Yaghoob DF 9
- **↓ 73' ③ 31'** ZAMANI Abolfazi MF 16
 - **↓ 57'** SADEGHI Mahan MF 18
 - ZOLEIKHAEI Abolfazl DF 19
 - **₹ 73'** MOREDI Abolfazl FW 21

SUBSTITUTES

(2)

- SHARIFI Mohammadhossein GK 12
 - ABASI Armin GK 20 😩
- ↑ 73' HOMAEIFARD Alireza DF 4
 - HOBOBATI Samir MF 6
 - ↑ 57' TAHERI Kasra FW 10
 - SHARIFI Alireza MF 11
 - HASSANI Ali DF 13
 - ↑ 89' SAADAVI Zargham MF 14
- ↑ 73' ASKARI Mohammad MF 15 🔘
- ↑ 88' GHANDIPOUR Reza FW 17

Match Summary - Key Statistics









Possession

Total	62.2%	15.5%	22.3%	Total						
2	Goals			1						
21 (6)	Attempts at Goal (On Target)			7 (4)						
538 (478)	Total Passes (Complete)	Total Passes (Complete)								
89 %	Pass Completion %	58 %								
129	Completed Line Breaks	41								
12	Defensive Line Breaks	1								
192	Receptions in the Final Third	Receptions in the Final Third								
24	Crosses			10						
30	Ball Progressions			18						
96 (39)	Defensive Pressures Applied (Direct Pre	essures)		308 (85)						
48	Forced Turnovers			58						
91	Second Balls	68								
107.8 km	Total Distance Covered	106.8 km								
5.7 km	Zone 4 – Low Speed Sprinting: 20-25	km/h		5.5 km						



Phases of Play

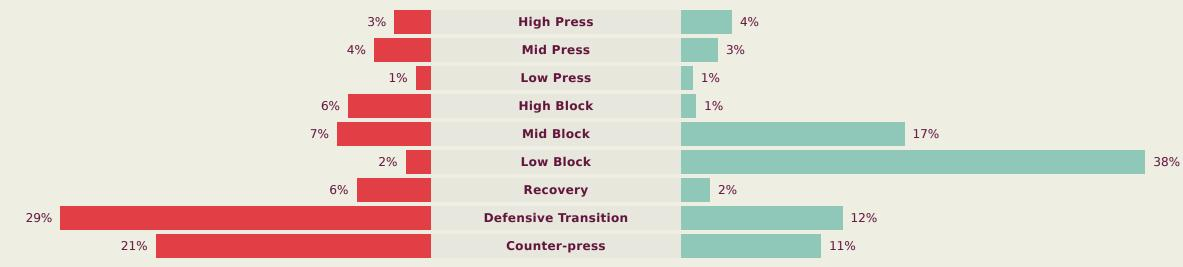




IN POSSESSION



OUT OF POSSESSION





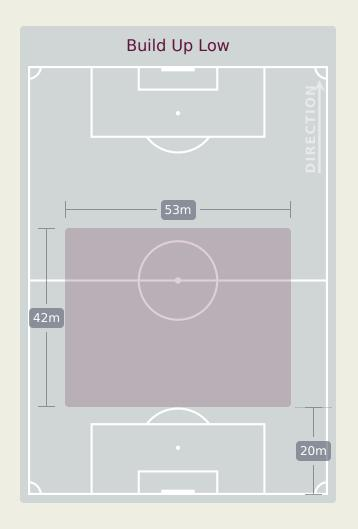
IN POSSESSION

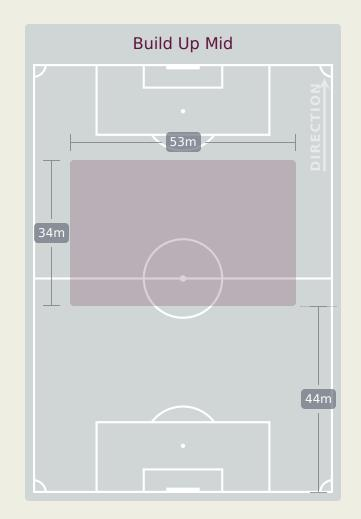




In Possession Line Height & Team Length



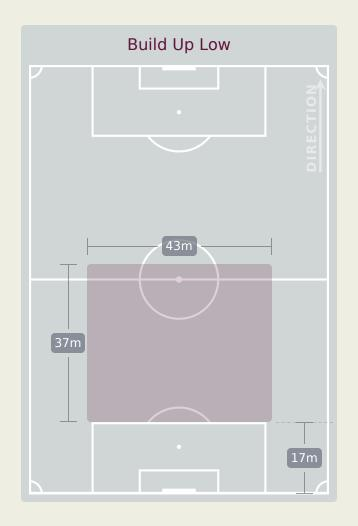


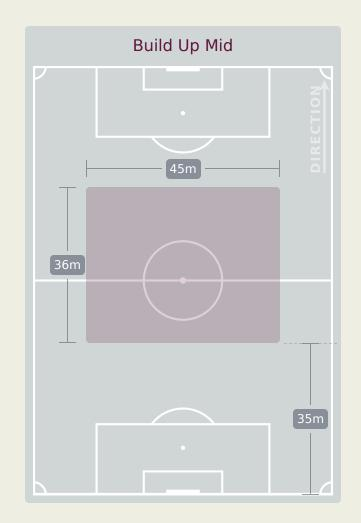


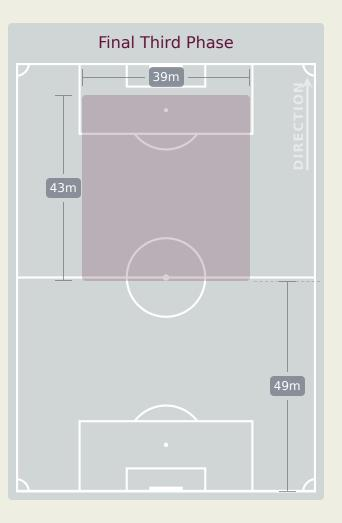


In Possession Line Height & Team Length









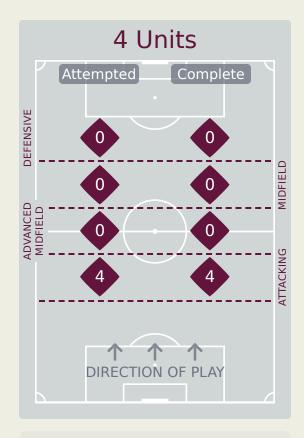


Attempted Line Breaks
157

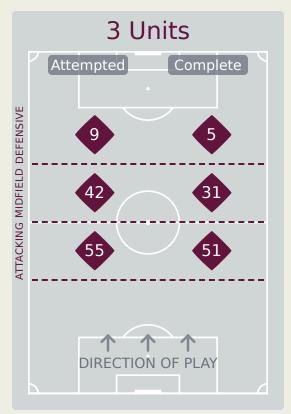




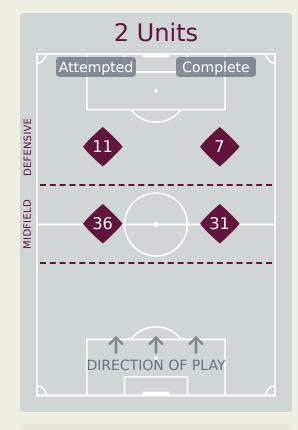




Attempted Line Breaks 4
Inside Shape 3
Outside Shape 1



Attempted Line Breaks 106
Inside Shape 46
Outside Shape 60



Attempted Line Breaks 47
Inside Shape 25
Outside Shape 22



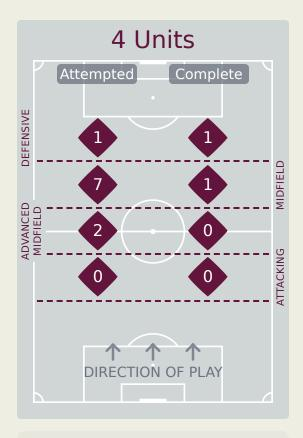
Attempted Line Breaks

97

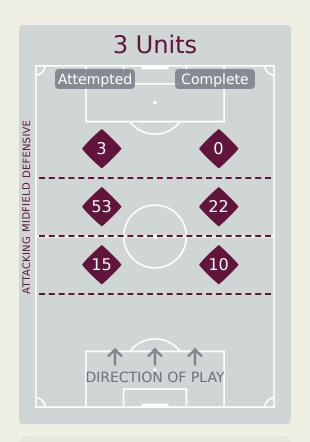




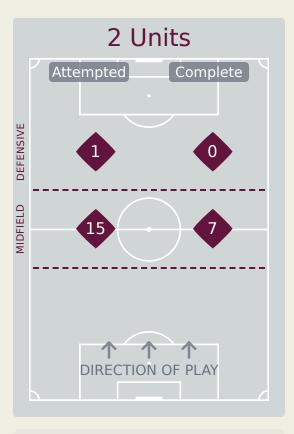




Attempted Line Breaks	10
Inside Shape	9
Outside Shape	1



Attempted Line Breaks	71
Inside Shape	54
Outside Shape	17



Attempted Line Breaks	16
Inside Shape	16
Outside Shape	0



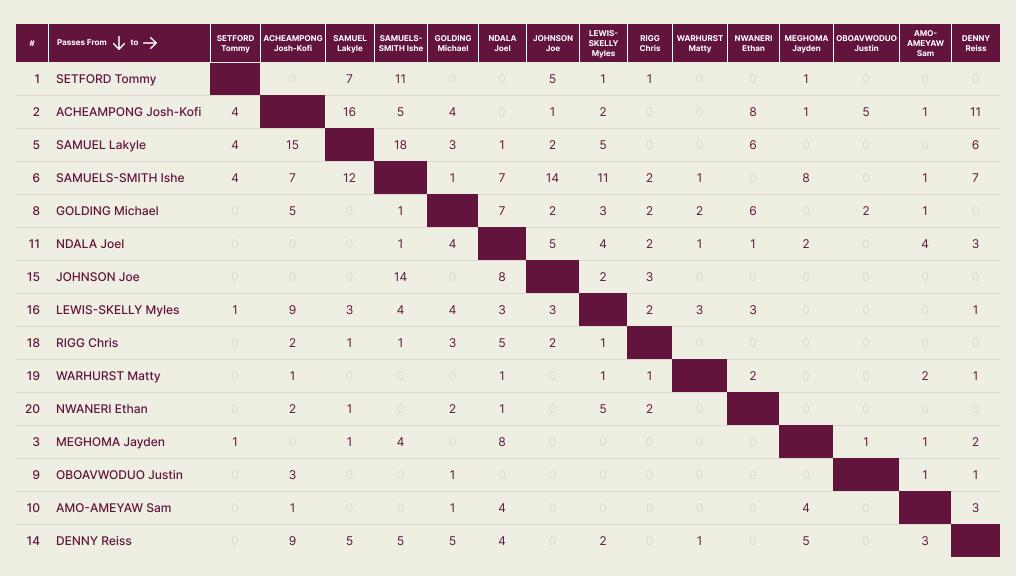
						4 Units			3 Units		2 Units		Direction		Distribution Type				
#	Player	Line Breaks Attempted	Line Breaks Completed	Line Break Completion %	Attacking Line	Attacking Midfield Line	Midfield Line	Defensive Line	Attacking Line	Midfield Line	Defensive Line	Midfield Line	Defensive Line	Through	Around	Over	Pass	Cross	Ball Progression
1	SETFORD Tommy	4	3	75%					1	3				1		3	4		
2	ACHEAMPONG Josh-Kofi	22	15	68%					10	7	1	4		2	12	8	20	1	1
5	SAMUEL Lakyle	23	22	95%	2				15	3		2	1	5	14	4	23		
6	SAMUELS-SMITH Ishe	30	27	90%	1				19	2	2	6		7	18	5	30		
8	GOLDING Michael	8	7	87%					1	4	2	1		4	2	2	8		
11	NDALA Joel	8	6	75%							2	3	3	4	4		6		2
15	JOHNSON Joe	12	9	75%	1				2	7			2	4	6	2	10	1	1
16	LEWIS-SKELLY Myles	11	10	90%					1	7		3		6	3	2	11		
18	RIGG Chris	3	2	66%						1		2		1	1	1	3		
19	WARHURST Matty	1	1	100%								1		1			1		
20	NWANERI Ethan	9	4	44%					1	2	2	3	1	2	3	4	7	2	
3	MEGHOMA Jayden	6	5	83%					1	1		4		2	3	1	4		2
9	OBOAVWODUO Justin	1											1			1	1		
10	AMO-AMEYAW Sam	5	5	100%						3			2	2	3		5		
14	DENNY Reiss	14	13	92%					4	2		7	1	10	3	1	14		





			<u></u>		4 Uı	nits		3 Units		2 Units		Direction			Distribution Typ		Туре	
# Player	Line Breaks Attempted	Line Breaks Completed	Line Break Completion 8	Attacking Line	Attacking Midfield Line	Midfield Line	Defensive Line	Attacking Line	Midfield Line	Defensive Line	Midfield Line	Defensive Line	Through	Around	Over	Pass	Cross	Ball Progression
1 SHAKOURI Arsha	16	3	18%			1		3	11		1				16	16		
2 ANDARZ Nima	18	8	44%		1	4		2	6	1	4		3	4	11	15	1	2
3 NAFARI Hesam	5	1	20%					1	3		1				5	5		
5 DARVISH AALI Erfan	7	3	42%		1	1		1	4						7	7		
7 GHOLIZADEH Esmaeil	5	3	60%						5				3	2		2		3
8 RAZAGHINIA Amirmoham	mad 5	3	60%					1	3		1		1	2	2	5		
9 BARAJEH Yaghoob	15	6	40%			1		2	7	2	2	1	5	6	4	13		2
16 ZAMANI Abolfazi	2	2	100%					1			1		1		1	2		
18 SADEGHI Mahan	6	1	16%						4		2		1	2	3	6		
19 ZOLEIKHAEI Abolfazi	16	10	62%				1	4	8		3		2	5	9	16		
21 MOREDI Abolfazi																		
4 HOMAEIFARD Alireza																		
10 TAHERI Kasra																		
14 SAADAVI Zargham																		
15 ASKARI Mohammad	2	1	50%						2						2	1		1
17 GHANDIPOUR Reza																		

Passing Networks





Top 5 Player to Player Passers											
Player	Passed To	% of Total Team Passes									
SAMUEL Lakyle	SAMUELS- SMITH Ishe	4%									
ACHEAMPONG Josh-Kofi	SAMUEL Lakyle	3.5%									
SAMUEL Lakyle	ACHEAMPONG Josh-Kofi	3.3%									
SAMUELS- SMITH Ishe	JOHNSON Joe	3.1%									
JOHNSON Joe	SAMUELS- SMITH Ishe	3.1%									

Passing Networks

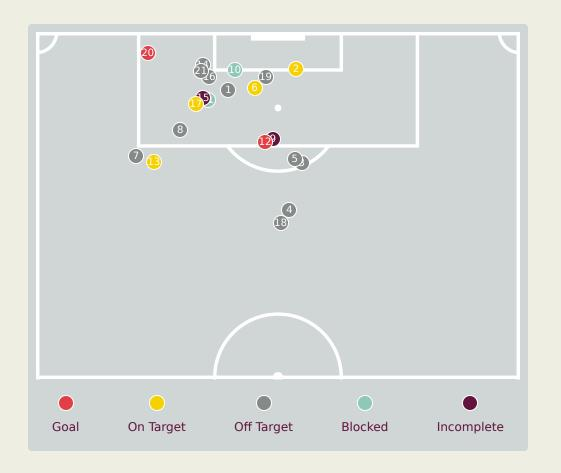


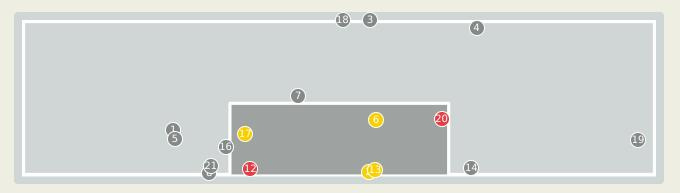


#	Passes From \bigvee to \longrightarrow	SHAKOURI Arsha	ANDARZ Nima	NAFARI Hesam	DARVISH AALI Erfan	GHOLIZADEH Esmaeil	RAZAGHINIA Amirmohammad	BARAJEH Yaghoob	ZAMANI Abolfazi	SADEGHI Mahan	ZOLEIKHAEI Abolfazi	MOREDI Abolfazi	HOMAEIFARD Alireza	TAHERI Kasra	SAADAVI Zargham	ASKARI Mohammad	GHANDIPOUR Reza
1	SHAKOURI Arsha		0	1	1					1							
2	ANDARZ Nima			0			1	2	1					1			
3	NAFARI Hesam	3	2		0	0				1	2						
5	DARVISH AALI Erfan			1		0	0	2						1			
7	GHOLIZADEH Esmaeil						0	0	1	1	2					1	
8	RAZAGHINIA Amirmohammad		4			2		0	1	1	4	1				1	
9	BARAJEH Yaghoob		3			2	1		0	1		2					
16	ZAMANI Abolfazi		1				2	3		1	0						
18	SADEGHI Mahan		1	1	1	2	1		1		2	1					
19	ZOLEIKHAEI Abolfazi	1		4		2	2			4		1	1			1	
21	MOREDI Abolfazi			1	1					2	0		0				
4	HOMAEIFARD Alireza					1					1			0		1	
10	TAHERI Kasra				1								0		0		
14	SAADAVI Zargham															0	0
15	ASKARI Mohammad		1								1				0		0
17	GHANDIPOUR Reza																

Top 5 Player to Player Passers										
Player	Passed To	% of Total Team Passes								
RAZAGHINIA Amirmohammad	ZOLEIKHAEI Abolfazi	4.4%								
RAZAGHINIA Amirmohammad	ANDARZ Nima	4.4%								
ZOLEIKHAEI Abolfazi	SADEGHI Mahan	4.4%								
ZOLEIKHAEI Abolfazi	NAFARI Hesam	4.4%								
NAFARI Hesam	SHAKOURI Arsha	3.3%								







Key	Outcome	Shots
•	Goals	2
•	On Target	4
•	Off Target	11
	Blocked	2
•	Incomplete	2

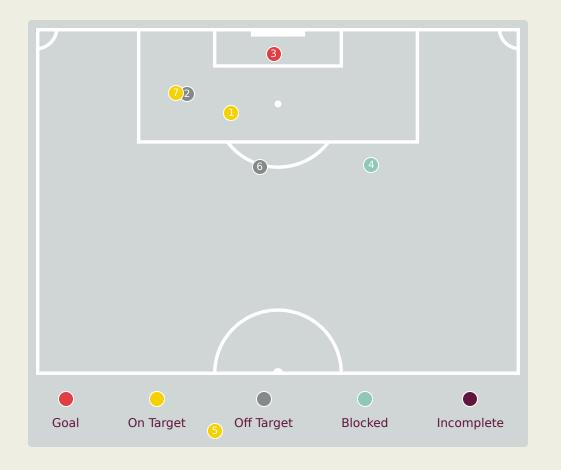


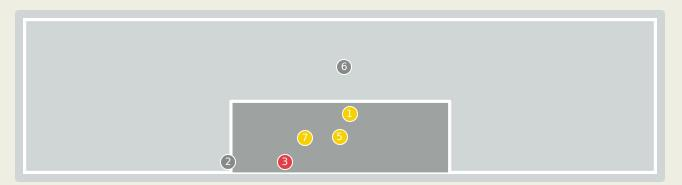
Time	Player	Outcome	Body Part	Delivery Type
4	19 WARHURST Matty	Off Target	Head	Cross
17	20 NWANERI Ethan	On Target - Goal Prevented	Right Foot	Loose Ball
19	8 GOLDING Michael	Off Target	Right Foot	Other
21	2 ACHEAMPONG Josh-Kofi	Off Target	Right Foot	Loose Ball
26	19 WARHURST Matty	Off Target	Right Foot	Pass
28	19 WARHURST Matty	On Target - Saved	Head	Cross
40	11 NDALA Joel	Deflected Off Target - Defensive Event	Right Foot	Pass
44	11 NDALA Joel	Off Target	Right Foot	Pass
47	18 RIGG Chris	Incomplete - Player On Ball Error	Left Foot	Cross
51	19 WARHURST Matty	Incomplete - Blocked	Head	Corner
60	15 JOHNSON Joe	Incomplete - Blocked	Left Foot	Pass
62	14 DENNY Reiss	On Target - Goal	Left Foot	Pass
73	11 NDALA Joel	On Target - Saved	Right Foot	Pass
74	11 NDALA Joel	Off Target	Right Foot	Pass
79	8 GOLDING Michael	Incomplete - Player On Ball Error	Left Foot	Cross
80	10 AMO-AMEYAW Sam	Off Target	Left Foot	Pass
81	8 GOLDING Michael	On Target - Saved	Left Foot	Pass



Time	Player	Outcome	Body Part	Delivery Type
85	2 ACHEAMPONG Josh-Kofi	Off Target	Right Foot	Pass
87	9 OBOAVWODUO Justin	Off Target	Head	Cross
89	11 NDALA Joel	On Target - Goal	Right Foot	Ball Progression
93	10 AMO-AMEYAW Sam	Deflected Off Target	Left Foot	Pass







Key	Outcome	Shots
•	Goals	1
•	On Target	3
•	Off Target	2
•	Blocked	1
	Incomplete	0

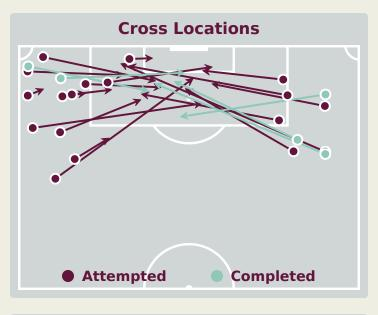


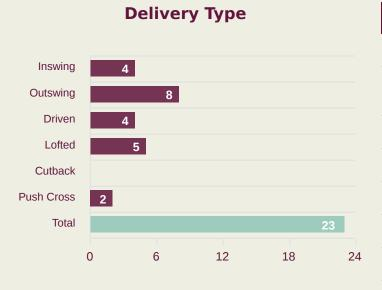


Time	Player	Outcome	Body Part	Delivery Type
7	7 GHOLIZADEH Esmaeil	On Target	Head	Pass
21	21 MOREDI Abolfazi	Off Target - Saved	Head	Cross
30	16 ZAMANI Abolfazi	On Target - Goal	Left Foot	Loose Ball
38	21 MOREDI Abolfazi	Incomplete - Blocked	Right Foot	Other
39	7 GHOLIZADEH Esmaeil	On Target	Right Foot	Pass
46	7 GHOLIZADEH Esmaeil	Off Target	Left Foot	Loose Ball
83	15 ASKARI Mohammad	On Target - Saved	Left Foot	Ball Progression

Crosses (Open Play)







Cross Zones						
	2	•	3			
12				6		

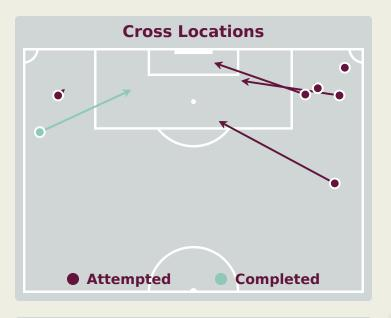


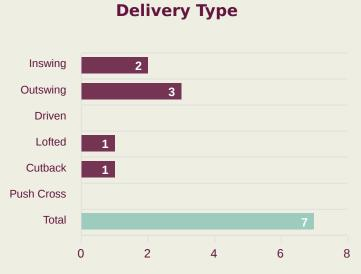
#	Player	Inswing	Outswing	Driven	Lofted	Cutback	Push	Total
1	SETFORD Tommy	0	0	0	0	0	Cross	Attempted
2	ACHEAMPONG Josh- Kofi	1						1
5	SAMUEL Lakyle							
6	SAMUELS-SMITH Ishe							
8	GOLDING Michael		3	1				4
11	NDALA Joel			3				3
15	JOHNSON Joe		3		3			6
16	LEWIS-SKELLY Myles							
18	RIGG Chris						1	1
19	WARHURST Matty				1			1
20	NWANERI Ethan	1			1		1	3
3	MEGHOMA Jayden	1	2					3
9	OBOAVWODUO Justin	1						1
10	AMO-AMEYAW Sam							
14	DENNY Reiss							

Crosses (Open Play)











Attempted 7	Completed 1				
Most Crosses Attempted					
ANDARZ Nima RIGHT BACK					

#	Player	Inswing	Outswing	Driven	Lofted	Cutback	Push Cross	Total Attempted
1	SHAKOURI Arsha	0	0	0	0	0	0	0
2	ANDARZ Nima	1	1					2
3	NAFARI Hesam							
5	DARVISH AALI Erfan							
7	GHOLIZADEH Esmaeil		1					1
8	RAZAGHINIA Amirmohammad				1			1
9	BARAJEH Yaghoob	1						1
16	ZAMANI Abolfazi							
18	SADEGHI Mahan							
19	ZOLEIKHAEI Abolfazi		1					1
21	MOREDI Abolfazl					1		1
4	HOMAEIFARD Alireza							
10	TAHERI Kasra							
14	SAADAVI Zargham							
15	ASKARI Mohammad							
17	GHANDIPOUR Reza							

Offering to Receive

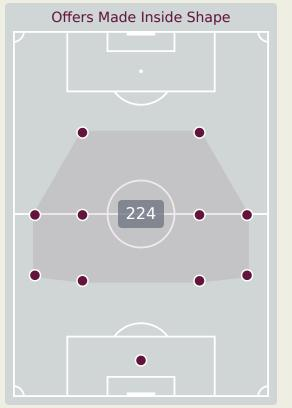


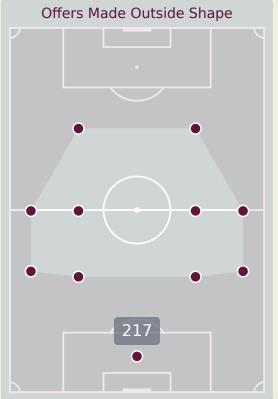












#	Player	Offers Made	Offers Received	% Made & Received
1	SETFORD Tommy	10	4	40%
2	ACHEAMPONG Josh-Kofi	20	7	35%
5	SAMUEL Lakyle	3	0	0%
6	SAMUELS-SMITH Ishe	12	8	66.7%
8	GOLDING Michael	104	19	18.3%
11	NDALA Joel	81	29	35.8%
15	JOHNSON Joe	23	12	52.2%
16	LEWIS-SKELLY Myles	40	15	37.5%
18	RIGG Chris	24	7	29.2%
19	WARHURST Matty	33	6	18.2%
20	NWANERI Ethan	18	7	38.9%
3	MEGHOMA Jayden	11	5	45.5%
9	OBOAVWODUO Justin	13	5	38.5%
10	AMO-AMEYAW Sam	34	10	29.4%
14	DENNY Reiss	15	9	60%

32
Offers Made in Defensive Third

Offering to Receive





0%

0%

0%

50%

0%

0

0

0

1

0







Offers Made Outside Shape



2

2

0

2

4 HOMAEIFARD Alireza

TAHERI Kasra

14 SAADAVI Zargham

ASKARI Mohammad

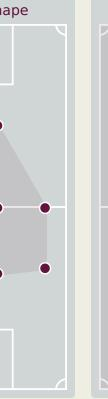
GHANDIPOUR Reza



43

Offers Made in Middle Third





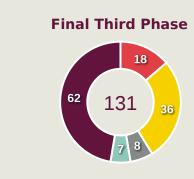
oners ridde oddside shape
•
53

6
Offers Made in Defensive Third

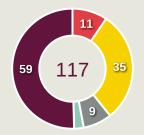
Movement to Receive



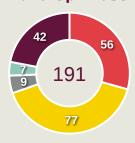
Movement Types by Phase



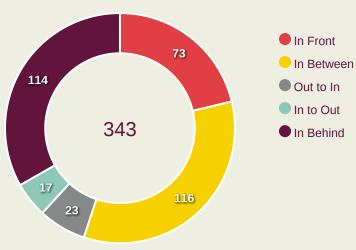
Progression Phase



Build Up Phase

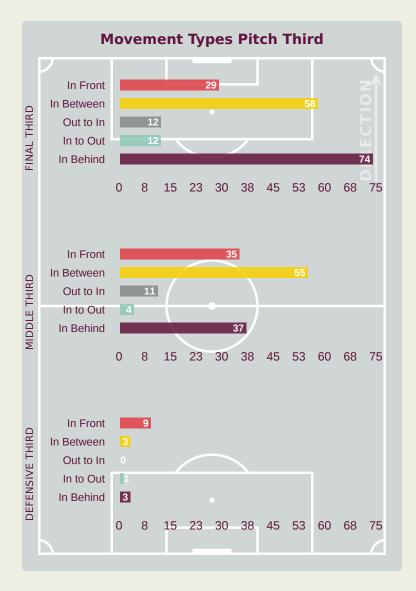






Top Ranked Players

Туре	Player	Movements
In Front	16 LEWIS-SKELLY Myles	14
In Between	8 GOLDING Michael	50
Out to In	11 NDALA Joel	8
In to Out	8 GOLDING Michael	7
In Behind	11 NDALA Joel	30



Movement to Receive



Movement Types by Phase

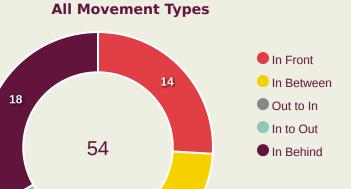


Progression Phase



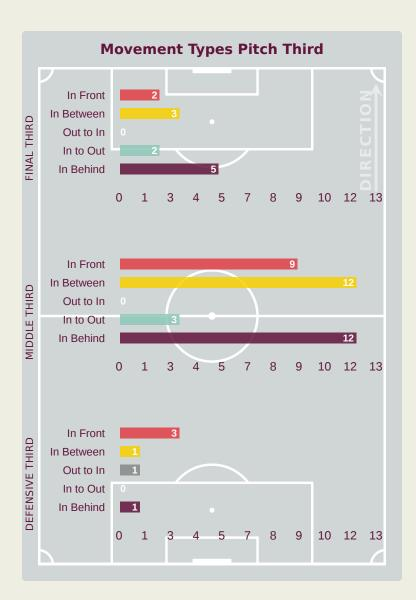
Build Up Phase





Top Ranked Players

Туре	Player	Movements
In Front	7 GHOLIZADEH Esmaeil	4
In Between	7 GHOLIZADEH Esmaeil	5
Out to In	19 ZOLEIKHAEI Abolfazl	1
In to Out	16 ZAMANI Abolfazi	2
In Behind	7 GHOLIZADEH Esmaeil	5





OUT OF POSSESSION U-17 WORLD CUP INDONESIA 2023





Defensive Actions



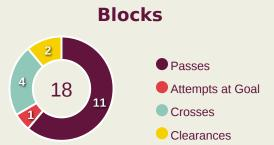


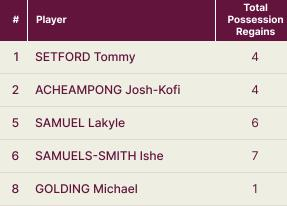


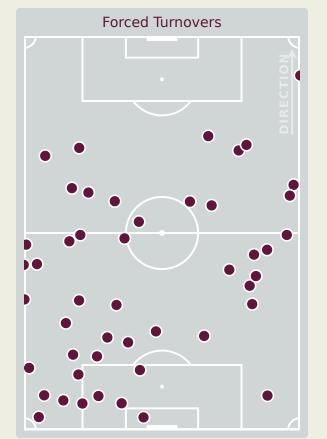


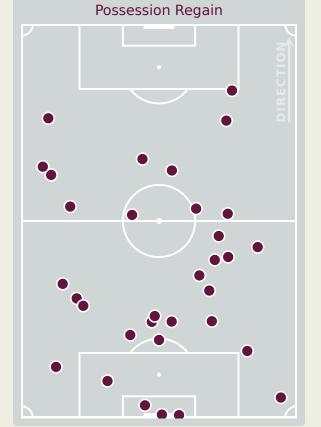


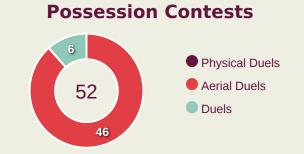












Most Possession Regains
8
JOHNSON Joe LEFT BACK

1	SETFORD Tommy	4
2	ACHEAMPONG Josh-Kofi	4
5	SAMUEL Lakyle	6
6	SAMUELS-SMITH Ishe	7
8	GOLDING Michael	1
11	NDALA Joel	1
15	JOHNSON Joe	8
16	LEWIS-SKELLY Myles	2
18	RIGG Chris	2
19	WARHURST Matty	
20	NWANERI Ethan	
3	MEGHOMA Jayden	
9	OBOAVWODUO Justin	2
10	AMO-AMEYAW Sam	
14	DENNY Reiss	3

Defensive Actions





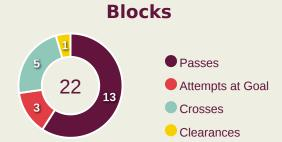


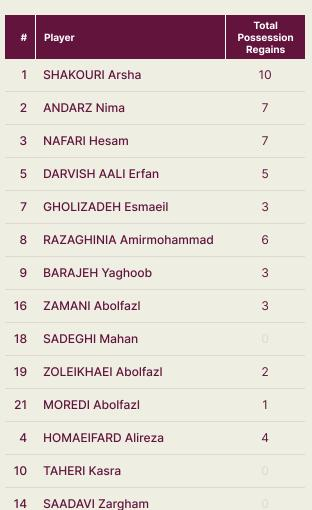






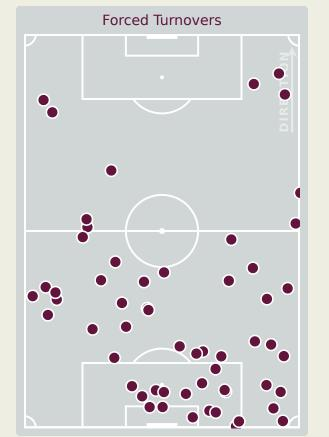


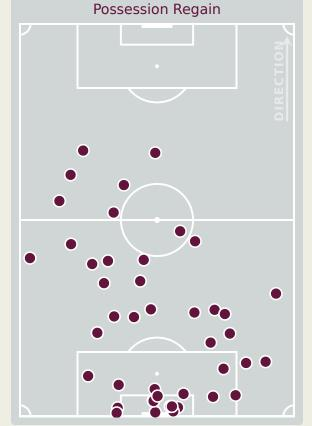




ASKARI Mohammad

GHANDIPOUR Reza

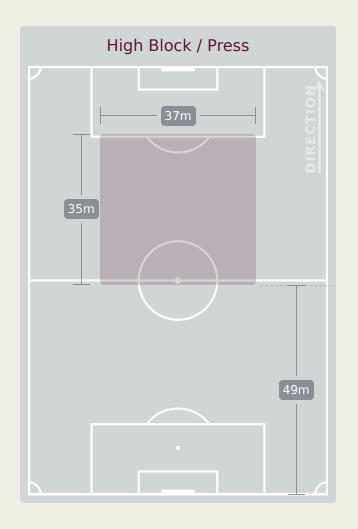


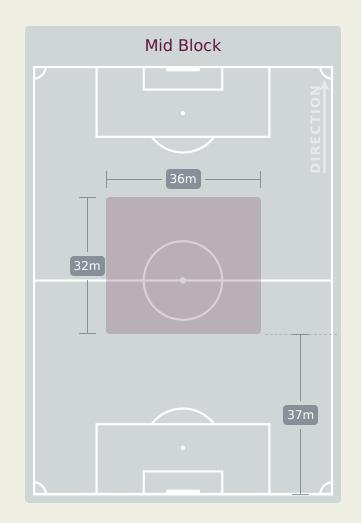


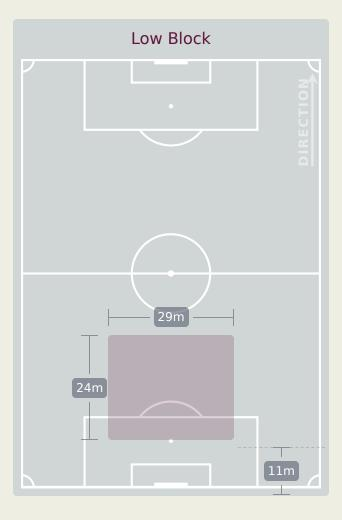


Defensive Line Height & Team Length



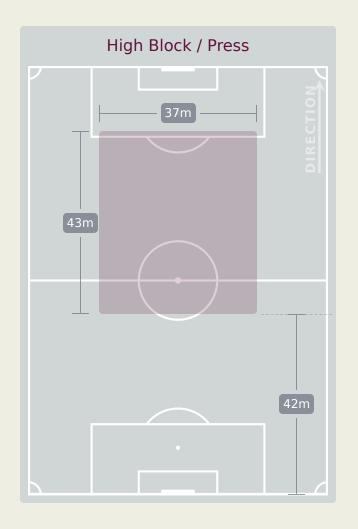


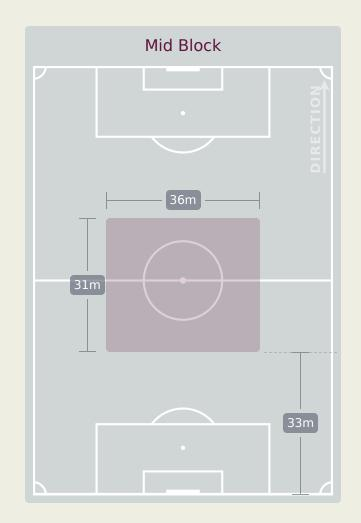


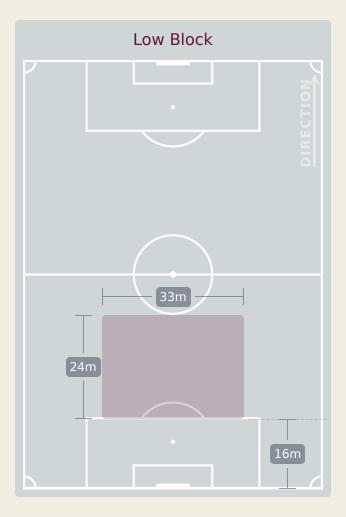


Defensive Line Height & Team Length







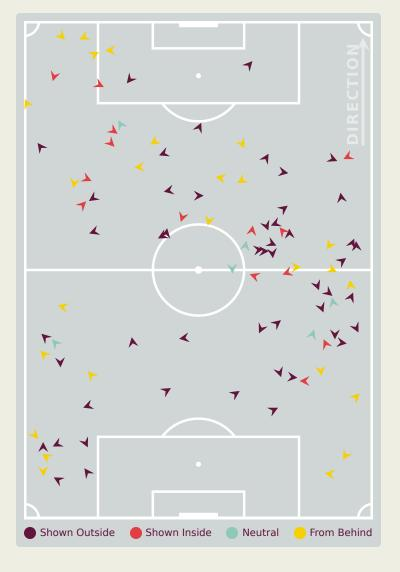


Defensive Pressure





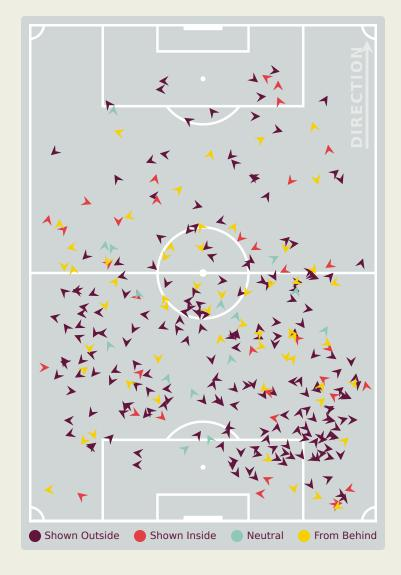




96	Total Pressures	308
39	Direct Pressures	85
1.52s	Avg Pressure Duration	1.58s
48	Forced Turnovers	58
6.65s	Ball Recovery Time	13.35s
35	Pushing on into Pressing	127
75	Pushing on	231
14	Pressing Direction Inside	35
50	Pressing Direction Outside	202

Most Direct Pressures JOHNSON Joe LEFT BACK

Most Direct Pressures BARAJEH Yaghoob RIGHT MIDFIELD





GOALKEEPING

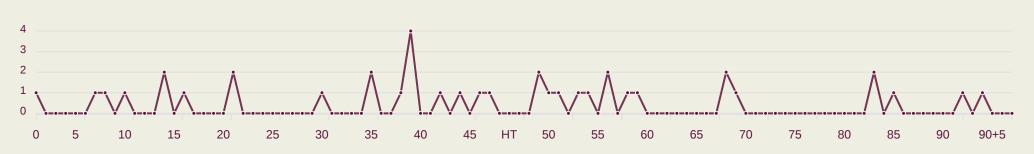




Goalkeeping Involvement



England GK Involvement Timeline

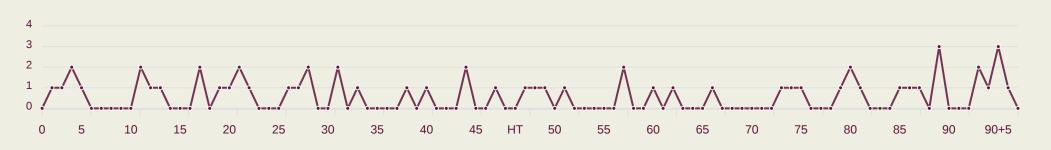






IR Iran

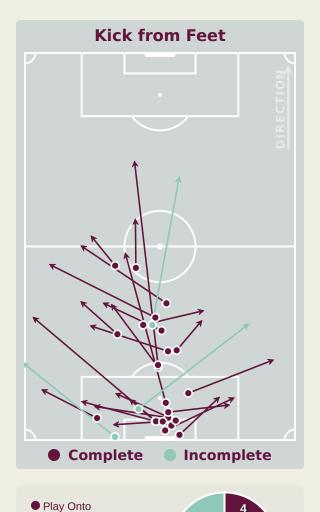
IR Iran GK Involvement Timeline





Goalkeeping Distribution





26

Play Into

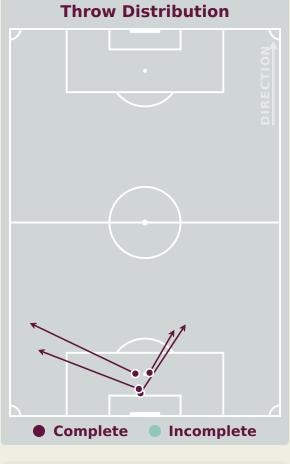
Play Around

Play Through

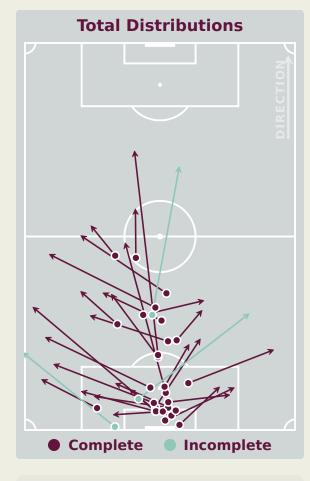
Play Beyond

Other







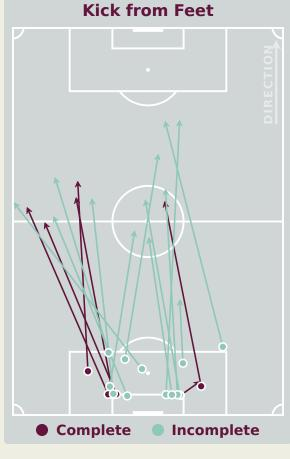


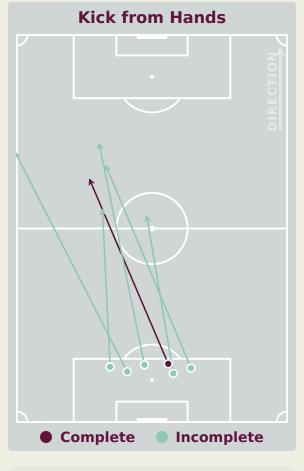


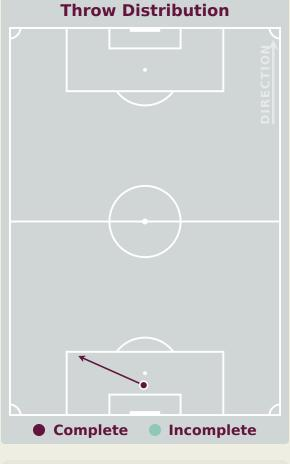
Goalkeeping Distribution

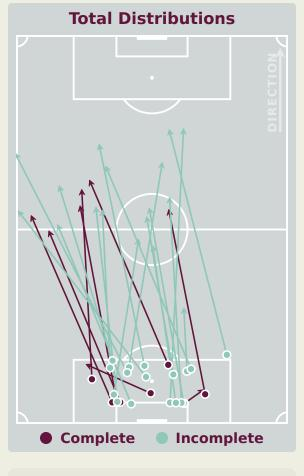














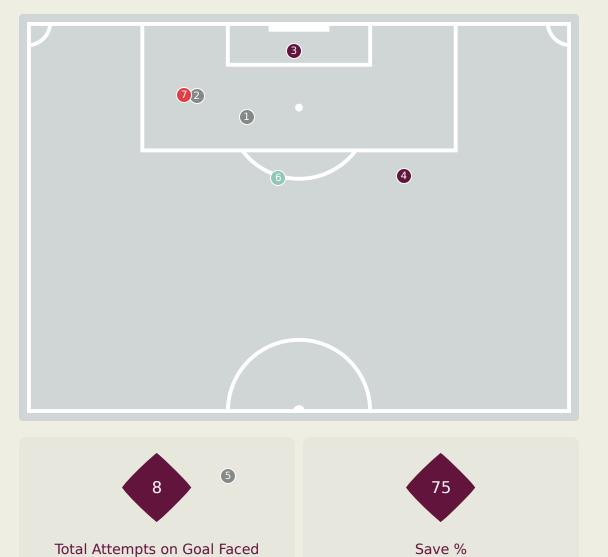


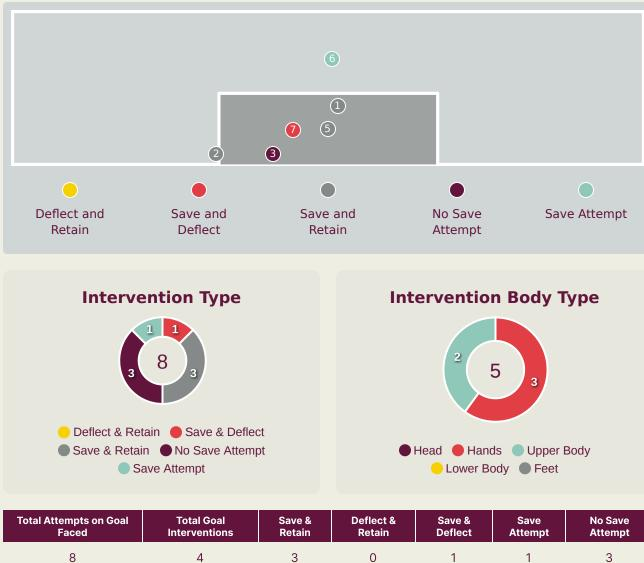




Goal Prevention



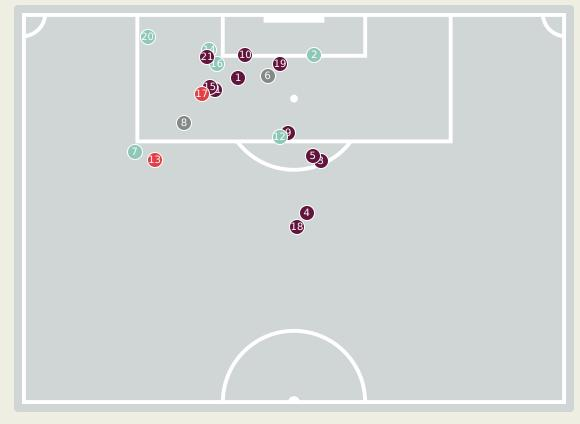




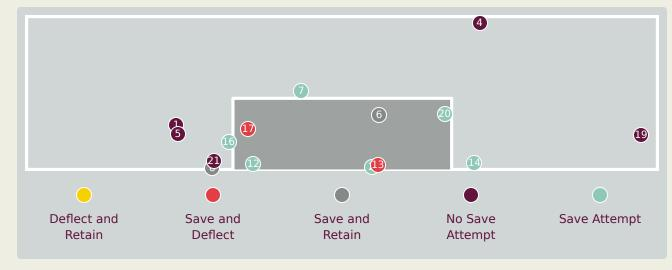
Goal Prevention

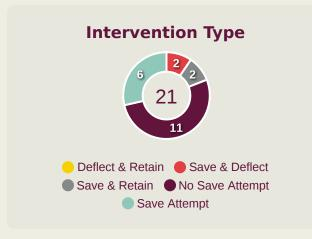


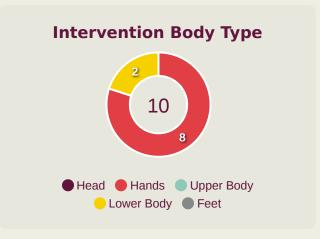











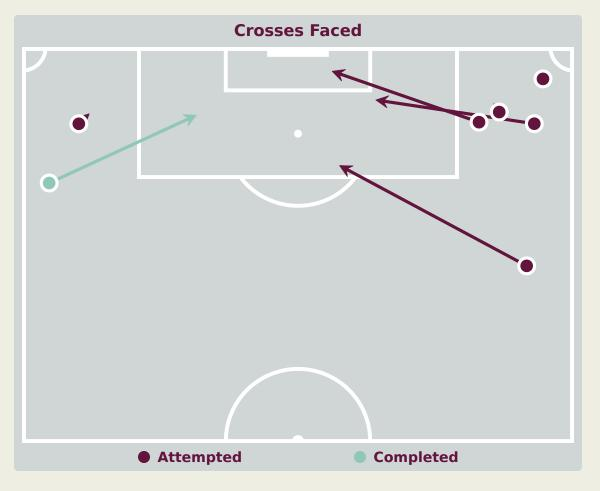


Total Attempts on Goal	Total Goal	Save &	Deflect &	Save &	Save	No Save
Faced	Interventions	Retain	Retain	Deflect	Attempt	Attempt
21	4	2	0	2	6	11

Aerial Control







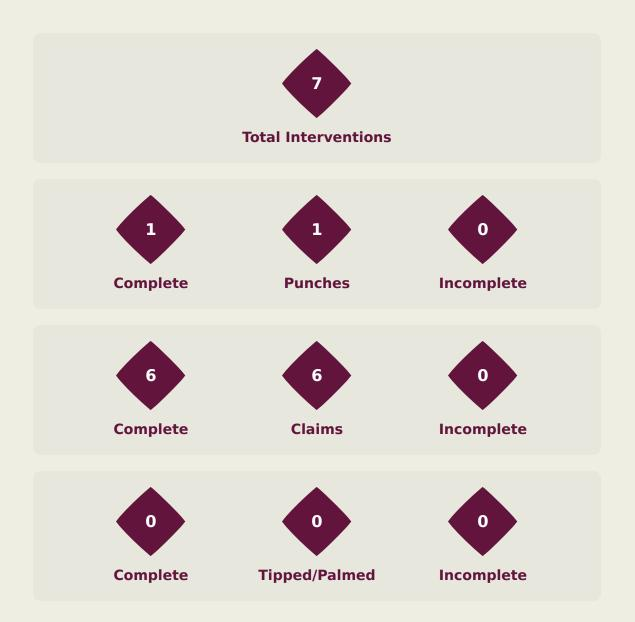
Delivery Types Faced

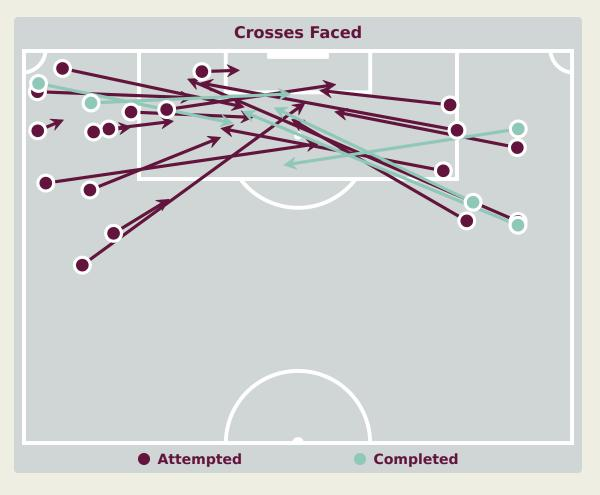
Total	In Swing	Out Swing	Driven	Lofted	Cutback	Push
10	3	5		1	1	

Aerial Control









Delivery Types Faced

Total	In Swing	Out Swing	Driven	Lofted	Cutback	Push
24	5	8	4	5		2



SET PLAYS





Set Plays - Corners













	U		
		•	
		Fir	st

6 Total Corners	Total Throw Ins					
Free Kicks						
Туре	Total					
Direct	7					
Direct (on target)						
Direct (off target)						
Indirect	3					

Corners - First Contact England IR Iran

Contacts on England Crosses





England

Delivery Type	From Left Side	From Right Side	Total	
Direct to Area	1		1	
Short	4	1	5	
Edge of Penalty Area				

Delivery Style	Total
Inswing	1
Outswing	
Driven	

Top 5 Player First Contacts					
Player	Team	Total			
NDALA Joel	England	1			
RIGG Chris	England	1			
WARHURST Matty	England	1			
ANDARZ Nima	IR Iran	1			
GHOLIZADEH Esmaeil	IR Iran	1			

Set Plays - Corners





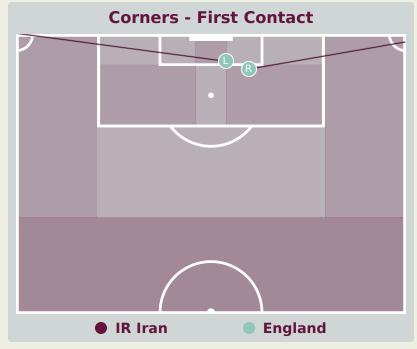












Delivery Type	From Left Side	From Right Side	Total
Direct to Area	1	1	2
Short			
Edge of Penalty Area			

Delivery Style	Total
Inswing	1
Outswing	1
Driven	

Free Kicks Type Total 13 Direct Direct (on target) Direct (off target) Indirect

First Contacts on IR Iran Crosses





Top 5 Player First Contacts						
Player	Team	Total				
SAMUEL Lakyle	England	1				
RIGG Chris	England	1				

INDIVIDUAL DATA IN POSSESSION





In Possession - Distributions



#	Player	Passes Attempted	Passes Completed	Pass Completion %	Switches of Play	Crosses Attempted	Crosses Completed	Line Breaks Attempted	Line Breaks Completed	Line Break Completion %	Ball Progressions	Take Ons	Step Ins	Attempts at Goal	Goals
1	SETFORD Tommy	30	27	90%	0	0	0	4	3	75%	0	0	0	0	0
2	ACHEAMPONG Josh-Kofi	80	70	88%		1		22	15	68%	3	1	2	2	
5	SAMUEL Lakyle	63	60	95%				23	22	95%					
6	SAMUELS-SMITH Ishe	87	77	89%				30	27	90%	3		3		
8	GOLDING Michael	35	31	89%		5	2	8	7	87%	1	1		3	
11	NDALA Joel	36	30	83%		3		8	6	75%	10	5	5	5	1
15	JOHNSON Joe	35	32	91%		6		12	9	75%	3		3	1	
16	LEWIS-SKELLY Myles	43	36	84%				11	10	90%	1	1			
18	RIGG Chris	18	15	83%		1		3	2	66%				1	
19	WARHURST Matty	9	9	100%		1		1	1	100%				4	
20	NWANERI Ethan	22	13	59%		3	2	9	4	44%	2	2		1	
3	MEGHOMA Jayden	20	20	100%		3	2	6	5	83%	4	2	2		
9	OBOAVWODUO Justin	7	6	86%		1		1			1	1		1	
10	AMO-AMEYAW Sam	13	13	100%				5	5	100%	2	2		2	
14	DENNY Reiss	40	39	98%				14	13	92%				1	1

In Possession - Offers & Receptions



		Offer movement types						
# Player	Total Offers	In Front	In Between	Out to In	In to Out	In Behind	No Movement	Offers Received
1 SETFORD Tommy	10						10	4
2 ACHEAMPONG Josh-Kofi	20	7	2	4		2	5	7
5 SAMUEL Lakyle	3	1					2	
6 SAMUELS-SMITH Ishe	12	6					6	8
8 GOLDING Michael	104	11	50	6	7	22	8	19
11 NDALA Joel	81	7	4	8	2	30	30	29
15 JOHNSON Joe	23	4	1			6	12	12
16 LEWIS-SKELLY Myles	40	14	18		2	1	5	15
18 RIGG Chris	24	4	12	1		5	2	7
19 WARHURST Matty	33		9		1	23		6
20 NWANERI Ethan	18	1	3	2	1	7	4	7
3 MEGHOMA Jayden	11	2				6	3	5
9 OBOAVWODUO Justin	13			1		7	5	5
10 AMO-AMEYAW Sam	34	7	13	1	3	5	5	10
14 DENNY Reiss	15	9	4		1		1	9

In Possession - Distributions





#	Player	Passes Attempted	Passes Completed	Pass Completion %	Switches of Play	Crosses Attempted	Crosses Completed	Line Breaks Attempted	Line Breaks Completed	Line Break Completion %	Ball Progressions	Take Ons	Step Ins	Attempts at Goal	Goals
1	SHAKOURI Arsha	25	8	32%	0	0	0	16	3	18%	0	0	0	0	0
2	ANDARZ Nima	24	14	58%		5		18	8	44%	7	5	2		
3	NAFARI Hesam	15	8	53%				5	1	20%					
5	DARVISH AALI Erfan	9	5	56%				7	3	42%					
7	GHOLIZADEH Esmaeil	10	5	50%		1		5	3	60%	3	1	2	3	
8	RAZAGHINIA Amirmohammad	17	14	82%		1		5	3	60%	1	1			
9	BARAJEH Yaghoob	20	9	45%		1		15	6	40%	3	1	2		
16	ZAMANI Abolfazi	9	8	89%				2	2	100%				1	1
18	SADEGHI Mahan	15	10	67%				6	1	16%					
19	ZOLEIKHAEI Abolfazl	33	21	64%		1	1	16	10	62%	1		1		
21	MOREDI Abolfazi	8	5	62%		1								2	
4	HOMAEIFARD Alireza	3	3	100%							1		1		
10	TAHERI Kasra	3	1	33%							1	1			
14	SAADAVI Zargham														
15	ASKARI Mohammad	3	2	67%				2	1	50%	1	1		1	
17	GHANDIPOUR Reza														

In Possession - Offers & Receptions





			Offer movement types							
#	Player	Total Offers	In Front	In Between	Out to In	In to Out	In Behind	No Movement	Offers Received	
1	SHAKOURI Arsha	2						2	2	
2	ANDARZ Nima	13	1	1			2	9	3	
3	NAFARI Hesam	1						1		
5	DARVISH AALI Erfan	1						1		
7	GHOLIZADEH Esmaeil	15	4	5			5	1	7	
8	RAZAGHINIA Amirmohammad	5	3	2					4	
9	BARAJEH Yaghoob	3					2	1		
16	ZAMANI Abolfazi	11	3	5		2	1		2	
18	SADEGHI Mahan	5	1	1		1	1	1	4	
19	ZOLEIKHAEI Abolfazi	11	2		1	1	1	6	2	
21	MOREDI Abolfazi	5		1			3	1	4	
4	HOMAEIFARD Alireza	2		1		1				
10	TAHERI Kasra	2					2			
14	SAADAVI Zargham									
15	ASKARI Mohammad	2						2	1	
17	GHANDIPOUR Reza	1					1			

INDIVIDUAL DATA OUT OF POSSESSION





Out of Possession



#	Player	Tackles Made / Won	Blocks	Interceptions	Pressing Direct	Pressing Indirect	Duels Won - Aerial	Duels Won - Physical	Possession Contests won	Clearances	Loose Ball Receptions	Pushing On	Pushing On into Pressing	Possession Regains	Possession Interrupted
1	SETFORD Tommy	0 / 0	0	0	0	0	0	0	0	0	4	0	0	4	0
2	ACHEAMPONG Josh-Kofi	2 / 0	1	1	3	6	5		5	7	10	6	2	4	5
5	SAMUEL Lakyle		3	2			1		1	9	11	2		6	6
6	SAMUELS-SMITH Ishe	5 / 0	1	3	4		5		5	5	13	2	2	7	7
8	GOLDING Michael	3 / 0	2	1	5	14	2		2	1	9	15	7	1	1
11	NDALA Joel	4 / 0			2	2					6	2	2	1	
15	JOHNSON Joe	7 / 0	4		7	3	3		3	1	6	4	2	8	4
16	LEWIS-SKELLY Myles	3 / 0	1		6	6	1		1		4	4	2	2	
18	RIGG Chris	1/0	1		5	2	1		1	1	1	9	4	2	2
19	WARHURST Matty	2 / 0	2		1	8	5		5		3	10	4		1
20	NWANERI Ethan	2 / 0	1		1	9				1	6	8	5		1
3	MEGHOMA Jayden	2 / 0			2	3					2	2	2		
9	OBOAVWODUO Justin					1	1		2	2	1	3	1	2	1
10	AMO-AMEYAW Sam					1					5	2			
14	DENNY Reiss	3 / 0	2		3	2				1	2	6	2	3	2

Out of Possession





#	Player	Tackles Made / Won	Blocks	Interceptions	Pressing Direct	Pressing Indirect	Duels Won - Aerial	Duels Won - Physical	Possession Contests won	Clearances	Loose Ball Receptions	Pushing On	Pushing On into Pressing	Possession Regains	Possession Interrupted
1	SHAKOURI Arsha	0 / 0	0	0	0	0	0	0	0	0	0	0	0	10	0
2	ANDARZ Nima	12 / 0	6	2	12	23	1		4	7	7	31	19	7	10
3	NAFARI Hesam		3			5	1		1	5	1	3	1	7	4
5	DARVISH AALI Erfan	2/0	1		4	7				7	1	12	6	5	5
7	GHOLIZADEH Esmaeil	4 / 0	1	1	8	48	1		1	2	6	37	26	3	2
8	RAZAGHINIA Amirmohammad	8 / 0	5	2	13	26	1		1	4	4	24	15	6	6
9	BARAJEH Yaghoob	17 / 0		2	16	16	4		5	4	11	19	14	3	6
16	ZAMANI Abolfazi	5 / 0	4	1	7	7				6	7	19	4	3	6
18	SADEGHI Mahan	5 / 0		1	9	22					4	9	4		
19	ZOLEIKHAEI Abolfazi	1/0	1	1	3	10	2		3	7	9	27	6	2	5
21	MOREDI Abolfazi	1/0	1	1	2	24	4		4		3	12	9	1	1
4	HOMAEIFARD Alireza	2 / 0	1	1	1	2	1		1	2	1	6	1	4	3
10	TAHERI Kasra	2 / 0	1		4	17	1		1		1	12	10		
14	SAADAVI Zargham	1/0			3	2						6	2		
15	ASKARI Mohammad				1	4	1		1		1	3	2		
17	GHANDIPOUR Reza	1/0			2	10						11	8		

INDIVIDUAL DATA PHYSICAL





Physical Data



#	Player	Total Distance (m)	Zone 1: 0-7 km/h (m)	Zone 2: 7-15 km/h (m)	Zone 3: 15-20 km/h (m)	Zone 4: 20-25 km/h (m)	Zone 5: 25+ km/h (m)	High Speed Runs (Zone 4)	Sprints (Zone 5)	Top Speed (km/h)
1	SETFORD Tommy	5178.3	3356.6	1498.6	268.8	35.2	19.2	28.0	6.0	25.8
2	ACHEAMPONG Josh-Kofi	10578.5	3761.7	4694.7	1326.5	648.5	147.0	120.0	47.0	30.1
5	SAMUEL Lakyle	9338.5	3826.9	3633.6	1388.6	356.7	132.6	100.0	21.0	30.3
6	SAMUELS-SMITH Ishe	9492.0	4229.6	3326.0	1081.1	509.7	346.5	103.0	43.0	33.5
8	GOLDING Michael	11200.4	4005.3	5346.0	1478.5	370.7		117.0	31.0	26.1
11	NDALA Joel	9597.6	4618.4	3156.7	907.0	683.4	231.3	96.0	54.0	31.5
15	JOHNSON Joe	8584.5	2670.7	4067.4	1059.3	597.5	189.7	79.0	37.0	31.2
16	LEWIS-SKELLY Myles	7790.9	2887.3	3775.5	821.2	278.9	28.0	74.0	17.0	29.6
18	RIGG Chris	6908.4	2132.6	3281.5	904.3	534.0	56.0	81.0	31.0	30.3
19	WARHURST Matty	10021.0	4376.2	3869.1	1121.3	499.0	155.3	109.0	43.0	31.6
20	NWANERI Ethan	6073.3	2587.8	2371.6	737.3	270.9	105.1	64.0	19.0	31.7
3	MEGHOMA Jayden	2512.9	811.2	1189.1	262.1	183.4	67.1	28.0	12.0	32.2
9	OBOAVWODUO Justin	3730.5	1441.8	1558.6	354.0	314.9	61.2	30.0	17.0	29.2
10	AMO-AMEYAW Sam	2587.9	721.2	1291.9	345.7	194.1	34.9	33.0	12.0	28.4
14	DENNY Reiss	4172.3	1480.7	1799.9	573.7	213.2	104.7	46.0	15.0	29.3

Physical Data





#	Player	Total Distance (m)	Zone 1: 0-7 km/h (m)	Zone 2: 7-15 km/h (m)	Zone 3: 15-20 km/h (m)	Zone 4: 20-25 km/h (m)	Zone 5: 25+ km/h (m)	High Speed Runs (Zone 4)	Sprints (Zone 5)	Top Speed (km/h)
1	SHAKOURI Arsha	3977.8	3142.0	667.5	137.6	30.6		20.0	4.0	26.2
2	ANDARZ Nima	9134.4	3968.9	3525.9	1013.9	426.6	199.1	83.0	35.0	31.2
3	NAFARI Hesam	8323.4	4247.4	3227.0	626.8	223.1		55.0	16.0	28.4
5	DARVISH AALI Erfan	8173.3	4258.3	3269.3	447.1	167.6	30.2	40.0	15.0	29.1
7	GHOLIZADEH Esmaeil	10088.0	3341.2	4792.8	1188.4	505.4	259.3	95.0	39.0	32.4
8	RAZAGHINIA Amirmohammad	10451.0	3447.8	5025.9	1244.7	655.3	77.3	113.0	35.0	29.0
9	BARAJEH Yaghoob	10748.5	4140.3	4165.0	1257.6	812.6	373.0	108.0	62.0	31.1
16	ZAMANI Abolfazi	8902.0	2730.2	4145.7	1603.2	385.5	37.4	126.0	27.0	26.7
18	SADEGHI Mahan	6967.6	1844.3	3625.9	1090.4	379.0	27.9	81.0	23.0	27.6
19	ZOLEIKHAEI Abolfazi	9488.0	3687.0	3906.2	1217.3	484.8	191.7	101.0	39.0	30.7
21	MOREDI Abolfazi	8155.5	3217.3	3158.6	1158.1	486.1	135.4	102.0	36.0	31.2
4	HOMAEIFARD Alireza	2806.1	913.9	1420.2	298.6	173.4		33.0	10.0	25.6
10	TAHERI Kasra	4411.6	1669.3	1701.5	487.5	403.2	150.4	47.0	27.0	30.7
14	SAADAVI Zargham	1054.9	291.7	531.8	160.5	71.0		15.0	4.0	24.4
15	ASKARI Mohammad	2931.7	908.2	1462.6	406.9	142.5	11.7	30.0	10.0	26.9
17	GHANDIPOUR Reza	1177.8	362.2	419.2	195.0	130.7	70.5	11.0	8.0	30.4



