







France 3 - 0 Burkina Faso

Group E - Match 9 12 November 2023 16:00 Kick Off Jakarta International Stadium

POST MATCH SUMMARY REPORT

Match Summary - Teams

France

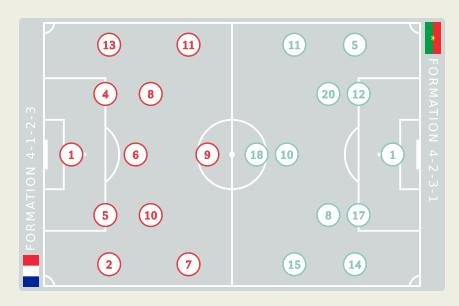
STARTING

- 2 1 GK ARGNEY Paul
- 2 DF TITI Yvann
- 4 DF MEUPIYOU Bastien
- 5 DF KAYI SANDA Joachim (C)
- Ø 6 MF FERRO Nolan ♣ 46¹
- 7 FW ISSOUFOU Yanis + 78'
- 8 MF BOUABRE Saimon
- 9 FW LAMBOURDE Mathis @ 49' 178'
- 10 MF BOUNEB Ismail + 78'
- (2) 11 FW GOMIS Tidiam (3 87' + 90'
- 2 13 DF SADI Aymen 92'

SUBSTITUTES

- 2 16 GK NIFLORE Mathys
- 21 GK VIEL Thimothe
- SANGUI Nhoa
- 2 12 DF ZAGUE Yoram 90'
- 14 MF SYLLA Fode 78°
- 2 15 DF TCHAPTCHET Arthur
- 2 17 FW DIALLO Tidiane 🔒 78'
- 18 FW BOUCHENNA Mohamed-Amine
- 19 FW TINCRES Joan 78' 81'
- 20 MF AMOUGOU Mathis 46'





Distribution in the Final Third



Burkina Faso



STARTING

- TRAORE Isidore GK 1
- TRAORE Junior DF 5
- OUATTARA Arouna MF 8 (2)
- ♣ **64**' (C) CAMARA Cheick MF 10 (
- **↓ 56'** BOUGMA Appolinaire FW 11
 - TRAORE Faycal DF 12
 - TRAORE Lassina DF 14
 - ₹ 74' SORE Idrissa MF 15
 - YAMEOGO Landry DF 17
 - ALIO Souleymane FW 18
 - OUEDRAOGO Emmanuel MF 20

SUBSTITUTES

(2)

- TRAORE Abdoulaye GK 16
- COMPAORE Amine GK 21 (2)
- TRAORE Hamzah DF 2
- ↑ 64' CAMARA Aboubacar FW 3
 - SOKONDOU Aly DF 4
 - BAH Balde MF 6
 - 🕇 **56**' CAMARA Ousmane FW 7 🙁
 - ↑ 74' DIARRA Jack FW 9
 - SAMBARE Abdoul MF 13 (2)
 - POUABIZAN Bougasse MF 19 (

Match Summary - Key Statistics









Possession

3 Goals 0 15 (9) Attempts at Goal (On Target) 10 (2) 477 (404) Total Passes (Complete) 226 (159) 85 % Pass Completion % 70 % 110 Completed Line Breaks 60	al
477 (404) Total Passes (Complete) 226 (159) 85 % Pass Completion % 70 %	
85 % Pass Completion % 70 %	2)
	59)
Completed Line Breaks 60	6
Defensive Line Breaks	
103 Receptions in the Final Third 61	
Crosses 11	
Ball Progressions 25	
Defensive Pressures Applied (Direct Pressures) 197 (57)	57)
Forced Turnovers 44	
Second Balls 72	
107.6 km Total Distance Covered 105.1 km	km
5.7 km Zone 4 - Low Speed Sprinting: 20-25 km/h 5.3 km	m



Phases of Play

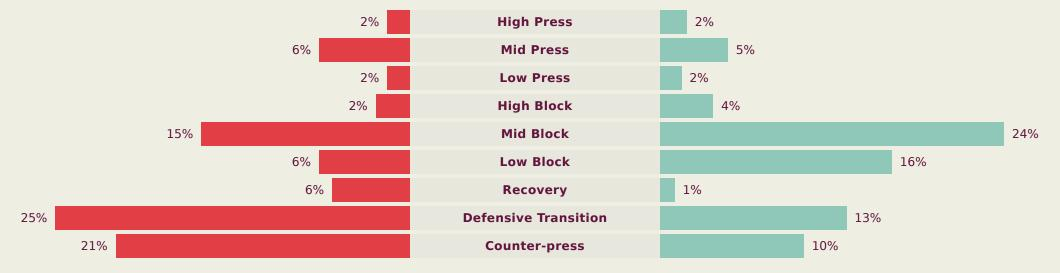




IN POSSESSION



OUT OF POSSESSION





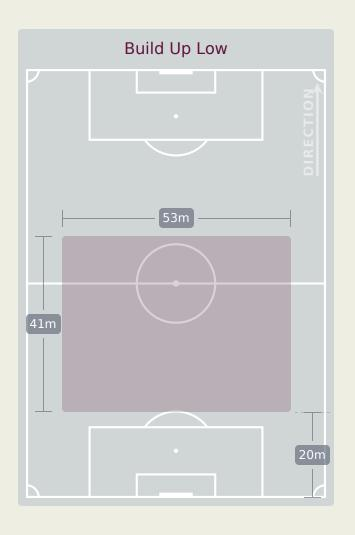
IN POSSESSION

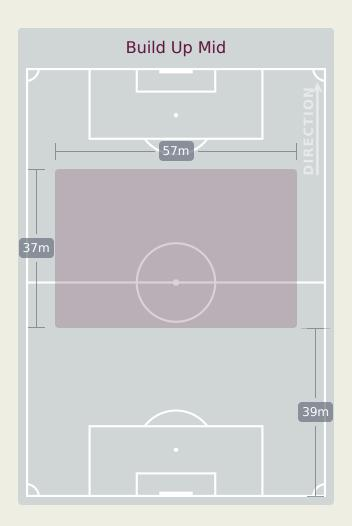


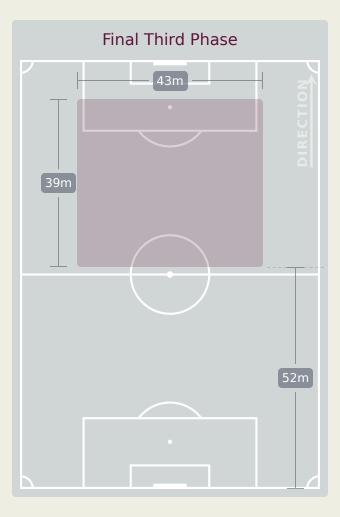


In Possession Line Height & Team Length



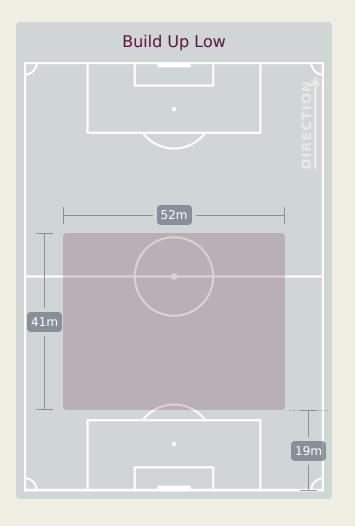


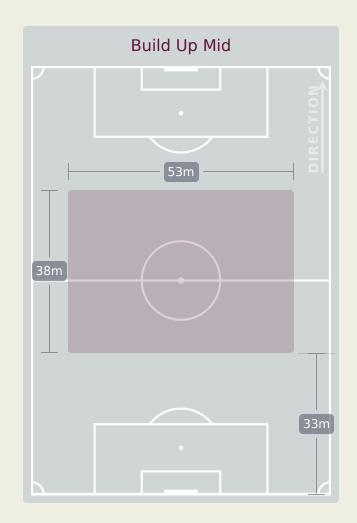


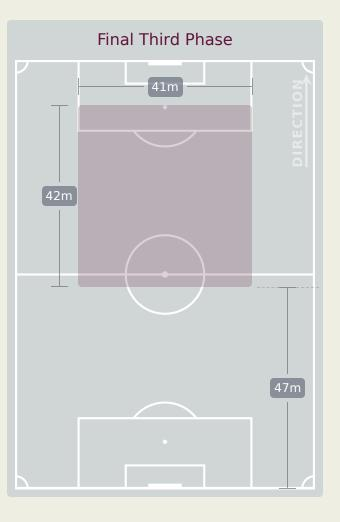


In Possession Line Height & Team Length









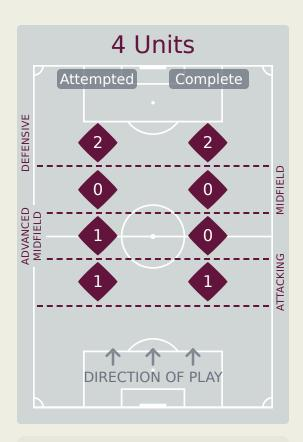


Attempted Line Breaks 149

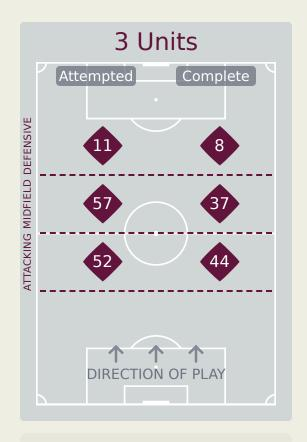




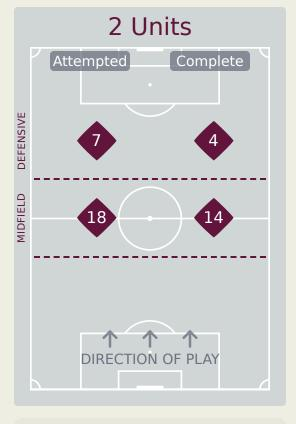








Attempted Line Breaks	120
Inside Shape	58
Outside Shape	62



Attempted Line Breaks	25
Inside Shape	15
Outside Shape	10



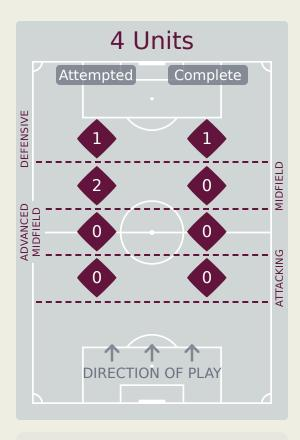
Attempted Line Breaks

112

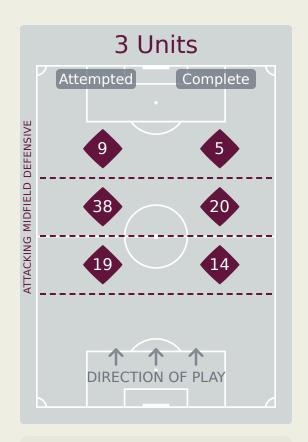




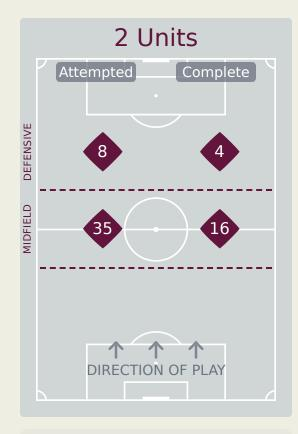




Attempted Line Breaks 3
Inside Shape 2
Outside Shape 1



Attempted Line Breaks 66
Inside Shape 44
Outside Shape 22



Attempted Line Breaks 43
Inside Shape 33
Outside Shape 10



						4 U	nits			3 Units		2 U	nits		Direction		D	istribution ⁻	Гуре
#	Player	Line Breaks Attempted	Line Breaks Completed	Line Break Completion %	Attacking Line	Attacking Midfield Line	Midfield Line	Defensive Line	Attacking Line	Midfield Line	Defensive Line	Midfield Line	Defensive Line	Through	Around	Over	Pass	Cross	Ball Progression
1	ARGNEY Paul	16	6	37%	1				5	8		2		2		14	16		
2	TITI Yvann	19	12	63%					9	4	1	4	1	5	9	5	18		1
4	MEUPIYOU Bastien	28	21	75%					18	6		3	1	11	8	9	27		1
5	KAYI SANDA Joachim	13	11	84%					8	5				4	3	6	13		
6	FERRO Nolan	4	4	100%					1	3				1	2	1	4		
7	ISSOUFOU Yanis	3	3	100%						2		1		1	1	1	2	1	
8	BOUABRE Saimon	13	11	84%				1		6	2	1	3	4	6	3	12	1	
9	LAMBOURDE Mathis	4	3	75%						2	1		1	2	1	1	3		1
10	BOUNEB Ismail	10	8	80%						4	2	3	1	6	3	1	7	1	2
11	GOMIS Tidiam	4	4	100%						2	2			1	3		4		
13	SADI Aymen	16	13	81%				1	8	5		2		2	7	7	15	1	
12	ZAGUE Yoram	3	2	66%						2	1				3		3		
14	SYLLA Fode	4	4	100%						3	1			1	3		3		1
17	DIALLO Tidiane	3	1	33%						2		1		1	1	1	3		
19	TINCRES Joan	1	1	100%							1				1		1		
20	AMOUGOU Mathis	8	6	75%		1			3	3		1		6	2		7		1





						4 U	nits			3 Units		2 (Inits		Direction		Distribution Type		
#	Player	Line Breaks Attempted	Line Breaks Completed	Line Break Completion %	Attacking Line	Attacking Midfield Line	Midfield Line	Defensive Line	Attacking Line	Midfield Line	Defensive Line	Midfield Line	Defensive Line	Through	Around	Over	Pass	Cross	Ball Progression
1	TRAORE Isidore	14	6	42%	0	0	0	1	3	4	0	6	0	0	0	14	14	0	0
5	TRAORE Junior	26	15	57%			1		7	8		8	2	2	8	16	23	1	2
8	OUATTARA Arouna	12	8	66%					2	3	2	5		3	2	7	10	1	1
10	CAMARA Cheick	5	2	40%						2	1	1	1	3	1	1	4		1
11	BOUGMA Appolinaire	5	3	60%			1			1	1	2		1	1	3	5		
12	TRAORE Faycal	5	3	60%					2	2		1			2	3	5		
14	TRAORE Lassina	14	7	50%					4	4	1	4	1	2	4	8	12		2
15	SORE Idrissa	7	3	42%						6	1			2	1	4	4	1	2
17	YAMEOGO Landry	9	4	44%					1	4		4		2	1	6	9		
18	ALIO Souleymane	1											1			1	1		
20	OUEDRAOGO Emmanuel	9	7	77%						4	1	2	2	4	3	2	9		
3	CAMARA Aboubacar	1										1			1		1		
7	CAMARA Ousmane	4	2	50%							2	1	1		3	1	3		1
9	DIARRA Jack																		

Passing Networks



#	Passes From ↓ to →	ARGNEY Paul	TITI Yvann	MEUPIYOU Bastien	KAYI SANDA Joachim	FERRO Nolan	ISSOUFOU Yanis	BOUABRE Saimon	LAMBOURDE Mathis	BOUNEB Ismail	GOMIS Tidiam	SADI Aymen	ZAGUE Yoram	SYLLA Fode	DIALLO Tidiane	TINCRES Joan	AMOUGOU Mathis
1	ARGNEY Paul		2	3	5	2			1								1
2	TITI Yvann	2		6	16	3	2	2	1	4			1	1			3
4	MEUPIYOU Bastien	6	3		16	2	1	8	2	1	7	13			1	1	3
5	KAYI SANDA Joachim	3	16	22		1	2	2	2	1	2	5			1		1
6	FERRO Nolan		2	2	2		1	2	1	2	2	3					
7	ISSOUFOU Yanis	1	4		1			3		5							
8	BOUABRE Saimon	1	1	4		1	2		1	3	7	6	4	4	2	1	
9	LAMBOURDE Mathis		2			1	2	1		2	1	1					
10	BOUNEB Ismail		6	1			7	5	2		2	1					1
11	GOMIS Tidiam			1	3		1	10	1	1		3					2
13	SADI Aymen	1		14	4	2		2	1	2	5		0		1	1	1
12	ZAGUE Yoram		2					1				0		3	1		
14	SYLLA Fode		1	1	1			5				1	4		0		1
17	DIALLO Tidiane							1				1		0		2	0
19	TINCRES Joan							3					1	2	1		0
20	AMOUGOU Mathis			2	1		1	1		3	2					1	

Top 5 Player to Player Passers								
Player	Passed To	% of Total Team Passes						
KAYI SANDA Joachim	MEUPIYOU Bastien	5.8%						
TITI Yvann	KAYI SANDA Joachim	4.2%						
MEUPIYOU Bastien	KAYI SANDA Joachim	4.2%						
KAYI SANDA Joachim	TITI Yvann	4.2%						
SADI Aymen	MEUPIYOU Bastien	3.7%						

Passing Networks

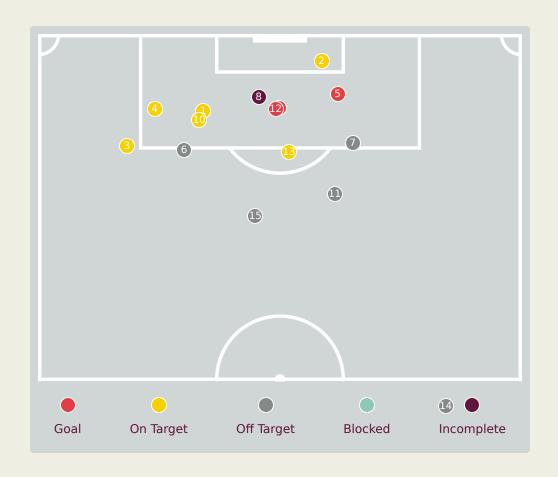


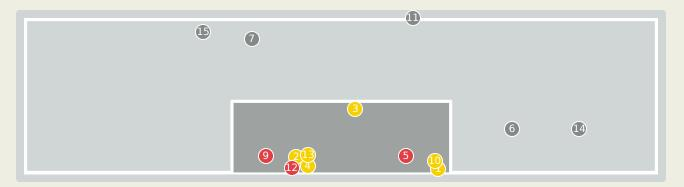


#	Passes From \downarrow to $ ightarrow$	TRAORE Isidore	TRAORE Junior	OUATTARA Arouna	CAMARA Cheick	BOUGMA Appolinaire	TRAORE Faycal	TRAORE Lassina	SORE Idrissa	YAMEOGO Landry	ALIO Souleymane	OUEDRAOGO Emmanuel	CAMARA Aboubacar	CAMARA Ousmane	DIARRA Jack
1	TRAORE Isidore		0			1	6	1	2	3		1		1	
5	TRAORE Junior	1		0		2	1					3		3	
8	OUATTARA Arouna				2	1	1	3	2	2	1	1	1	1	1
10	CAMARA Cheick		1	2		1		1	1			1			
11	BOUGMA Appolinaire		1		2		0				3	2			
12	TRAORE Faycal	1	4		1	0		0		2	1	1		3	
14	TRAORE Lassina	1		2			0		1	1	2		1		2
15	SORE Idrissa			1				2		0	2		1		
17	YAMEOGO Landry		1	1				3	1		0	1	1	1	
18	ALIO Souleymane											4	0	3	
20	OUEDRAOGO Emmanuel		2	4	1	2	3		1	2	1		1	1	1
3	CAMARA Aboubacar			1							1			0	1
7	CAMARA Ousmane		4	1			1				1	3	0		0
9	DIARRA Jack			1								1		0	

Top 5 Player to Player Passers								
Player	Passed To	% of Total Team Passes						
TRAORE Isidore	TRAORE Faycal	4.4%						
TRAORE Faycal	TRAORE Junior	3%						
ALIO Souleymane	OUEDRAOGO Emmanuel	3%						
OUEDRAOGO Emmanuel	OUATTARA Arouna	3%						
CAMARA Ousmane	TRAORE Junior	3%						





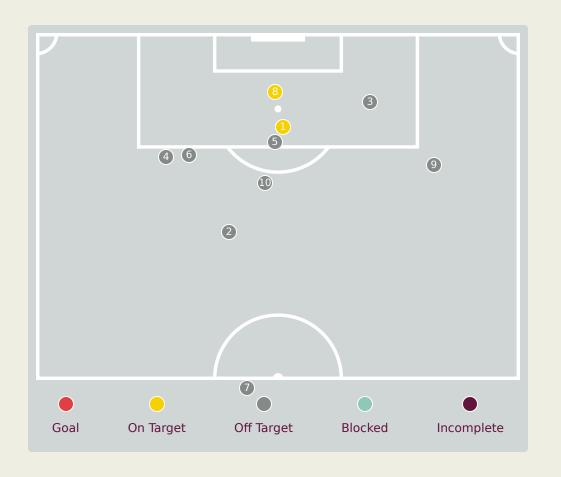



Key	Outcome	Shots
•	Goals	3
•	On Target	6
•	Off Target	5
	Blocked	0
•	Incomplete	1



Time	Player	Outcome	Body Part	Delivery Type
14	11 GOMIS Tidiam	On Target - Saved	Left Foot	Pass
14	7 ISSOUFOU Yanis	On Target - Saved	Left Foot	Other
44	11 GOMIS Tidiam	On Target - Saved	Right Foot	Pass
46	11 GOMIS Tidiam	On Target - Saved	Right Foot	Pass
48	9 LAMBOURDE Mathis	On Target - Goal	Left Foot	Loose Ball
51	20 AMOUGOU Mathis	Off Target	Right Foot	Pass
62	2 TITI Yvann	Off Target	Left Foot	Pass
74	11 GOMIS Tidiam	Incomplete - Player On Ball Error	Head	Corner
80	19 TINCRES Joan	On Target - Goal	Right Foot	Penalty
83	19 TINCRES Joan	On Target - Goal Prevented	Left Foot	Ball Progression
85	14 SYLLA Fode	Off Target	Right Foot	Loose Ball
86	11 GOMIS Tidiam	On Target - Goal	Right Foot	Penalty
88	17 DIALLO Tidiane	On Target - Saved	Right Foot	Pass
90	8 BOUABRE Saimon	Off Target - Saved	Right Foot	Loose Ball
94	8 BOUABRE Saimon	Off Target	Right Foot	Pass







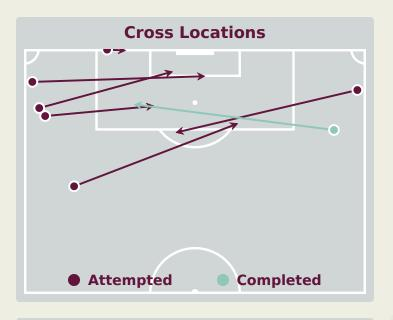
Key	Outcome	Shots
	Goals	0
•	On Target	2
•	Off Target	8
	Blocked	0
•	Incomplete	0

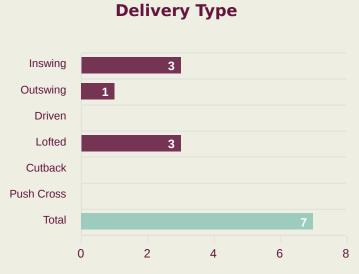


Time	Player	Outcome	Body Part	Delivery Type
8	18 ALIO Souleymane	On Target - Saved	Left Foot	Loose Ball
22	10 CAMARA Cheick	Off Target	Left Foot	Other
23	11 BOUGMA Appolinaire	Off Target	Left Foot	Pass
26	15 SORE Idrissa	Off Target	Left Foot	Loose Ball
33	10 CAMARA Cheick	Deflected Off Target - Defensive Event	Right Foot	Pass
34	20 OUEDRAOGO Emmanuel	Off Target	Left Foot	Pass
46	8 OUATTARA Arouna	Off Target	Right Foot	Loose Ball
71	18 ALIO Souleymane	On Target - Saved	Head	Cross
92	20 OUEDRAOGO Emmanuel	Off Target	Left Foot	Freekick
96	20 OUEDRAOGO Emmanuel	Off Target	Left Foot	Pass

Crosses (Open Play)





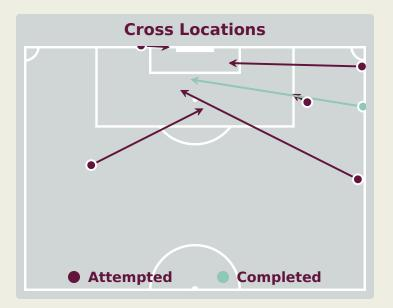


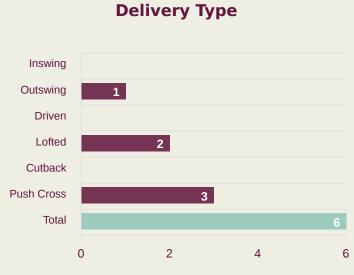




#	Player	Inswing	Outswing	Driven	Lofted	Cutback	Push Cross	Total Attempted
1	ARGNEY Paul	0	0	0	0	0	0	0
2	TITI Yvann							
4	MEUPIYOU Bastien							
5	KAYI SANDA Joachim							
6	FERRO Nolan							
7	ISSOUFOU Yanis	1			1			2
8	BOUABRE Saimon	1						1
9	LAMBOURDE Mathis				1			1
10	BOUNEB Ismail							
11	GOMIS Tidiam		1					1
13	SADI Aymen	1			1			2
12	ZAGUE Yoram							
14	SYLLA Fode							
17	DIALLO Tidiane							
19	TINCRES Joan							
20	AMOUGOU Mathis							

Crosses (Open Play)









Burkina Faso



#	Player	Inswing	Outswing	Driven	Lofted	Cutback	Push Cross	Total Attempted
1	TRAORE Isidore	0	0	0	0	0	0	0
5	TRAORE Junior				1		2	3
8	OUATTARA Arouna				1			1
10	CAMARA Cheick							
11	BOUGMA Appolinaire							
12	TRAORE Faycal							
14	TRAORE Lassina							
15	SORE Idrissa		1					1
17	YAMEOGO Landry							
18	ALIO Souleymane							
20	OUEDRAOGO Emmanuel							
3	CAMARA Aboubacar							
7	CAMARA Ousmane							
9	DIARRA Jack						1	1

Offering to Receive

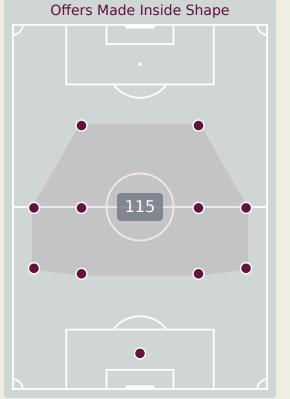


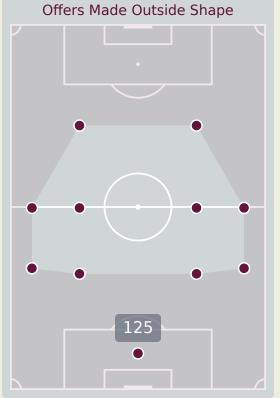












#	Player	Offers Made	Offers Received	% Made & Received
1	ARGNEY Paul	4	0	0%
2	TITI Yvann	14	8	57.1%
4	MEUPIYOU Bastien	5	3	60%
5	KAYI SANDA Joachim	11	6	54.5%
6	FERRO Nolan	9	4	44.4%
7	ISSOUFOU Yanis	13	8	61.5%
8	BOUABRE Saimon	40	19	47.5%
9	LAMBOURDE Mathis	22	6	27.3%
10	BOUNEB Ismail	32	12	37.5%
11	GOMIS Tidiam	33	14	42.4%
13	SADI Aymen	4	1	25%
12	ZAGUE Yoram	5	4	80%
14	SYLLA Fode	14	6	42.9%
17	DIALLO Tidiane	9	5	55.6%
19	TINCRES Joan	12	4	33.3%
20	AMOUGOU Mathis	13	4	30.8%



116

Offers Made in Middle Third



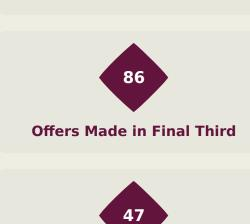
Offering to Receive

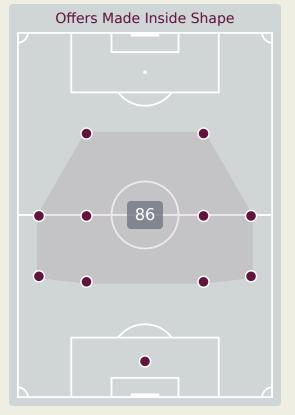


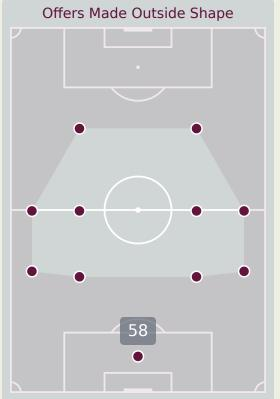












#	Player	Offers Made	Offers Received	% Made & Received
1	TRAORE Isidore	4	3	75%
5	TRAORE Junior	8	2	25%
8	OUATTARA Arouna	7	0	0%
10	CAMARA Cheick	31	4	12.9%
11	BOUGMA Appolinaire	10	4	40%
12	TRAORE Faycal	1	1	100%
14	TRAORE Lassina	15	4	26.7%
15	SORE Idrissa	6	1	16.7%
17	YAMEOGO Landry	3	1	33.3%
18	ALIO Souleymane	32	6	18.8%
20	OUEDRAOGO Emmanuel	5	4	80%
3	CAMARA Aboubacar	12	2	16.7%
7	CAMARA Ousmane	6	5	83.3%
9	DIARRA Jack	4	2	50%



Offers Made in Middle Third

Movement to Receive



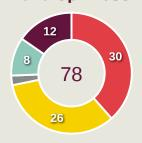
Movement Types by Phase



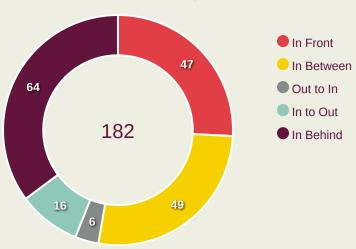
Progression Phase



Build Up Phase

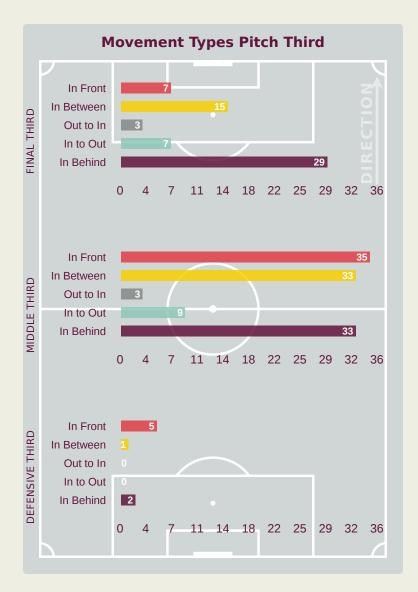


All Movement Types



Top Ranked Players

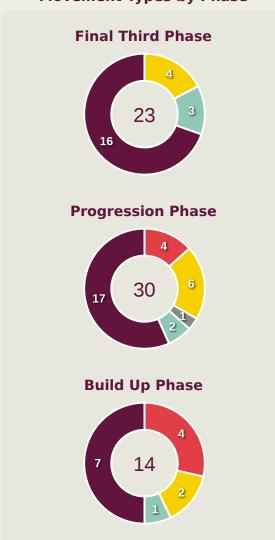
Туре	Player	Movements
In Front	8 BOUABRE Saimon	10
In Between	8 BOUABRE Saimon	15
Out to In	11 GOMIS Tidiam	3
In to Out	10 BOUNEB Ismail	5
In Behind	9 LAMBOURDE Mathis	11



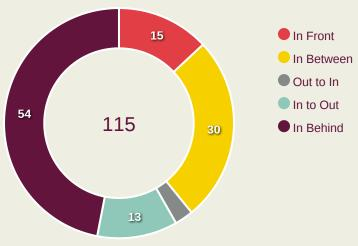
Movement to Receive

Burkina Faso

Movement Types by Phase

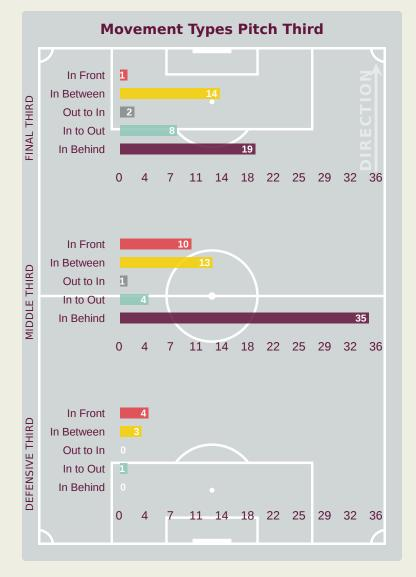






Top Ranked Players

Туре	Player	Movements
In Front	5 TRAORE Junior	3
In Between	10 CAMARA Cheick	11
Out to In	11 BOUGMA Appolinaire	2
In to Out	10 CAMARA Cheick	8
In Behind	18 ALIO Souleymane	18





OUT OF POSSESSION





Defensive Actions





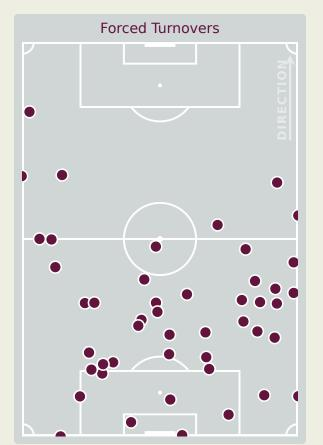


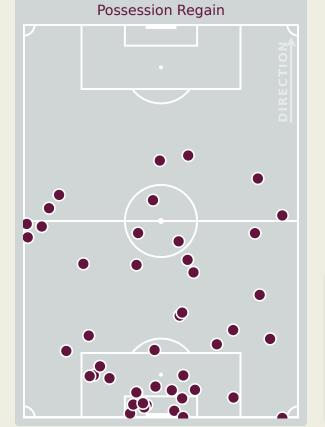


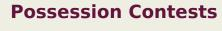


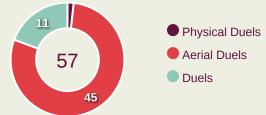












Most Possession Regains

ARGNEY Paul GOALKEEPER

#	Player	Total Possession Regains
1	ARGNEY Paul	12
2	TITI Yvann	3
4	MEUPIYOU Bastien	6
5	KAYI SANDA Joachim	7
6	FERRO Nolan	6
7	ISSOUFOU Yanis	1
8	BOUABRE Saimon	2
9	LAMBOURDE Mathis	
10	BOUNEB Ismail	1
11	GOMIS Tidiam	
13	SADI Aymen	7
12	ZAGUE Yoram	
14	SYLLA Fode	3
17	DIALLO Tidiane	
19	TINCRES Joan	
20	AMOUGOU Mathis	3

Defensive Actions







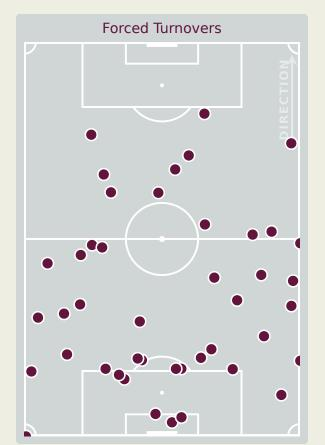


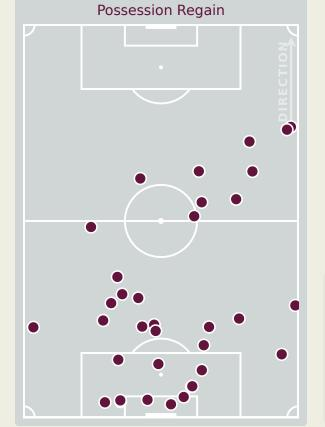


Burkina Faso

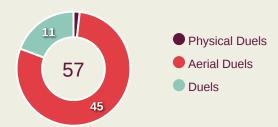


Blocks





Possession Contests



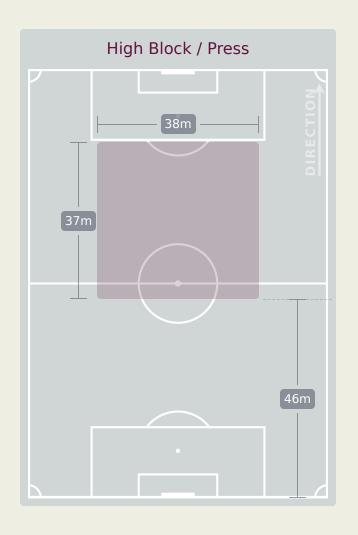
Most Possession Regains

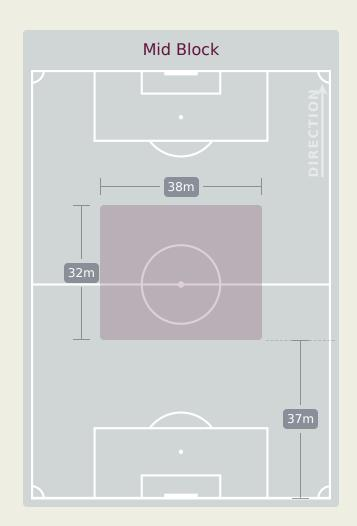
10
TRAORE Isidore
GOALKEEPER

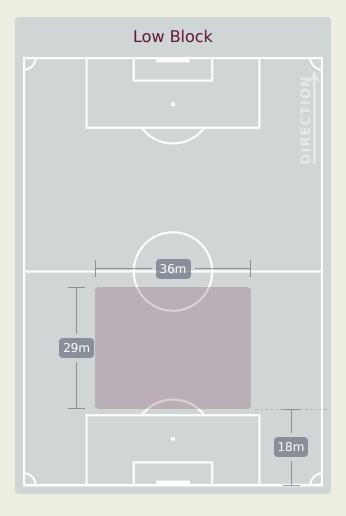
#	Player	Total Possession Regains
1	TRAORE Isidore	10
5	TRAORE Junior	4
8	OUATTARA Arouna	1
10	CAMARA Cheick	2
11	BOUGMA Appolinaire	
12	TRAORE Faycal	4
14	TRAORE Lassina	4
15	SORE Idrissa	1
17	YAMEOGO Landry	5
18	ALIO Souleymane	2
20	OUEDRAOGO Emmanuel	5
3	CAMARA Aboubacar	2
7	CAMARA Ousmane	
9	DIARRA Jack	

Defensive Line Height & Team Length



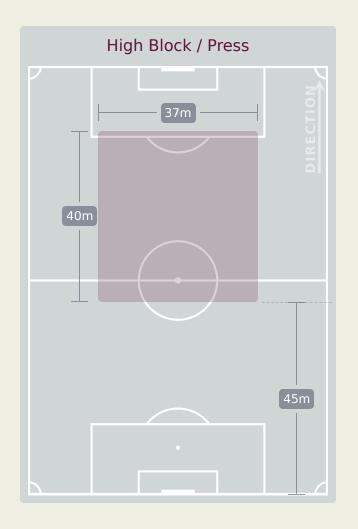


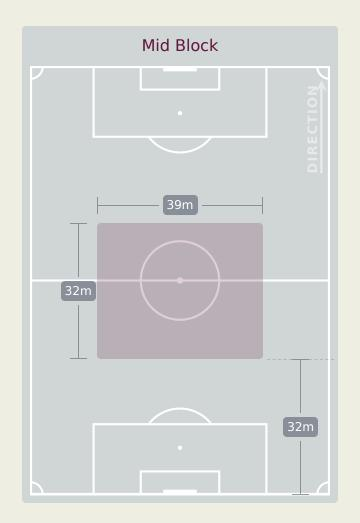


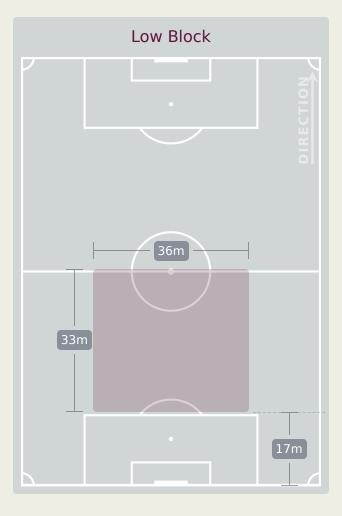


Defensive Line Height & Team Length









Defensive Pressure







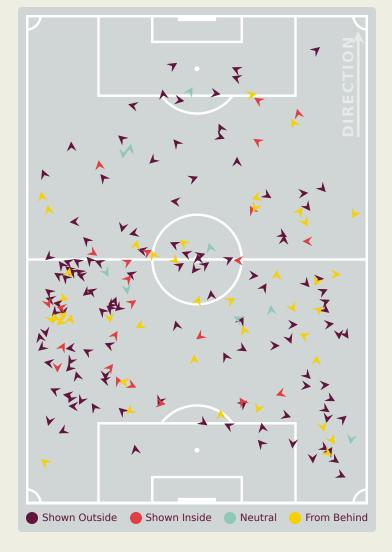






Burkina Faso







GOALKEEPING





Goalkeeping Involvement



France GK Involvement Timeline

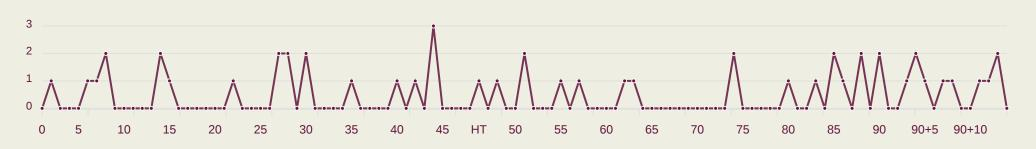






Burkina Faso

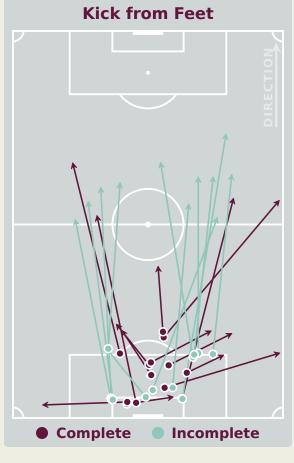
Burkina Faso GK Involvement Timeline

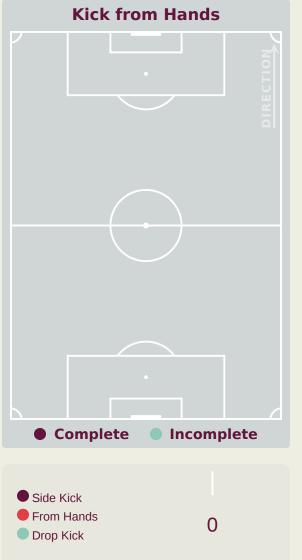


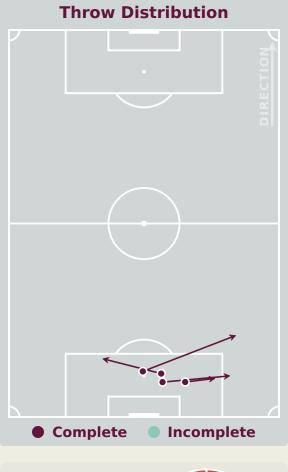


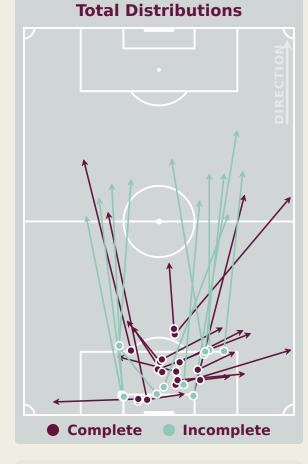
Goalkeeping Distribution













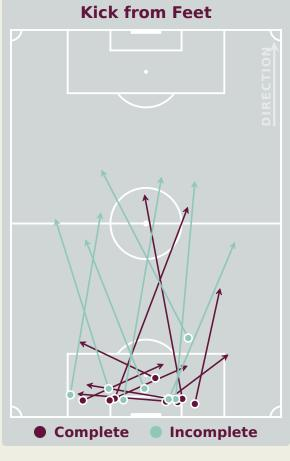


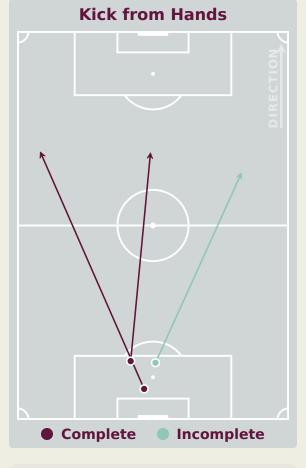


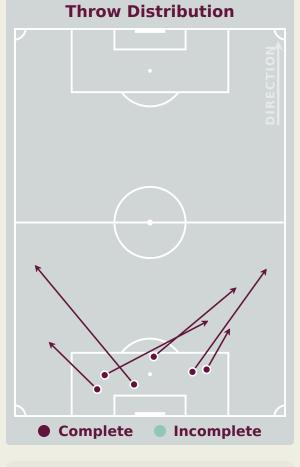


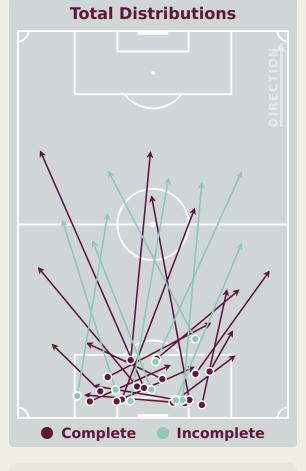
Goalkeeping Distribution













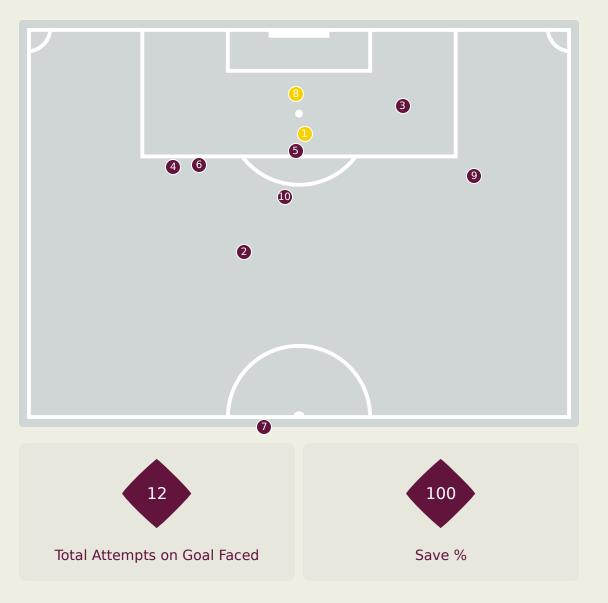


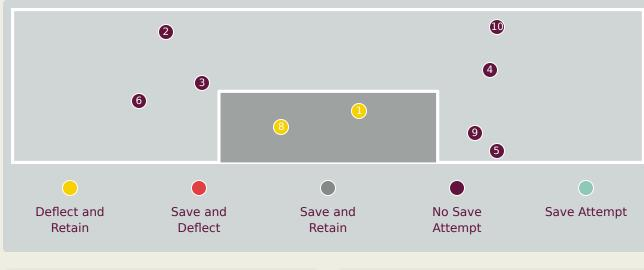


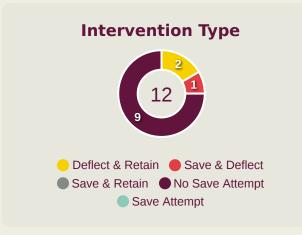


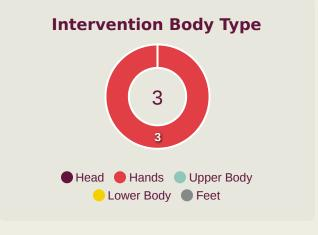
Goal Prevention







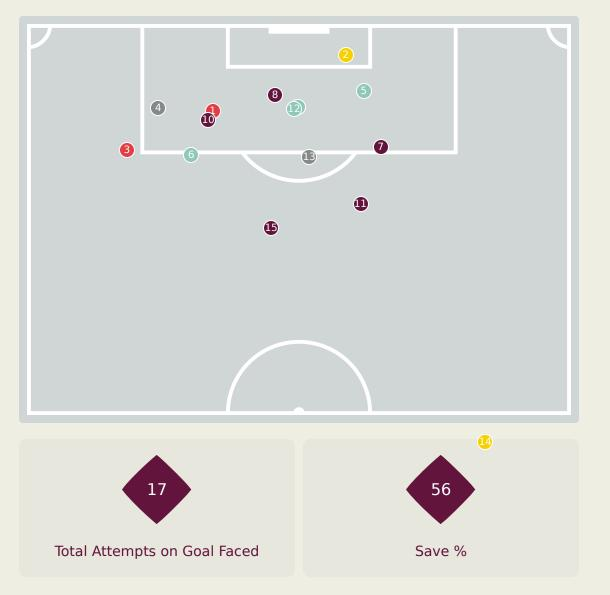


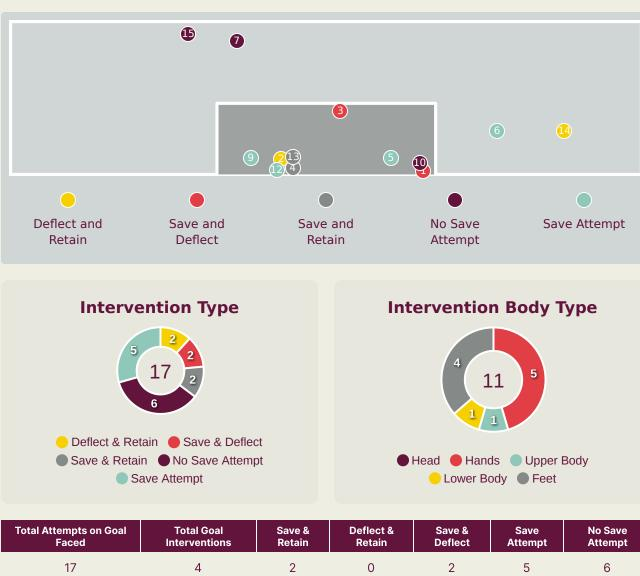


Total Attempts on Goal	Total Goal	Save &	Deflect &	Save &	Save	No Save
Faced	Interventions	Retain	Retain	Deflect	Attempt	Attempt
12	1	0	0	1	0	9

Goal Prevention



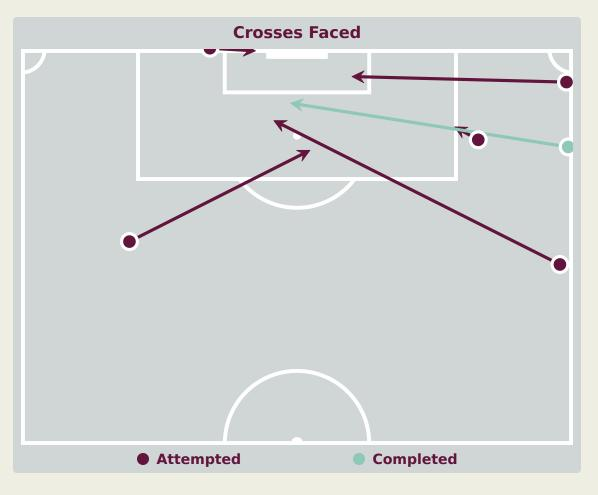




Aerial Control





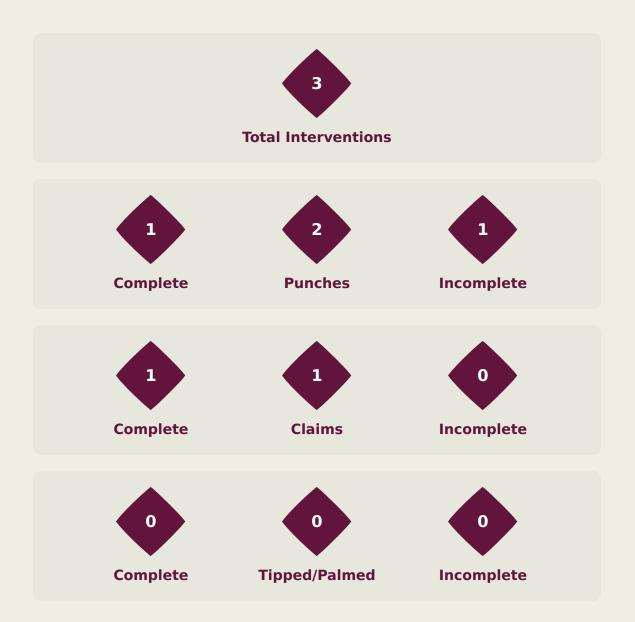


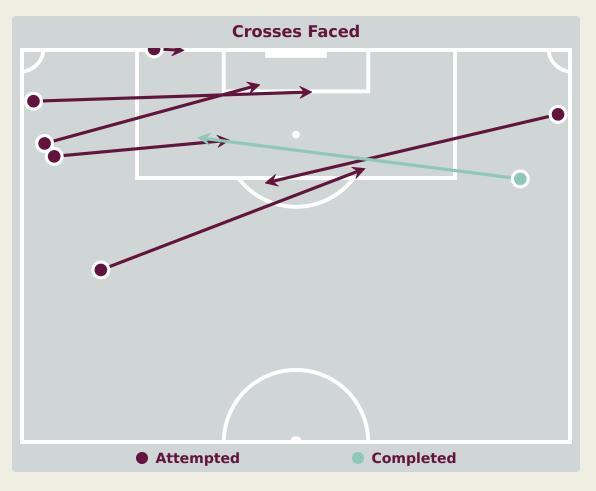
Delivery Types Faced

Total	In Swing	Out Swing	Driven	Lofted	Cutback	Push
11	5	1		2		3

Aerial Control







Delivery Types Faced

Total	In Swing	Out Swing	Driven	Lofted	Cutback	Push
11	4	4		3		



SET PLAYS





Set Plays - Corners















Corners - First Contact				
			R	
	France	Burkina Fa	so	

Delivery Type	From Left Side	From Right Side	Total
Direct to Area	2	1	3
Short	3	2	5
Edge of Penalty Area		1	1

Delivery Style	Total
Inswing	1
Outswing	2
Driven	

Free Kicks		
Туре	Total	
Direct	12	
Direct (on target)		
Direct (off target)		
Indirect	3	

First Contacts on France Crosses





Top 5 Player First Contacts				
Player	Team	Total		
BOUABRE Saimon	France	2		
TRAORE Isidore	Burkina Faso	2		
TRAORE Lassina	Burkina Faso	2		
TITI Yvann	France	1		
GOMIS Tidiam	France	1		

Set Plays - Corners





41	
Total Set Plays	









Corners - First Contact				
	R R R			
•	Burkina Faso France			

Delivery Type	From Left Side	From Right Side	Total
Direct to Area	0	5	5
Short			
Edge of Penalty Area			

Delivery Style	Total
Inswing	5
Outswing	
Driven	

Free Kicks		
Туре	Total	
Direct	8	
Direct (on target)		
Direct (off target)	1	
Indirect	2	

First Contacts on Burkina Faso Crosses





Top 5 Player First Contacts				
Player	Team	Total		
ARGNEY Paul	France	2		
KAYI SANDA Joachim	France	1		
FERRO Nolan	France	1		
SADI Aymen	France	1		

INDIVIDUAL DATA IN POSSESSION





In Possession - Distributions



#	Player	Passes Attempted	Passes Completed	Pass Completion %	Switches of Play	Crosses Attempted	Crosses Completed	Line Breaks Attempted	Line Breaks Completed	Line Break Completion %	Ball Progressions	Take Ons	Step Ins	Attempts at Goal	Goals
1	ARGNEY Paul	29	17	59%	0	0	0	16	6	37%	0	0	0	0	0
2	TITI Yvann	60	51	85%				19	12	63%	3		3	1	
4	MEUPIYOU Bastien	75	66	88%				28	21	75%	1		1		
5	KAYI SANDA Joachim	61	58	95%				13	11	84%					
6	FERRO Nolan	17	17	100%				4	4	100%					
7	ISSOUFOU Yanis	18	14	78%		5	2	3	3	100%	3	3		1	
8	BOUABRE Saimon	46	38	83%		1		13	11	84%	5	4	1	2	
9	LAMBOURDE Mathis	14	10	71%		1		4	3	75%	1		1	1	1
10	BOUNEB Ismail	31	25	81%		1		10	8	80%	2		2		
11	GOMIS Tidiam	25	22	88%		1		4	4	100%	8	3	5	5	1
13	SADI Aymen	48	43	90%		2		16	13	81%					
12	ZAGUE Yoram	9	7	78%				3	2	66%	1		1		
14	SYLLA Fode	15	14	93%				4	4	100%	1		1	1	
17	DIALLO Tidiane	8	4	50%				3	1	33%	1	1		1	
19	TINCRES Joan	7	7	100%				1	1	100%	1		1	2	1
20	AMOUGOU Mathis	14	11	79%				8	6	75%	3	1	2	1	

In Possession - Offers & Receptions



				Offer move	ment types			
# Player	Total Offers	In Front	In Between	Out to In	In to Out	In Behind	No Movement	Offers Received
1 ARGNEY Paul	4						4	
2 TITI Yvann	14	5		1		1	7	8
4 MEUPIYOU Bastien	5					1	4	3
5 KAYI SANDA Joachim	11	2					9	6
6 FERRO Nolan	9	2	5			1	1	4
7 ISSOUFOU Yanis	13					10	3	8
8 BOUABRE Saimon	40	10	15	1	4	8	2	19
9 LAMBOURDE Mathis	22	1	8		1	11	1	6
10 BOUNEB Ismail	32	10	10	1	5	5	1	12
11 GOMIS Tidiam	33	3	1	3	1	11	14	14
13 SADI Aymen	4	1			1		2	1
12 ZAGUE Yoram	5					3	2	4
14 SYLLA Fode	14	4	4		2	1	3	6
17 DIALLO Tidiane	9				1	4	4	5
19 TINCRES Joan	12		2		1	8	1	4
20 AMOUGOU Mathis	13	9	4					4

In Possession - Distributions





#	Player	Passes Attempted	Passes Completed	Pass Completion %	Switches of Play	Crosses Attempted	Crosses Completed	Line Breaks Attempted	Line Breaks Completed	Line Break Completion %	Ball Progressions	Take Ons	Step Ins	Attempts at Goal	Goals
1	TRAORE Isidore	25	17	68%	0	0	0	14	6	42%	0	0	0	0	0
5	TRAORE Junior	35	22	63%		3	1	26	15	57%	2	1	1		
8	OUATTARA Arouna	21	16	76%		1		12	8	66%	2	1	1	1	
10	CAMARA Cheick	10	7	70%				5	2	40%	2	2		2	
11	BOUGMA Appolinaire	10	8	80%				5	3	60%				1	
12	TRAORE Faycal	16	13	81%				5	3	60%					
14	TRAORE Lassina	23	17	74%				14	7	50%	6	2	4		
15	SORE Idrissa	10	7	70%		5		7	3	42%	4	2	2	1	
17	YAMEOGO Landry	17	10	59%				9	4	44%					
18	ALIO Souleymane	10	7	70%				1			4	2	2	2	
20	OUEDRAOGO Emmanuel	26	20	77%				9	7	77%	1		1	3	
3	CAMARA Aboubacar	4	3	75%				1			2	1	1		
7	CAMARA Ousmane	14	10	71%		1		4	2	50%	2		2		
9	DIARRA Jack	5	2	40%		1									

In Possession - Offers & Receptions



				Offer move	ment types			
# Player	Total Offers	In Front	In Between	Out to In	In to Out	In Behind	No Movement	Offers Received
1 TRAORE Isido	e 4						4	3
5 TRAORE Junio	. 8	3				4	1	2
8 OUATTARA Ar	ouna 7	2	1			1	3	
10 CAMARA Che	ck 31	2	11		8	9	1	4
11 BOUGMA App	olinaire 10		1	2		2	5	4
12 TRAORE Fayor	1						1	1
14 TRAORE Lassi	na 15	3	2	1	1	5	3	4
15 SORE Idrissa	6				1	4	1	1
17 YAMEOGO La	dry 3						3	1
18 ALIO Souleym	ne 32	1	8		2	18	3	6
20 OUEDRAOGO	immanuel 5	1	3		1			4
3 CAMARA Abo	bacar 12	1	3			8		2
7 CAMARA Ous	nane 6		1			1	4	5
9 DIARRA Jack	4	2				2		2

INDIVIDUAL DATA OUT OF POSSESSION





Out of Possession



#	Player	Tackles Made / Won	Blocks	Interceptions	Pressing Direct	Pressing Indirect	Duels Won - Aerial	Duels Won - Physical	Possession Contests won	Clearances	Loose Ball Receptions	Pushing On	Pushing On into Pressing	Possession Regains	Possession Interrupted
1	ARGNEY Paul	0 / 0	0	0	0	0	0	0	0	1	1	0	0	12	1
2	TITI Yvann	3 / 0	5		1		5		7	1	10	10		3	5
4	MEUPIYOU Bastien	6 / 0	2	3	7	6	1		1	6	11	13	2	6	7
5	KAYI SANDA Joachim	6 / 0	3	1	7	3	1		2	7	3	11	3	7	9
6	FERRO Nolan	5 / 0	3		7	9	3		3	4	6	11		6	4
7	ISSOUFOU Yanis	2/0			6	5	2		2		3	6	4	1	1
8	BOUABRE Saimon	5 / 0			7	9				2	10	3		2	3
9	LAMBOURDE Mathis		1			10	2		2		3	7	4		
10	BOUNEB Ismail	1/0		1	7	5		1	1	1	4	5	1	1	2
11	GOMIS Tidiam				2	9	2		3			10	6		
13	SADI Aymen	4 / 0	6	1	4	3	2		2	8	7	8	2	7	6
12	ZAGUE Yoram	1/0			2	3				2		6	3		1
14	SYLLA Fode	7 / 0		1	4	2					3	1	1	3	2
17	DIALLO Tidiane					2	1		1		2	1	1		
19	TINCRES Joan	1/0	1		2						2				1
20	AMOUGOU Mathis	4 / 0			1	5	1		1	3	5	3		3	3

Out of Possession





#	Player	Tackles Made / Won	Blocks	Interceptions	Pressing Direct	Pressing Indirect	Duels Won - Aerial	Duels Won - Physical	Possession Contests won	Clearances	Loose Ball Receptions	Pushing On	Pushing On into Pressing	Possession Regains	Possession Interrupted
1	TRAORE Isidore	1 / 0	0	0	0	0	0	0	0	0	1	0	0	10	0
5	TRAORE Junior	6 / 0	2	1	6	19				6	5	19	9	4	4
8	OUATTARA Arouna	7 / 0	3	1	8	17	3		4	3	10	52	8	1	3
10	CAMARA Cheick	6 / 0	1		7	18	2		2		7	11	8	2	1
11	BOUGMA Appolinaire	3 / 0	2	1	4	2	1		2		4	11	3		1
12	TRAORE Faycal	2 / 0	2		6	6	1		1	5	1	10	2	4	4
14	TRAORE Lassina	5 / 0	2	1	4	14	8		8	9	7	32	12	4	8
15	SORE Idrissa	3 / 0	1		2	26			1		6	25	18	1	2
17	YAMEOGO Landry	4 / 0	1		2	6	3		4	14	6	12	4	5	9
18	ALIO Souleymane	2 / 0	1		1	20	3		5		4	10	3	2	
20	OUEDRAOGO Emmanuel	13 / 0	3	1	14	1	2		3	1	8	5	3	5	3
3	CAMARA Aboubacar	3 / 0	1	1	3	4	1		1		1	4	2	2	1
7	CAMARA Ousmane	1/0										1			1
9	DIARRA Jack		1			7					2	5	5		1

INDIVIDUAL DATA PHYSICAL





Physical Data



#	Player	Total Distance (m)	Zone 1: 0-7 km/h (m)	Zone 2: 7-15 km/h (m)	Zone 3: 15-20 km/h (m)	Zone 4: 20-25 km/h (m)	Zone 5: 25+ km/h (m)	High Speed Runs (Zone 4)	Sprints (Zone 5)	Top Speed (km/h)
1	ARGNEY Paul	5334.8	4238.0	1007.7	88.6					19.4
2	TITI Yvann	9259.0	4199.0	3356.4	1110.2	512.0	82.4	101.0	39.0	30.2
4	MEUPIYOU Bastien	9529.0	5029.4	3144.6	791.9	356.4	207.7	75.0	36.0	33.3
5	KAYI SANDA Joachim	9373.3	3995.9	4050.2	811.7	423.7	91.9	72.0	30.0	31.6
6	FERRO Nolan	5581.9	1752.1	2870.8	616.2	306.4	35.7	57.0	19.0	30.5
7	ISSOUFOU Yanis	8384.0	3353.6	3196.0	953.3	501.4	379.8	96.0	43.0	33.1
8	BOUABRE Saimon	10426.4	4284.2	4016.2	1483.7	598.5	43.8	125.0	38.0	29.5
9	LAMBOURDE Mathis	7320.9	3054.3	3197.8	671.3	330.2	67.4	58.0	25.0	29.1
10	BOUNEB Ismail	9270.4	2830.3	4998.6	977.1	382.9	82.5	80.0	26.0	32.0
11	GOMIS Tidiam	8430.3	4076.9	2777.8	787.4	574.9	213.3	73.0	48.0	29.6
13	SADI Aymen	9596.2	4341.3	3765.5	905.9	444.3	139.1	92.0	38.0	31.8
12	ZAGUE Yoram	1804.0	555.6	675.4	184.9	213.6	174.4	20.0	19.0	30.9
14	SYLLA Fode	2751.2	1047.4	1073.5	349.4	232.8	47.9	31.0	19.0	30.0
17	DIALLO Tidiane	2602.4	878.1	1017.8	291.7	292.8	122.1	31.0	21.0	30.3
19	TINCRES Joan	2659.8	875.3	1036.0	442.9	276.9	28.7	37.0	18.0	28.9
20	AMOUGOU Mathis	5266.0	1940.0	2384.4	608.8	294.4	37.9	51.0	23.0	28.9

Physical Data





#	Player	Total Distance (m)	Zone 1: 0-7 km/h (m)	Zone 2: 7-15 km/h (m)	Zone 3: 15-20 km/h (m)	Zone 4: 20-25 km/h (m)	Zone 5: 25+ km/h (m)	High Speed Runs (Zone 4)	Sprints (Zone 5)	Top Speed (km/h)
1	TRAORE Isidore	4414.8	3631.2	679.9	76.4	27.4		11.0	3.0	24.2
5	TRAORE Junior	9786.4	3739.4	4558.5	876.9	490.3	121.4	84.0	43.0	29.7
8	OUATTARA Arouna	10671.3	3823.5	5075.3	1243.2	388.4	140.9	102.0	32.0	31.9
10	CAMARA Cheick	7688.3	2707.8	3431.3	1031.8	452.8	64.6	91.0	37.0	29.4
11	BOUGMA Appolinaire	6479.3	2127.8	2617.6	1106.7	478.2	149.0	102.0	34.0	32.1
12	TRAORE Faycal	8987.2	3919.3	3877.1	738.8	401.7	49.4	74.0	25.0	29.6
14	TRAORE Lassina	10454.4	3652.8	4808.0	1125.9	585.4	281.2	113.0	41.0	33.3
15	SORE Idrissa	8804.9	2659.1	3952.5	1348.9	675.3	169.9	111.0	52.0	32.4
17	YAMEOGO Landry	8554.3	4259.2	3319.9	716.9	213.9	44.5	62.0	21.0	29.8
18	ALIO Souleymane	9515.5	4274.3	3328.5	1033.4	554.8	323.5	103.0	50.0	34.0
20	OUEDRAOGO Emmanuel	9566.8	3424.9	4450.5	1189.2	404.7	96.6	112.0	31.0	29.6
3	CAMARA Aboubacar	3620.9	1582.7	1214.4	422.9	218.7	181.8	38.0	24.0	32.6
7	CAMARA Ousmane	3925.4	1889.3	1307.9	472.2	217.1	38.9	46.0	18.0	29.2
9	DIARRA Jack	2639.0	992.3	961.1	379.8	185.3	120.9	35.0	17.0	33.8



