



• 非 紫 ※

Semi-final - Match 49 28 November 2023 15:30 Kick Off Manahan Stadium

POST MATCH SUMMARY REPORT

Match Summary - Teams

Argentina

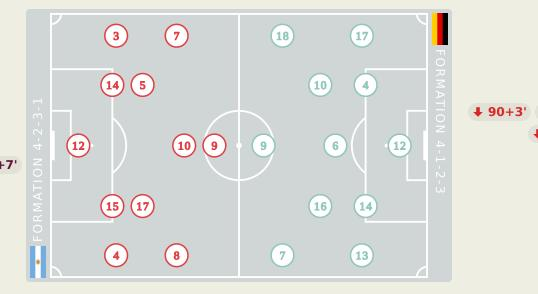
Germany

STARTING

- FLORENTIN Jeremias **₽** 90+9'
- ONTIVERO Octavio **↓** 45'
- GOROSITO Dylan
- **GEREZ Mariano**
- FW SUBIABRE Ian 459'
- ALBARRACIN Gustavo **₽** 72'
- RUBERTO FW
 - **⊕ 36' ⊕ 45+4' ⊕ 90+7'** Agustin
- ECHEVERRI Claudio (C)
- PALACIO Tobias 14
- DF GIMENEZ Juan
- MF ACUNA Valentino **♣** 59'

SUBSTITUTES

- GK DIAZ Froilan
- GK VILLALBA Franco **★** 90+9'
- GIMENEZ Ulises
- DF VILLALBA Juan 1 45'
- PIERANI Valente
- LAPLACE Thiago **1** 59'
- GUTIERREZ Kevin **+** 72'
- CARRIZO Maher
- MASTANTUONO Franco **1** 59'



Distribution in the Final Third



STARTING

- GK 12 **HEIDE Konstantin**
 - JELTSCH Finn 0
- HARCHAOUI Fayssal (2) 6
- **⊕ 58' ⊕ 9' BRUNNER Paris**
- **MOERSTEDT Max** 85' @ 69'
- (C) DARVICH Noah **↓** 84' 81' MF 10
 - **HENNIG Maximilian** DF 13
 - (%) 74' ODOGU David DF 14
 - **OSAWE Winners** MF 16
 - DA SILVA MOREIRA Eric 17
 - YALCINKAYA Bilal MF 18

SUBSTITUTES

GK 21

(2)

- SCHMITT Max GK
- BABATZ Louis RUEGER Kurt **★** 90+3'
 - KABAR Almugera DF
 - DAL Maxim DF
 - HERWERTH Maximilian DF
 - **HERRMANN** Charles MF 11
- VON DER HITZ Justin **+** 84' DF 15 (%)
 - OUEDRAOGO Assan MF 19 (2)
 - RAMSAK Robert FW 20

Match Summary - Key Statistics







Possession

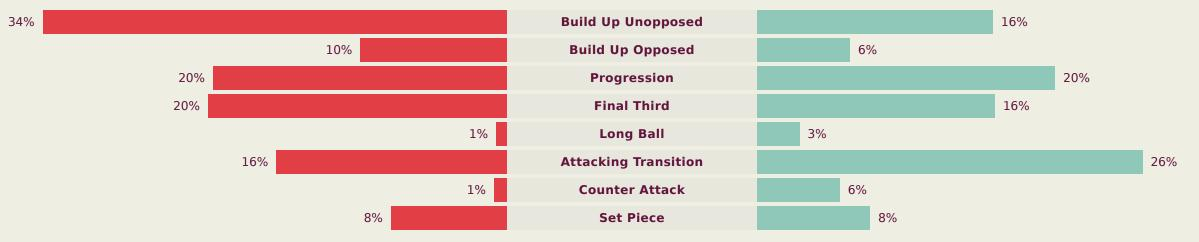
Total 55.2% 14.8%	30%	Total					
Goals	Goals						
18 (7) Attempts at Goal (On Target)		14 (8)					
483 (407) Total Passes (Complete)		267 (174)					
84 % Pass Completion %		65 %					
Completed Line Breaks		5 9					
7 Defensive Line Breaks		3					
178 Receptions in the Final Third		57					
25 Crosses		5					
Ball Progressions		2 9					
Defensive Pressures Applied (Direct Pressures)		322 (89)					
85 Forced Turnovers		86					
106 Second Balls	Second Balls						
110.1 km Total Distance Covered		→ 109.7 km					
6.2 km Zone 4 – Low Speed Sprinting: 20-25 km/h		→ 5.9 km					



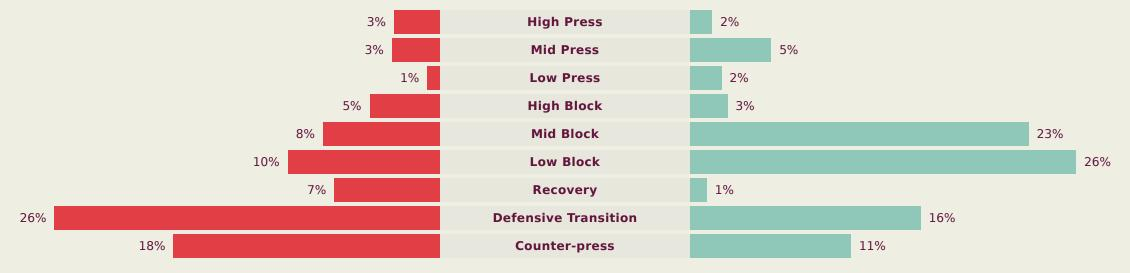
Phases of Play







OUT OF POSSESSION



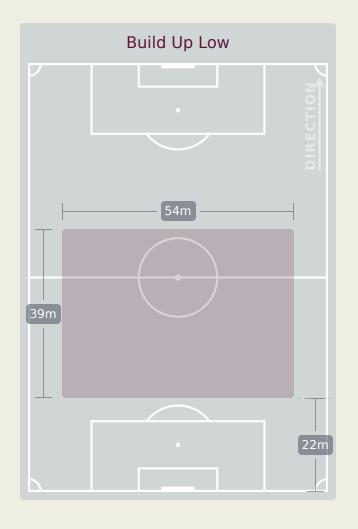


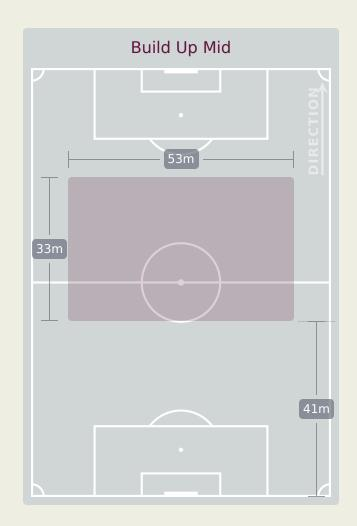
IN POSSESSION

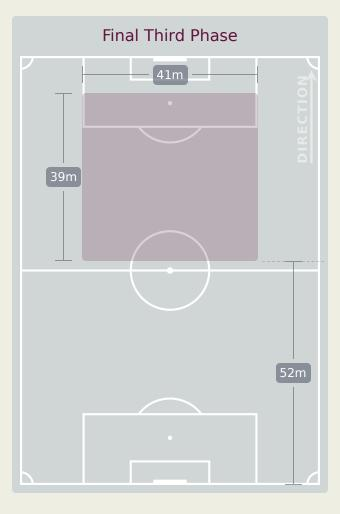


In Possession Line Height & Team Length



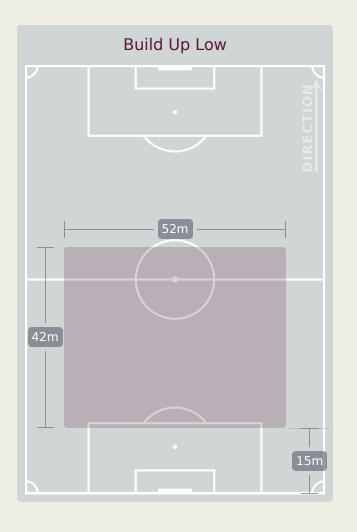


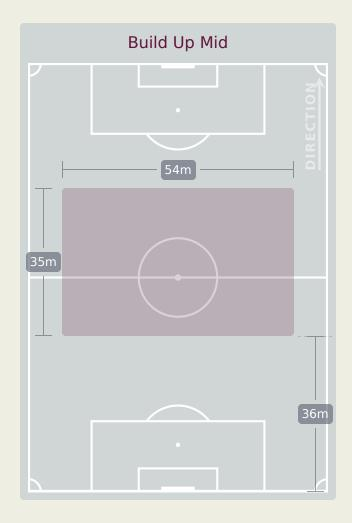


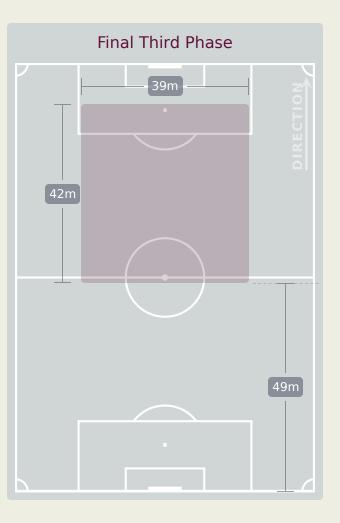


In Possession Line Height & Team Length

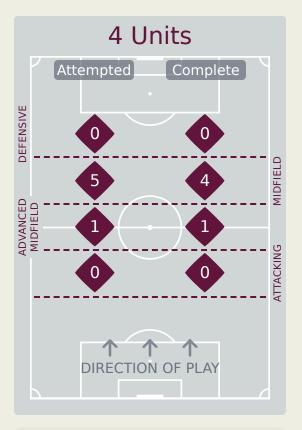












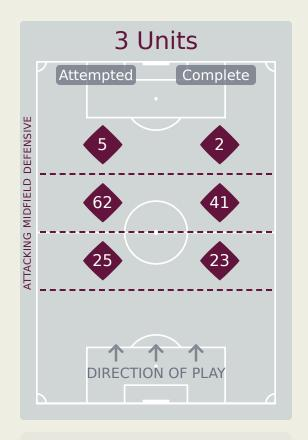
Attempted Line Breaks 6
Inside Shape 4
Outside Shape 2

Attempted Line Breaks 152

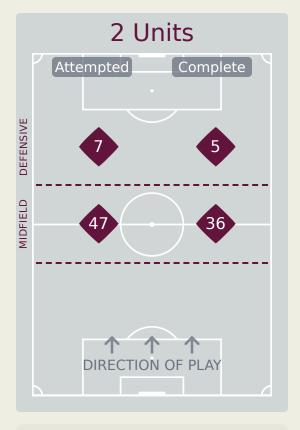






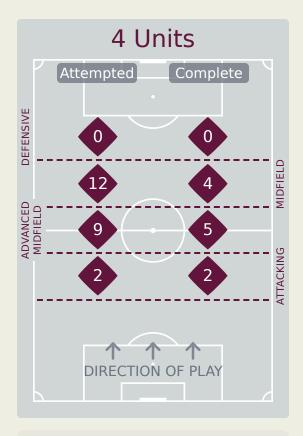


Attempted Line Breaks	92
Inside Shape	51
Outside Shape	41



Attempted Line Breaks	54
Inside Shape	34
Outside Shape	20





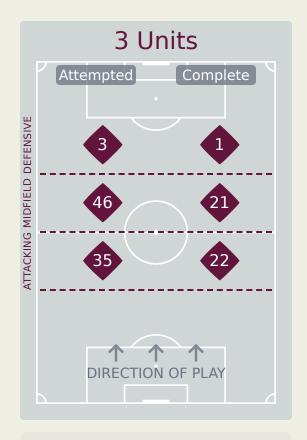
Attempted Line Breaks 23
Inside Shape 15
Outside Shape 8

Attempted Line Breaks 118

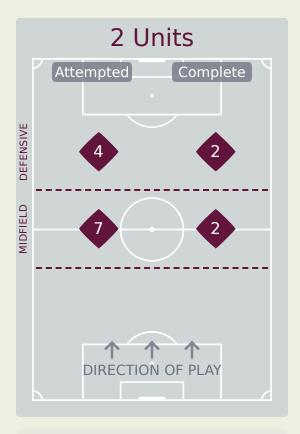








Attempted Line Breaks	84
Inside Shape	55
Outside Shape	29



Attempted Line Breaks	11
Inside Shape	4
Outside Shape	7





					4 Units			3 Units			2 Units		Direction			Distribution Type			
#	Player	Line Breaks Attempted	Line Breaks Completed	Line Break Completion %	Attacking Line	Attacking Midfield Line	Midfield Line	Defensive Line	Attacking Line	Midfield Line	Defensive Line	Midfield Line	Defensive Line	Through	Around	Over	Pass	Cross	Ball Progression
12	FLORENTIN Jeremias	3	1	33%					1	2						3	3		
3	ONTIVERO Octavio	10	6	60%			1		2	5		2		3	3	4	7	2	1
4	GOROSITO Dylan	17	15	88%					2	7		7	1	3	10	4	17		
5	GEREZ Mariano	10	5	50%			1			5		4		6	3	1	10		
7	SUBIABRE lan	7	5	71%						5	1	1		4	1	2	6		1
8	ALBARRACIN Gustavo	3	1	33%								2	1	2	1		3		
9	RUBERTO Agustin	5	5	100%			1		1	2			1	3	1	1	4	1	
10	ECHEVERRI Claudio	8	6	75%						4		3	1	6	1	1	8		
14	PALACIO Tobias	26	26	100%					14	4		8		4	21	1	25		1
15	GIMENEZ Juan	14	9	64%		1			2	4	1	6		7	2	5	11		3
17	ACUNA Valentino	10	8	80%						5		3	2	6	3	1	10		
6	VILLALBA Juan	14	8	57%			2			9	1	1	1	2	5	7	10	2	2
16	LAPLACE Thiago	13	11	84%					3	6		4		7	5	1	13		
18	GUTIERREZ Kevin	1	1	100%						1					1		1		
20	MASTANTUONO Franco	11	5	45%						3	2	6		5	2	4	8	1	2



						4 U	nits			3 Units		2 L	Inits		Direction		Di	istribution [*]	Туре
#	Player	Line Breaks Attempted	Line Breaks Completed	Line Break Completion %		Attacking Midfield Line	Midfield Line	Defensive Line	Attacking Line	Midfield Line	Defensive Line	Midfield Line	Defensive Line	Through	Around	Over	Pass	Cross	Ball Progression
12	HEIDE Konstantin	16	8	50%	1	2	1		11	1				3		13	16		
4	JELTSCH Finn	13	9	69%	1		1		8	3				4	3	6	11		2
6	HARCHAOUI Fayssal	11	8	72%			1		2	7		1		5	3	3	10		1
7	BRUNNER Paris	6	2	33%					1	4		1		1	2	3	5		1
9	MOERSTEDT Max	5	3	60%			2			1	1		1	3	1	1	5		
10	DARVICH Noah	7	2	28%			1			4	1		1	3	1	3	7		
13	HENNIG Maximilian	25	12	48%		4	3		7	8		3		5	6	14	24		1
14	ODOGU David	9	5	55%		2	1		3	2		1		1	3	5	8		1
16	OSAWE Winners	11	6	54%			2			8	1			4	1	6	11		
17	DA SILVA MOREIRA Eric	10	3	30%					3	6			1	1	5	4	10		
18	YALCINKAYA Bilal	3	1	33%						1		1	1	2	1		2		1
2	RUEGER Kurt	1				1									1		1		
15	VON DER HITZ Justin	1								1				1			1		
20	RAMSAK Robert																		

Passing Networks



#	Passes From ↓ to →	FLORENTIN Jeremias	ONTIVERO Octavio	GOROSITO Dylan	GEREZ Mariano	SUBIABRE lan	ALBARRACIN Gustavo	RUBERTO Agustin	ECHEVERRI Claudio	PALACIO Tobias	GIMENEZ Juan	ACUNA Valentino	VILLALBA Franco	VILLALBA Juan	LAPLACE Thiago	GUTIERREZ Kevin	MASTANTUONO Franco
12	FLORENTIN Jeremias		0		1				1	7	7			2	1		
3	ONTIVERO Octavio			0	2	8		1	2	6	2	1					
4	GOROSITO Dylan		1		2	1	4	1		1	3	1			1	1	10
5	GEREZ Mariano		1	4		7	1			5	3	2		1	6		
7	SUBIABRE lan			3	2		1	2	3		1	2					
8	ALBARRACIN Gustavo			3	1	1		2	1	3	4	3			2		
9	RUBERTO Agustin			1	2		5		6			1			1		1
10	ECHEVERRI Claudio		3	2	3		1	3		3	4	4		2	3		2
14	PALACIO Tobias	4	16		3		2		5		21	5		10	6		
15	GIMENEZ Juan	1	1	6	1	1	2	2	4	30		1		1	2	1	1
17	ACUNA Valentino		3	1	1	5		3	3	3	2		0				
21	VILLALBA Franco													0			
6	VILLALBA Juan			1			1		1	4			0		3	0	1
16	LAPLACE Thiago	1		1	4			2	2	2	3			4		3	4
18	GUTIERREZ Kevin									1	1			1			1
20	MASTANTUONO Franco			2	1		1		3		1			1	1	0	

Top 5 Player to Player Passers									
Player	Passed To	% of Total Team Passes							
GIMENEZ Juan	PALACIO Tobias	8%							
PALACIO Tobias	GIMENEZ Juan	5.6%							
PALACIO Tobias	ONTIVERO Octavio	4.3%							
GOROSITO Dylan	MASTANTUONO Franco	2.7%							
PALACIO Tobias	VILLALBA Juan	2.7%							

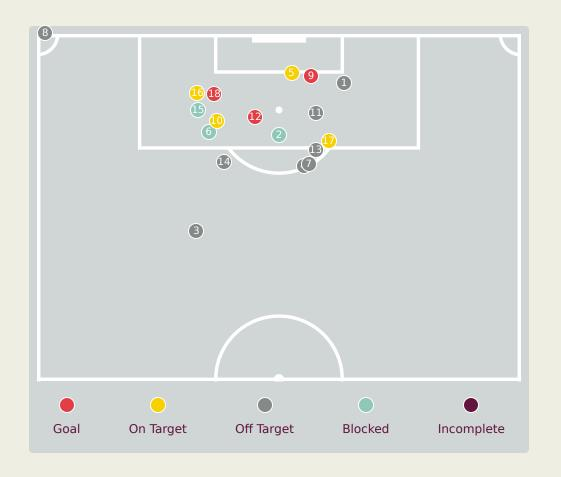
Passing Networks

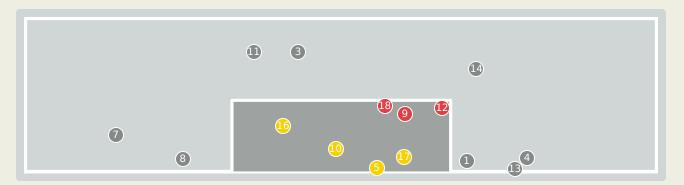


#	Passes From ↓ to →	HEIDE Konstantin	JELTSCH Finn	HARCHAOUI Fayssal	BRUNNER Paris	MOERSTEDT Max	DARVICH Noah	HENNIG Maximilian	ODOGU David	OSAWE Winners	DA SILVA MOREIRA Eric	YALCINKAYA Bilal	RUEGER Kurt	VON DER HITZ Justin	RAMSAK Robert
12	HEIDE Konstantin		2	3	1	1	0	2	2	2	2	0	0	0	0
4	JELTSCH Finn	10		1				5	1	1	4	1			
6	HARCHAOUI Fayssal	2	5		2		2	6		1	3	4		1	
7	BRUNNER Paris			1		5	1	2	1	2	1				
9	MOERSTEDT Max		2	2	2		0	1		2		3		1	
10	DARVICH Noah			2	3	2		1	1	1					
13	HENNIG Maximilian	1		1	5	2	2		4	1				1	
14	ODOGU David	2	1	1	2	1	1	1		0	0				
16	OSAWE Winners			1	4		2	2			4	2			
17	DA SILVA MOREIRA Eric	1	1	2			1			1		2		1	
18	YALCINKAYA Bilal						4				2		0	0	
2	RUEGER Kurt											0		0	
15	VON DER HITZ Justin														0
20	RAMSAK Robert		1								1			0	

Top 5 PI	Top 5 Player to Player Passers									
Player	Passed To	% of Total Team Passes								
JELTSCH Finn	HEIDE Konstantin	6.3%								
HARCHAOUI Fayssal	HENNIG Maximilian	3.8%								
JELTSCH Finn	HENNIG Maximilian	3.2%								
HARCHAOUI Fayssal	JELTSCH Finn	3.2%								
BRUNNER Paris	MOERSTEDT Max	3.2%								







Key	Outcome	Shots
•	Goals	3
•	On Target	4
•	Off Target	8
	Blocked	3
	Incomplete	0

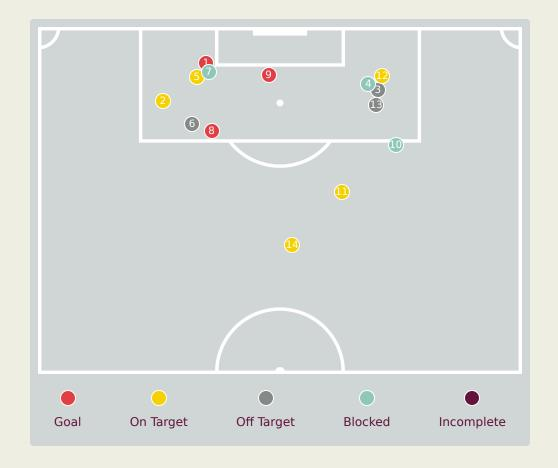



Time	Player	Outcome	Body Part	Delivery Type
0	10 ECHEVERRI Claudio	Off Target	Right Foot	Loose Ball
3	17 ACUNA Valentino	Incomplete - Blocked	Left Foot	Pass
4	10 ECHEVERRI Claudio	Off Target	Right Foot	Freekick
9	9 RUBERTO Agustin	Off Target	Left Foot	Pass
21	8 ALBARRACIN Gustavo	On Target - Saved	Right Foot	Loose Ball
27	10 ECHEVERRI Claudio	Incomplete - Blocked	Left Foot	Loose Ball
27	17 ACUNA Valentino	Off Target	Left Foot	Pass
32	10 ECHEVERRI Claudio	Off Target	Right Foot	Other
35	9 RUBERTO Agustin	Deflected On Target - Goal	Left Foot	Pass
37	10 ECHEVERRI Claudio	On Target - Saved	Right Foot	Pass
46	17 ACUNA Valentino	Off Target	Left Foot	Pass
48	9 RUBERTO Agustin	On Target - Goal	Left Foot	Pass
52	7 SUBIABRE lan	Off Target	Left Foot	Loose Ball
72	10 ECHEVERRI Claudio	Off Target	Right Foot	Pass
74	15 GIMENEZ Juan	Incomplete - Blocked	Right Foot	Loose Ball
90	10 ECHEVERRI Claudio	On Target - Saved	Right Foot	Pass
94	20 MASTANTUONO Franco	On Target - Saved	Left Foot	Ball Progression



Time	Player	Outcome	Body Part	Delivery Type
96	9 RUBERTO Agustin	On Target - Goal	Left Foot	Pass





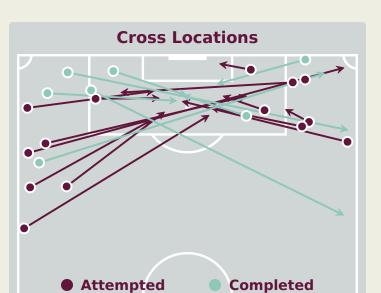


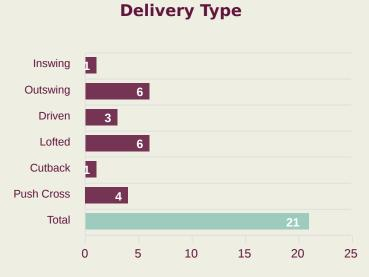
Key	Outcome	Shots
•	Goals	3
•	On Target	5
•	Off Target	3
	Blocked	3
•	Incomplete	0



Time	Player	Outcome	Body Part	Delivery Type
8	7 BRUNNER Paris	On Target - Goal	Left Foot	Pass
15	9 MOERSTEDT Max	On Target - Saved	Right Foot	Pass
33	18 YALCINKAYA Bilal	Off Target	Right Foot	Ball Progression
39	18 YALCINKAYA Bilal	Incomplete - Blocked	Right Foot	Pass
46	9 MOERSTEDT Max	On Target - Saved	Left Foot	Pass
48	7 BRUNNER Paris	Off Target	Right Foot	Pass
50	16 OSAWE Winners	Incomplete - Blocked	Left Foot	Other
57	7 BRUNNER Paris	On Target - Goal	Right Foot	Interception
68	9 MOERSTEDT Max	On Target - Goal	Head	Loose Ball
78	10 DARVICH Noah	Incomplete - Blocked	Left Foot	Pass
79	6 HARCHAOUI Fayssal	On Target - Saved	Right Foot	Loose Ball
87	15 VON DER HITZ Justin	On Target - Saved	Left Foot	Ball Progression
88	15 VON DER HITZ Justin	Off Target	Right Foot	Pass
89	6 HARCHAOUI Fayssal	On Target - Saved	Right Foot	Pass

Crosses (Open Play)







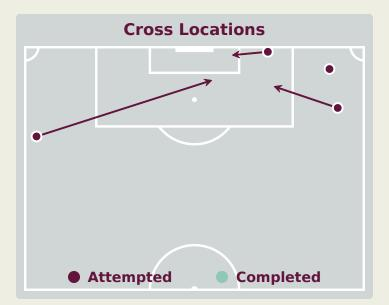


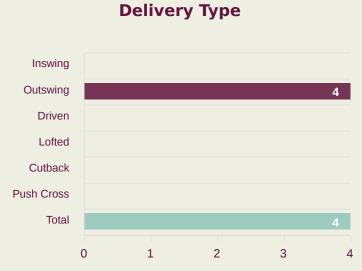
Argentina



#	Player	Inswing	Outswing	Driven	Lofted	Cutback	Push Cross	Total Attempted
12	FLORENTIN Jeremias	0	0	0	0	0	0	0
3	ONTIVERO Octavio		5		1			6
4	GOROSITO Dylan				1		3	4
5	GEREZ Mariano							
7	SUBIABRE lan							
8	ALBARRACIN Gustavo			1				1
9	RUBERTO Agustin				1			1
10	ECHEVERRI Claudio				1		1	2
14	PALACIO Tobias							
15	GIMENEZ Juan							
17	ACUNA Valentino					1		1
6	VILLALBA Juan		1	2	1			4
16	LAPLACE Thiago				1			1
18	GUTIERREZ Kevin							
20	MASTANTUONO Franco	1						1

Crosses (Open Play)













#	Player	Inswing	Outswing	Driven	Lofted	Cutback	Push Cross	Total Attempted
12	HEIDE Konstantin	0	0	0	0	0	0	0
4	JELTSCH Finn							
6	HARCHAOUI Fayssal							
7	BRUNNER Paris							
9	MOERSTEDT Max							
10	DARVICH Noah		2					2
13	HENNIG Maximilian							
14	ODOGU David							
16	OSAWE Winners							
17	DA SILVA MOREIRA Eric		1					1
18	YALCINKAYA Bilal		1					1
2	RUEGER Kurt							
15	VON DER HITZ Justin							
20	RAMSAK Robert							

Offering to Receive



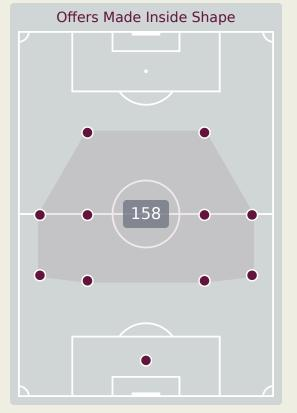


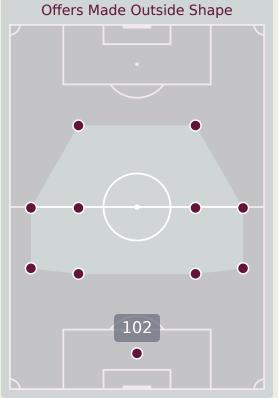












#	Player	Offers Made	Offers Received	% Made & Received
12	FLORENTIN Jeremias	1	1	100%
3	ONTIVERO Octavio	14	8	57.1%
4	GOROSITO Dylan	26	9	34.6%
5	GEREZ Mariano	17	8	47.1%
7	SUBIABRE lan	28	8	28.6%
8	ALBARRACIN Gustavo	19	11	57.9%
9	RUBERTO Agustin	22	4	18.2%
10	ECHEVERRI Claudio	64	22	34.4%
14	PALACIO Tobias	6	4	66.7%
15	GIMENEZ Juan	8	5	62.5%
17	ACUNA Valentino	17	3	17.6%
6	VILLALBA Juan	3	1	33.3%
16	LAPLACE Thiago	22	5	22.7%
18	GUTIERREZ Kevin	5	4	80%
20	MASTANTUONO Franco	8	7	87.5%

6
Offers Made in Defensive Third

83

Offers Made in Middle Third

Offering to Receive

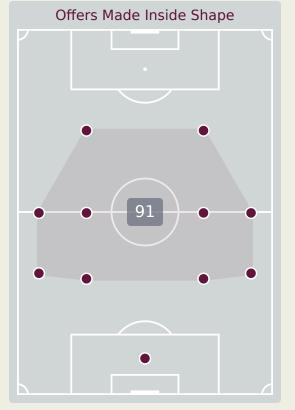














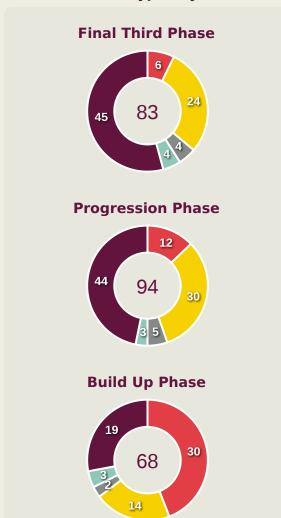
#	Player	Offers Made	Offers Received	% Made & Received
12	HEIDE Konstantin	2	1	50%
4	JELTSCH Finn	0	0	0%
6	HARCHAOUI Fayssal	9	5	55.6%
7	BRUNNER Paris	17	9	52.9%
9	MOERSTEDT Max	32	7	21.9%
10	DARVICH Noah	51	12	23.5%
13	HENNIG Maximilian	11	4	36.4%
14	ODOGU David	0	0	0%
16	OSAWE Winners	5	1	20%
17	DA SILVA MOREIRA Eric	9	3	33.3%
18	YALCINKAYA Bilal	31	9	29%
2	RUEGER Kurt	0	0	0%
15	VON DER HITZ Justin	7	3	42.9%
20	RAMSAK Robert	6	0	0%

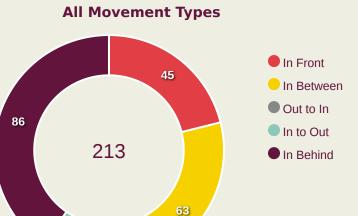
13
Offers Made in Defensive Third

Movement to Receive



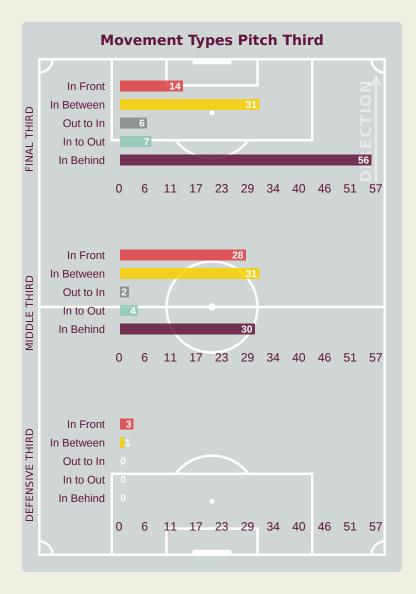
Movement Types by Phase





Top Ranked Players

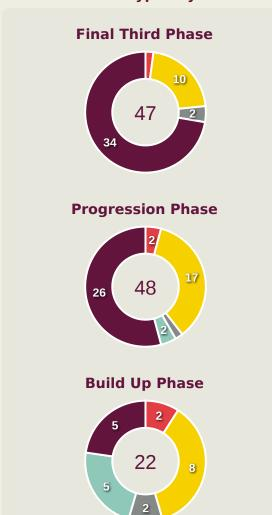
Туре	Player	Movements
In Front	10 ECHEVERRI Claudio	12
In Between	10 ECHEVERRI Claudio	26
Out to In	10 ECHEVERRI Claudio	3
In to Out	10 ECHEVERRI Claudio	3
In Behind	9 RUBERTO Agustin	19



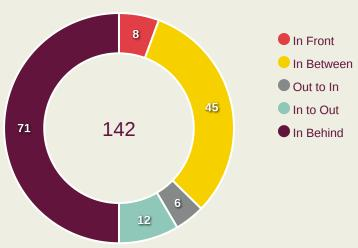
Movement to Receive

Germany

Movement Types by Phase

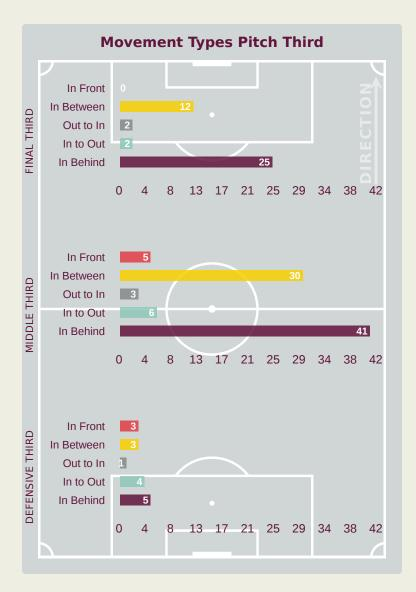


All Movement Types



Top Ranked Players

Туре	Player	Movements
In Front	6 HARCHAOUI Fayssal	2
In Between	10 DARVICH Noah	25
Out to In	10 DARVICH Noah	3
In to Out	10 DARVICH Noah	6
In Behind	9 MOERSTEDT Max	20





OUT OF POSSESSION





Defensive Actions











Blocks



Possession Contests

Physical Duels

6

VILLALBA Juan

LAPLACE Thiago

GUTIERREZ Kevin

MASTANTUONO Franco

Aerial Duels

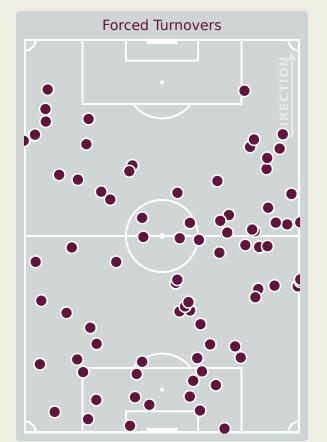
Duels

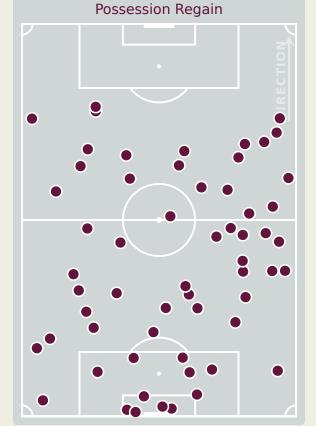
Argentina

4

3









Defensive Actions



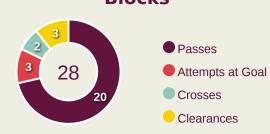








Blocks



Germany

Total

6

7

9

#	Player	Possession Regains
12	HEIDE Konstantin	7
4	JELTSCH Finn	7
6	HARCHAOUI Fayssal	7
7	BRUNNER Paris	7
9	MOERSTEDT Max	2
10	DARVICH Noah	3
13	HENNIG Maximilian	5

ODOGU David

OSAWE Winners

YALCINKAYA Bilal

VON DER HITZ Justin

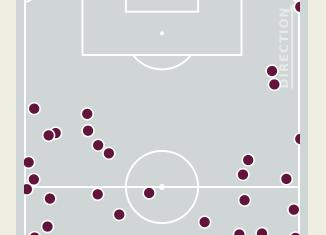
RAMSAK Robert

2 RUEGER Kurt

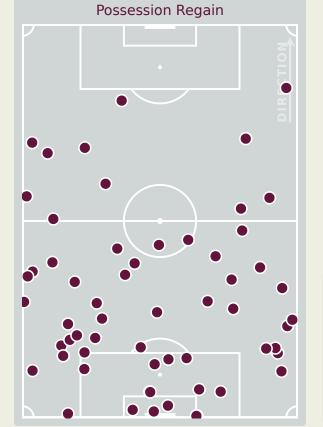
DA SILVA MOREIRA Eric

Possession Contests





Forced Turnovers

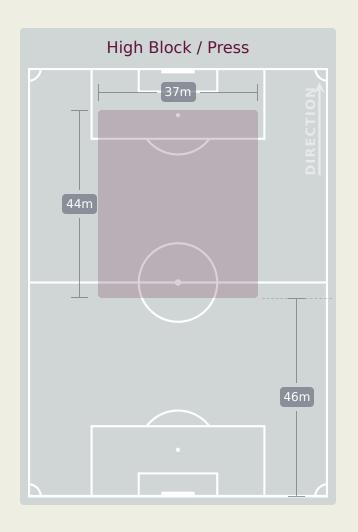


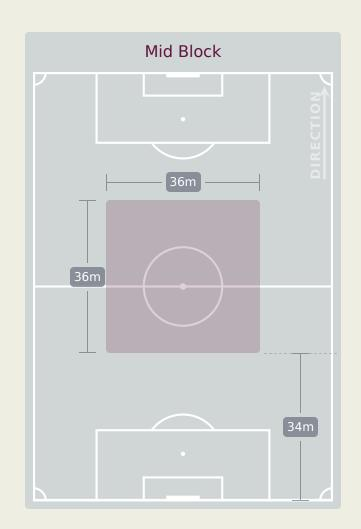
Most Possession Regains

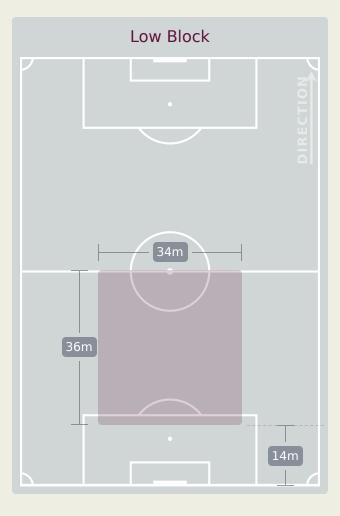
DA SILVA MOREIRA Eric
RIGHT BACK

Defensive Line Height & Team Length



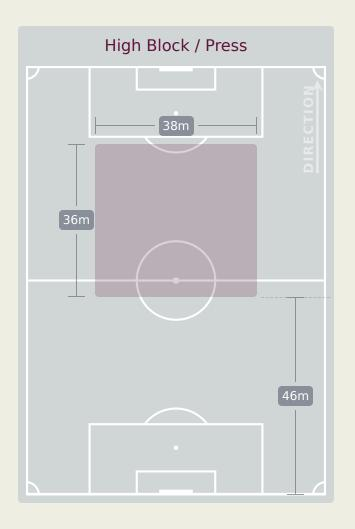


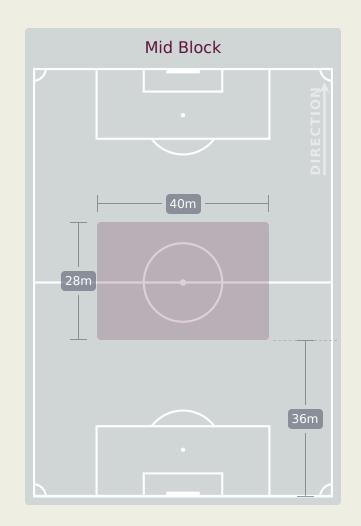


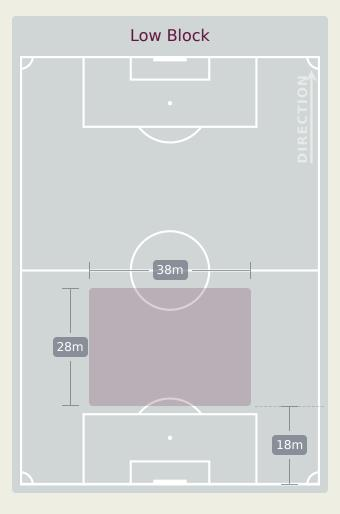


Defensive Line Height & Team Length





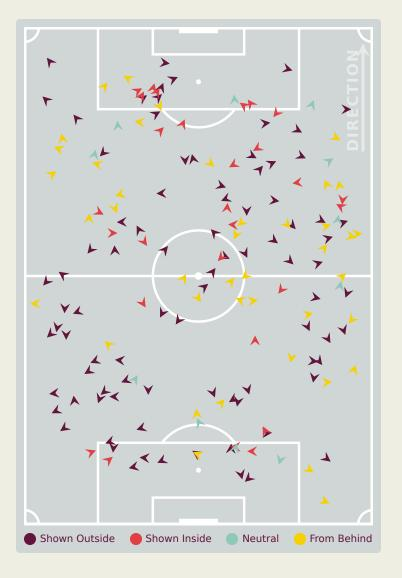




Defensive Pressure







	167	Total Pressures		322
	62		Direct Pressures	89
1	L.74s		Avg Pressure Duration	1.57s
	85		Forced Turnovers	86
6	5.98s		Ball Recovery Time	11.26s
	40		Pushing on into Pressing	114
	93		Pushing on	183
	28		Pressing Direction Inside	47
	87		Pressing Direction Outside	190

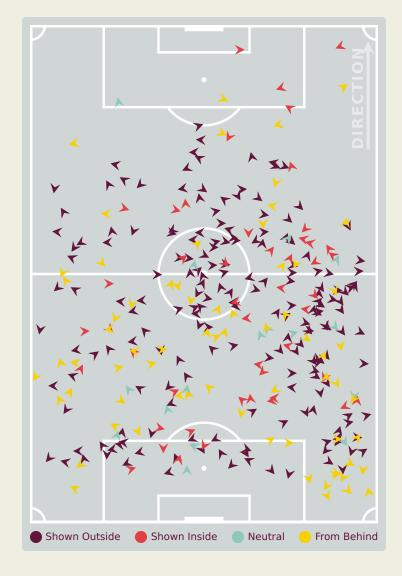
Most Direct
Pressures

12
GOROSITO Dylan
RIGHT BACK

Most Direct
Pressures

13

HARCHAOUI Fayssal
DEFENSIVE MIDFIELD CENTRE





GOALKEEPING





Goalkeeping Involvement



Argentina GK Involvement Timeline








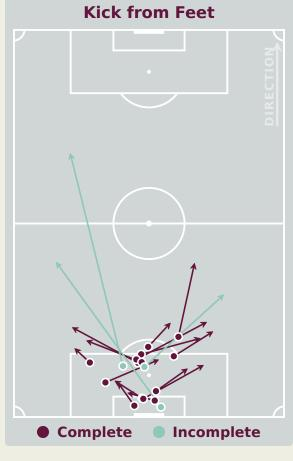
Germany

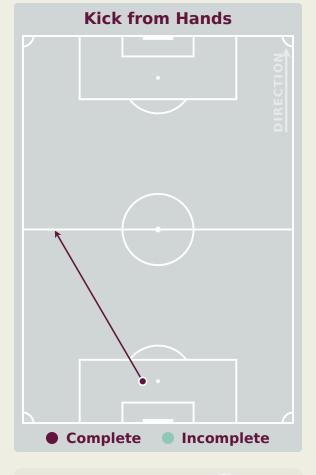
Germany GK Involvement Timeline

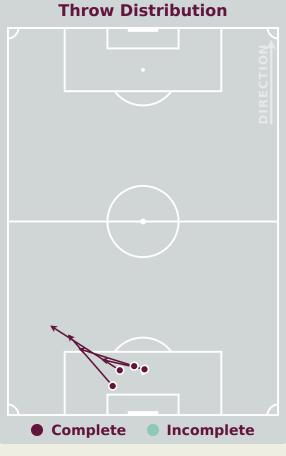




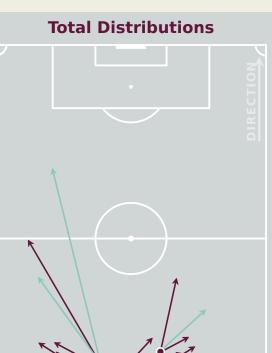
















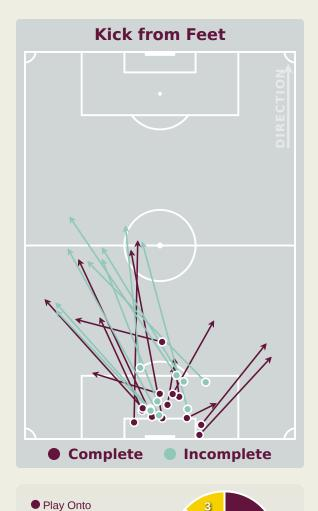


Incomplete

Complete

Goalkeeping Distribution



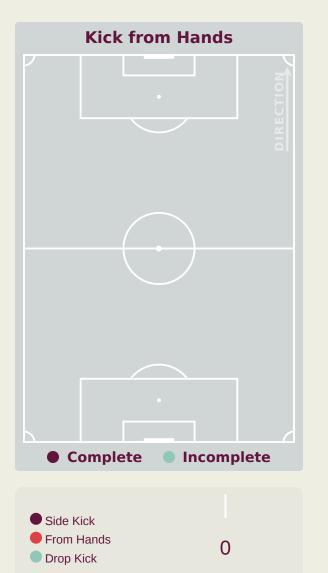


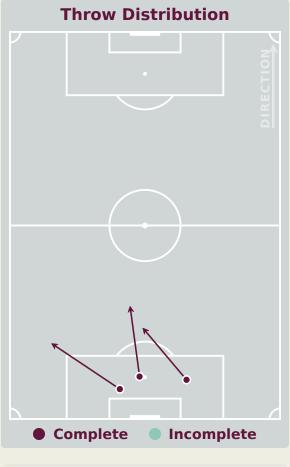
Play Into

Play AroundPlay Through

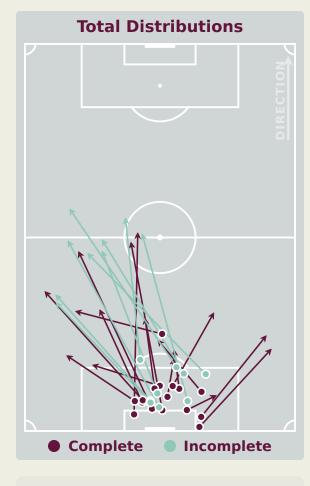
Play Beyond

Other





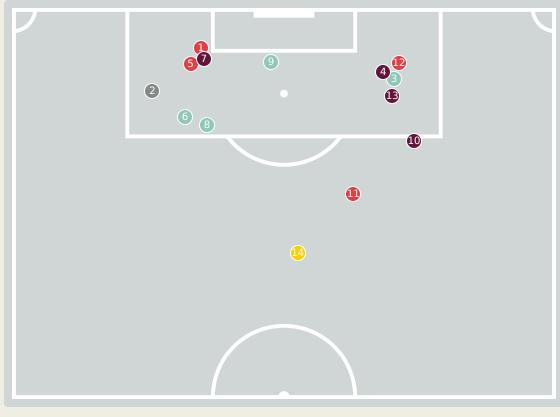




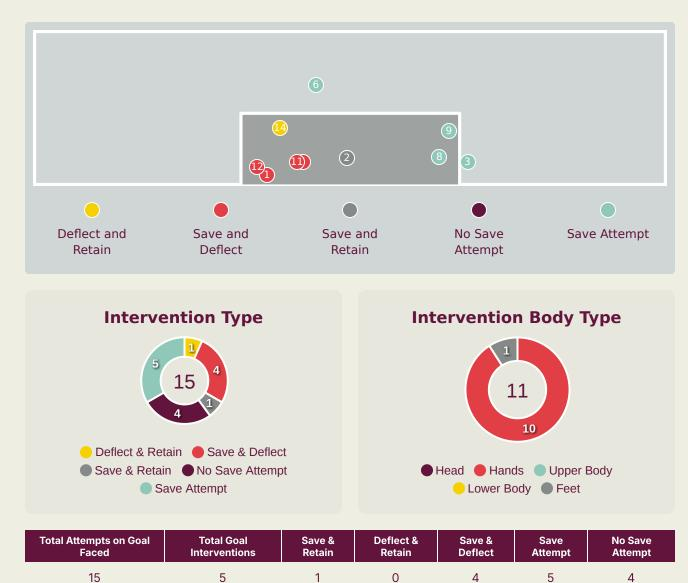


Goal Prevention



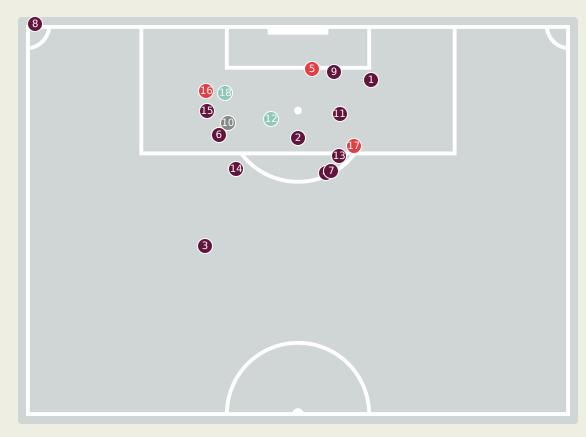




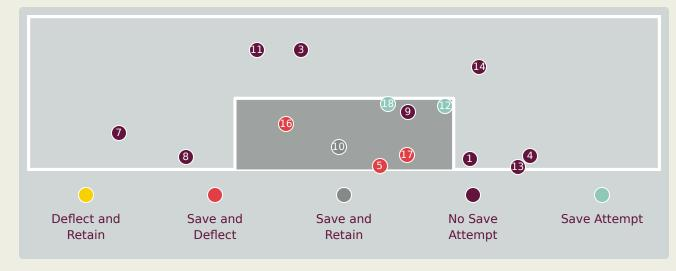


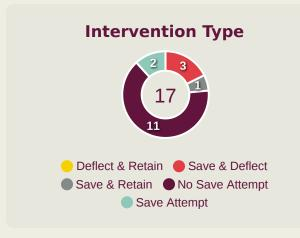
Goal Prevention

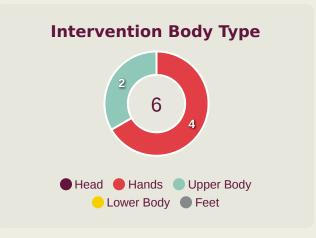











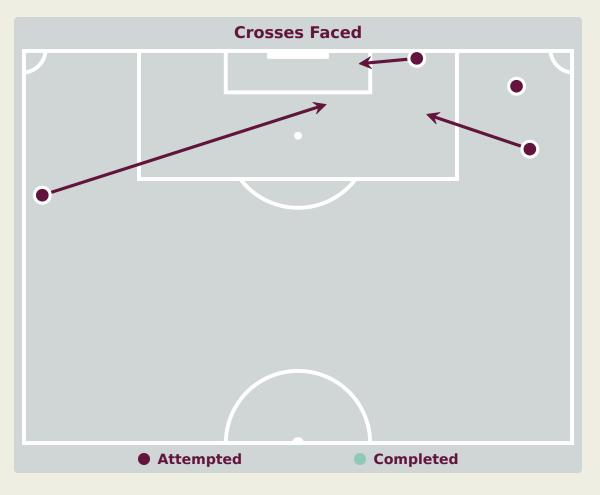


Total Attempts on Goal	Total Goal	Save &	Deflect &	Save &	Save	No Save
Faced	Interventions	Retain	Retain	Deflect	Attempt	Attempt
17	4	1	0	3	2	11

Aerial Control








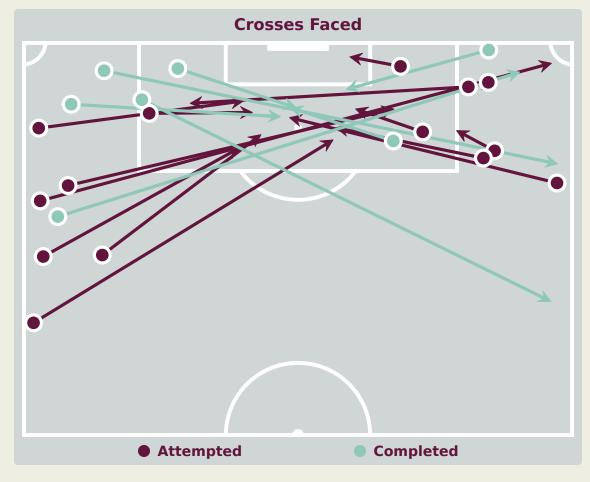
Delivery Types Faced

Total	In Swing	Out Swing	Driven	Lofted	Cutback	Push
5	1	4				

Aerial Control







Delivery Types Faced

Total	In Swing	Out Swing	Driven	Lofted	Cutback	Push
25	2	8	3	7	1	4



SET PLAYS





Set Plays - Corners





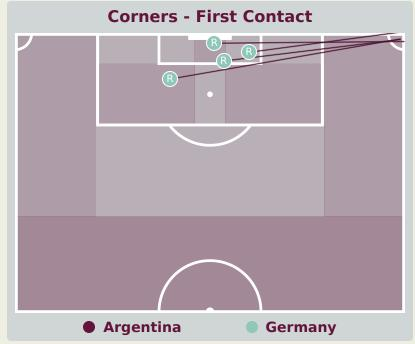












Delivery Type	From Left Side	From Right Side	Total
Direct to Area	1	4	5
Short			
Edge of Penalty Area			

Delivery Style	Total
Inswing	1
Outswing	2
Driven	

Free Kicks							
Туре	Total						
Direct	13						
Direct (on target)							
Direct (off target)	1						
Indirect	2						

First Contacts on Argentina Crosses





Top 5 Player First Contacts										
Player	Team	Total								
HEIDE Konstantin	Germany	1								
HARCHAOUI Fayssal	Germany	1								
BRUNNER Paris	Germany	1								
DA SILVA MOREIRA Eric	Germany	1								

Set Plays - Corners















Delivery Type	From Left Side	From Right Side	Total
Direct to Area	1		1
Short			
Edge of Penalty Area			

Delivery Style	Total
Inswing	1
Outswing	
Driven	

Type Total Direct (on target) 6 Direct (off target) 0 Indirect 4

First Contacts on Germany Crosses





Top 5 Player Fi	rst Contacts	
Player	Team	Total
PALACIO Tobias	Argentina	1

INDIVIDUAL DATA IN POSSESSION





In Possession - Distributions





#	Player	Passes Attempted	Passes Completed	Pass Completion %	Switches of Play	Crosses Attempted	Crosses Completed	Line Breaks Attempted	Line Breaks Completed	Line Break Completion %	Ball Progressions	Take Ons	Step Ins	Attempts at Goal	Goals
12	FLORENTIN Jeremias	22	19	86%	0	0	0	3	1	33%	0	0	0	0	0
3	ONTIVERO Octavio	29	24	83%		6	2	10	6	60%	1		1		
4	GOROSITO Dylan	44	40	91%		4	1	17	15	88%	3	3			
5	GEREZ Mariano	40	30	75%				10	5	50%	1		1		
7	SUBIABRE lan	17	14	82%				7	5	71%	5	3	2	1	
8	ALBARRACIN Gustavo	24	20	83%		1		3	1	33%	1		1	1	
9	RUBERTO Agustin	20	17	85%		1	1	5	5	100%	1	1		4	3
10	ECHEVERRI Claudio	36	30	83%		5		8	6	75%	4	3	1	7	
14	PALACIO Tobias	80	74	92%				26	26	100%	2		2		
15	GIMENEZ Juan	61	54	89%				14	9	64%	8		8	1	
17	ACUNA Valentino	25	21	84%		2	1	10	8	80%	4	2	2	3	
6	VILLALBA Juan	26	19	73%		4	2	14	8	57%	3	2	1		
16	LAPLACE Thiago	34	30	88%		1		13	11	84%	1	1			
18	GUTIERREZ Kevin	6	4	67%				1	1	100%	1	1			
20	MASTANTUONO Franco	19	11	58%		1		11	5	45%	3	2	1	1	

In Possession - Offers & Receptions



		Offer movement types								
# Player	Total Offers	In Front	In Between	Out to In	In to Out	In Behind	No Movement	Offers Received		
12 FLORENTIN Jeremias	1						1	1		
3 ONTIVERO Octavio	14	2				9	3	8		
4 GOROSITO Dylan	26	5	2		1	13	5	9		
5 GEREZ Mariano	17	4	9		1	1	2	8		
7 SUBIABRE lan	28	2	5	1	1	8	11	8		
8 ALBARRACIN Gustavo	19	6	3	1	1	5	3	11		
9 RUBERTO Agustin	22		1	1	1	19		4		
10 ECHEVERRI Claudio	64	12	26	3	3	13	7	22		
14 PALACIO Tobias	6	1				2	3	4		
15 GIMENEZ Juan	8	1	1				6	5		
17 ACUNA Valentino	17	3	4			9	1	3		
6 VILLALBA Juan	3			2			1	1		
16 LAPLACE Thiago	22	6	7		1	4	4	5		
18 GUTIERREZ Kevin	5	1	1		1	2		4		
20 MASTANTUONO Franco	8	2	4		1	1		7		

In Possession - Distributions



#	Player	Passes Attempted	Passes Completed	Pass Completion %	Switches of Play	Crosses Attempted	Crosses Completed	Line Breaks Attempted	Line Breaks Completed	Line Break Completion %	Ball Progressions	Take Ons	Step Ins	Attempts at Goal	Goals
12	HEIDE Konstantin	25	16	64%	0	0	0	16	8	50%	0	0	0	0	0
4	JELTSCH Finn	30	23	77%				13	9	69%	3		3		
6	HARCHAOUI Fayssal	31	26	84%				11	8	72%	4	1	3	2	
7	BRUNNER Paris	20	13	65%				6	2	33%	4	4		3	2
9	MOERSTEDT Max	20	13	65%				5	3	60%				3	1
10	DARVICH Noah	19	10	53%		2		7	2	28%	1	1		1	
13	HENNIG Maximilian	42	22	52%				25	12	48%	4		4		
14	ODOGU David	14	10	71%				9	5	55%	1		1		
16	OSAWE Winners	24	15	62%				11	6	54%	1		1	1	
17	DA SILVA MOREIRA Eric	30	18	60%		2		10	3	30%	7	3	4		
18	YALCINKAYA Bilal	7	6	86%		1		3	1	33%	2		2	2	
2	RUEGER Kurt	1						1							
15	VON DER HITZ Justin	1						1			1		1	2	
20	RAMSAK Robert	3	2	67%							1	1			

In Possession - Offers & Receptions



			Offer movement types								
#	Player	Total Offers	In Front	In Between	Out to In	In to Out	In Behind	No Movement	Offers Received		
12	HEIDE Konstantin	2						2	1		
4	JELTSCH Finn										
6	HARCHAOUI Fayssal	9	2	3	1	2	1		5		
7	BRUNNER Paris	17		3			7	7	9		
9	MOERSTEDT Max	32		7	1	1	20	3	7		
10	DARVICH Noah	51	2	25	3	6	7	8	12		
13	HENNIG Maximilian	11				1	6	4	4		
14	ODOGU David										
16	OSAWE Winners	5	1	4					1		
17	DA SILVA MOREIRA Eric	9	2	2			3	2	3		
18	YALCINKAYA Bilal	31	1	1	1	2	15	11	9		
2	RUEGER Kurt										
15	VON DER HITZ Justin	7					6	1	3		
20	RAMSAK Robert	6					6				

INDIVIDUAL DATA OUT OF POSSESSION





Out of Possession





#	Player	Tackles Made / Won	Blocks	Interceptions	Pressing Direct	Pressing Indirect	Duels Won - Aerial	Duels Won - Physical	Possession Contests won	Clearances	Loose Ball Receptions	Pushing On	Pushing On into Pressing	Possession Regains	Possession Interrupted
12	FLORENTIN Jeremias	0 / 0	0	0	0	0	0	0	0	0	4	0	0	6	0
3	ONTIVERO Octavio	1/0	1		2	1				1	4	5	3	2	1
4	GOROSITO Dylan	11 / 3	6	3	12	4	3		3	5	10	17	5	17	7
5	GEREZ Mariano	4 / 1	3		4	13	1		1	6	14	8	4	7	5
7	SUBIABRE lan	4 / 0	1	1	5	6	1		1		6	8	2	1	3
8	ALBARRACIN Gustavo	2 / 1	3		8	10	3		3	3	5	6	2	5	4
9	RUBERTO Agustin					13			1	1	6	10	5		1
10	ECHEVERRI Claudio	3 / 0	1		4	21					10	10	8	1	
14	PALACIO Tobias	6 / 1	4	1	2	6	4		4	7	8	5	2	7	11
15	GIMENEZ Juan	4 / 1	4	1	6	4	1		2	6	6	7	2	8	5
17	ACUNA Valentino	5 / 1	3		5	10					12	7	5	2	2
6	VILLALBA Juan	3 / 0	4		2	3				5	3	5		4	5
16	LAPLACE Thiago	1/0			2	5				1	4	3	1		2
18	GUTIERREZ Kevin	2/0		2	4	5			1	2	2			3	3
20	MASTANTUONO Franco	3 / 1			6	4					3	2	1	1	

Out of Possession



#	Player	Tackles Made / Won	Blocks	Interceptions	Pressing Direct	Pressing Indirect	Duels Won - Aerial	Duels Won - Physical	Possession Contests won	Clearances	Loose Ball Receptions	Pushing On	Pushing On into Pressing	Possession Regains	Possession Interrupted
12	HEIDE Konstantin	0 / 0	0	0	0	0	0	0	0	0	4	0	0	7	0
4	JELTSCH Finn	3 / 0	2	1	2	3				13	4	8		7	11
6	HARCHAOUI Fayssal	9 / 4	3		13	26	1		2	5	18	22	11	7	4
7	BRUNNER Paris	6 / 2	2	2	7	9			1	2	11	3	2	7	5
9	MOERSTEDT Max	1/0	1		3	56	1		2		4	30	23	2	1
10	DARVICH Noah	4 / 0	2	2	5	32	1		1		4	19	12	3	2
13	HENNIG Maximilian	15 / 3	2		11	8				4	9	13	6	5	8
14	ODOGU David	9 / 0	2	1	9	14				6	3	11	8	6	5
16	OSAWE Winners	9 / 1	4	3	9	9	1		2	1	8	15	6	7	6
17	DA SILVA MOREIRA Eric	10 / 1	5	1	12	8			1	12	8	11	4	9	8
18	YALCINKAYA Bilal	5 / 0	3	1	12	39					3	28	26	1	4
2	RUEGER Kurt	1/0	1		1	7						7	4	1	
15	VON DER HITZ Justin	1/0	1		1	10	1		1	1		10	7	1	1
20	RAMSAK Robert	2 / 0	1		4	12					3	6	5		1

INDIVIDUAL DATA PHYSICAL





Physical Data





#	Player	Total Distance (m)	Zone 1: 0-7 km/h (m)	Zone 2: 7-15 km/h (m)	Zone 3: 15-20 km/h (m)	Zone 4: 20-25 km/h (m)	Zone 5: 25+ km/h (m)	High Speed Runs (Zone 4)	Sprints (Zone 5)	Top Speed (km/h)
12	FLORENTIN Jeremias	4516.7	3718.1	710.9	87.6					19.2
3	ONTIVERO Octavio	5497.3	2201.1	2133.5	592.6	402.4	167.7	57.0	34.0	33.0
4	GOROSITO Dylan	11096.6	4454.2	4227.8	1393.7	736.8	284.1	130.0	50.0	33.3
5	GEREZ Mariano	10951.1	3984.0	4657.5	1606.5	565.1	138.0	126.0	37.0	29.8
7	SUBIABRE Ian	6492.6	2554.2	2568.5	823.3	433.1	113.0	69.0	28.0	32.5
8	ALBARRACIN Gustavo	7984.5	3328.0	2782.6	1167.3	511.8	194.8	99.0	43.0	30.8
9	RUBERTO Agustin	9918.5	4248.1	3827.5	1046.4	610.0	185.5	97.0	52.0	33.3
10	ECHEVERRI Claudio	9927.1	4225.0	4022.5	1022.5	518.2	139.0	97.0	42.0	29.9
14	PALACIO Tobias	9958.2	4301.9	3843.9	1212.9	498.9	100.6	107.0	33.0	29.9
15	GIMENEZ Juan	9172.3	4708.2	3059.0	851.2	405.4	148.6	90.0	34.0	30.5
17	ACUNA Valentino	7317.6	2997.3	2854.6	1019.3	325.6	120.7	79.0	27.0	28.8
6	VILLALBA Juan	5543.1	1912.4	2496.6	731.7	299.9	102.5	57.0	23.0	28.8
16	LAPLACE Thiago	4316.8	1708.2	1641.3	657.0	310.8		54.0	17.0	24.8
18	GUTIERREZ Kevin	2914.7	975.6	1109.9	561.1	193.0	75.2	40.0	13.0	31.6
20	MASTANTUONO Franco	4459.1	2050.3	1186.6	684.9	417.8	119.5	54.0	32.0	32.8

Physical Data



#	Player	Total Distance (m)	Zone 1: 0-7 km/h (m)	Zone 2: 7-15 km/h (m)	Zone 3: 15-20 km/h (m)	Zone 4: 20-25 km/h (m)	Zone 5: 25+ km/h (m)	High Speed Runs (Zone 4)	Sprints (Zone 5)	Top Speed (km/h)
12	HEIDE Konstantin	5271.3	4083.1	1061.6	113.3	13.2		15.0	2.0	23.6
4	JELTSCH Finn	9807.3	4958.6	3847.4	621.8	302.1	77.5	67.0	27.0	30.3
6	HARCHAOUI Fayssal	9411.9	4216.5	3679.1	1025.9	436.7	54.6	81.0	30.0	28.0
7	BRUNNER Paris	9392.4	4535.6	2797.1	1040.7	764.5	253.6	94.0	52.0	32.9
9	MOERSTEDT Max	10932.1	4101.7	4755.5	1368.7	637.3	67.8	112.0	35.0	31.8
10	DARVICH Noah	9430.8	4053.4	3473.4	1117.6	680.9	105.6	94.0	39.0	29.8
13	HENNIG Maximilian	10176.6	4044.2	4383.0	1072.6	395.9	280.9	102.0	39.0	30.9
14	ODOGU David	9801.6	4567.5	3863.8	925.3	338.2	106.8	86.0	28.0	31.7
16	OSAWE Winners	10357.0	4706.2	3992.6	1145.5	456.7	57.0	112.0	36.0	30.0
17	DA SILVA MOREIRA Eric	10590.0	4346.1	4437.2	1021.9	530.6	254.2	97.0	43.0	31.8
18	YALCINKAYA Bilal	8842.6	3525.5	3049.8	1254.8	840.9	171.5	110.0	56.0	29.6
2	RUEGER Kurt	882.0	177.1	446.3	210.6	48.0		18.0	4.0	22.9
15	VON DER HITZ Justin	1894.7	692.3	593.2	370.0	182.1	57.0	29.0	12.0	28.7
20	RAMSAK Robert	2920.7	1113.6	1095.5	318.6	273.7	119.2	38.0	22.0	29.0



