# **POST MATCH SUMMARY REPORT**



FIFA CLUB WORLD CUP Saudi Arabia 2023

PRESENTED BY

# Club León 0 - 1 Urawa Reds

2nd Round - Match 3 15 December 2023 17:30 Kick Off Prince Abdullah Al-Faisal Stadium

#### Match Summary - Teams

# 朡 Club León

#### STARTING




83'

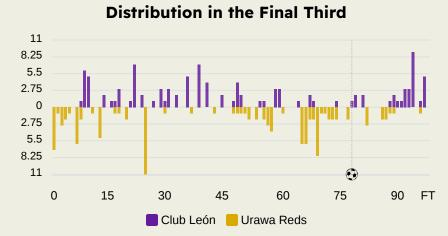
#### SUBSTITUTES

- I
   GK
   BLANCO Alfonso

   I
   GK
   GARCIA Oscar
- 🙁 8 MF RODRIGUEZ Ivan
- 🙁 🦻 🛛 FW RUBIO Brian
- 🙁 11 MF HERNANDEZ Elias 🕇 83'
- 🙁 16 MF FERNANDEZ Omar 🚹 83'
- 🙁 17 FW LOPEZ Nicolas 🕇 83'
- 23 MF SANCHEZ Borja
- 25 DF BELLON Paul
- 🙁 28 MF RAMIREZ Jose 🕇 87'
- Same Santos Sebastian 190'
- 🙁 34 DF VILLA Oscar







# Urawa Reds



#### SUBSTITUTES

|              | NIEKAWA Ayumi    | GK | 16 | $\odot$ |
|--------------|------------------|----|----|---------|
|              | YOSHIDA Shun     | GK | 31 | 8       |
| +            | 81' SAKAI Hiroki | DF | 2  | 8       |
|              | IWANAMI Takuya   | DF | 4  | 8       |
|              | LINSSEN Bryan    | FW | 9  | 8       |
| <b>†</b> 73' | NAKAJIMA Shoya   | MF | 10 | 8       |
| 78' 🕇        | 73' SCHALK Alex  | FW | 17 | 8       |
|              | SHIBATO Kai      | MF | 22 | 8       |
| <b>↑</b> 63′ | OGIWARA Takuya   | DF | 26 | 8       |
|              | PANYA Ekanit     | MF | 27 | 8       |
|              | KOROKI Shinzo    | FW | 30 | 8       |
|              | OHATA Ayumu      | DF | 66 | 8       |
|              |                  |    |    |         |

😔 7

# Match Summary - Key Statistics







|           |         | Possession                           |       |           |
|-----------|---------|--------------------------------------|-------|-----------|
| Total     | 48.2%   | 11.3%                                | 40.5% | Total     |
| 0         |         | 1                                    |       |           |
| 9 (1)     |         | 10 (5)                               |       |           |
| 448 (378) |         | Total Passes (Complete)              |       | 348 (282) |
| 84 %      |         | Pass Completion %                    |       | 81 %      |
| 59        |         | Completed Line Breaks                |       | 60        |
| 4         |         | 6                                    |       |           |
| 69        |         | Receptions in the Final Third        |       | 77        |
| 16        |         | Crosses                              |       | 15        |
| 13        |         | Ball Progressions                    |       | 12        |
| 179 (44)  | Defensi | ve Pressures Applied (Direct Pressur | res)  | 213 (38)  |
| 40        |         | Forced Turnovers                     |       | 52        |
| 57        |         | Second Balls                         |       | 59        |
| 100.3 km  |         | 102.9 km                             |       |           |
| 5.7 km    | Zone    | 4 – Low Speed Sprinting: 20-25 km/   | h     | 5.4 km    |

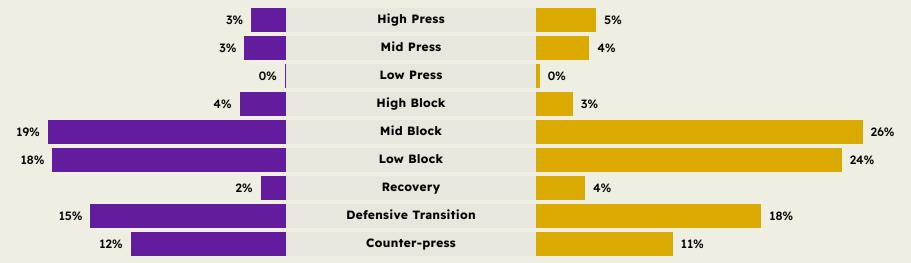


#### **Phases of Play**





**OUT OF POSSESSION** 







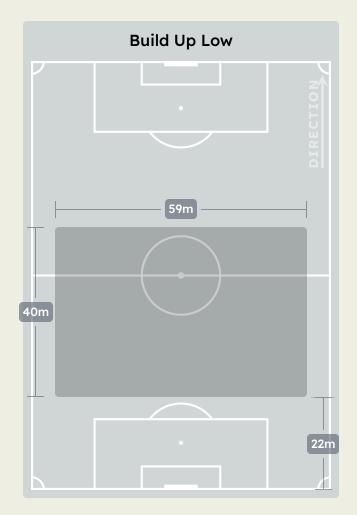


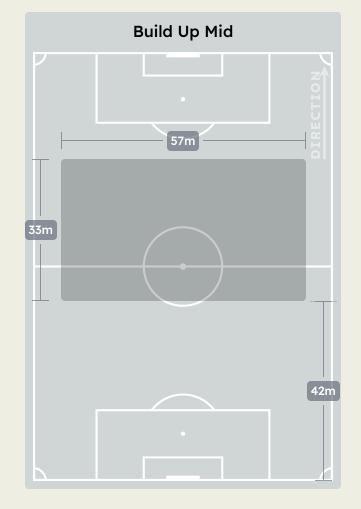
# **IN POSSESSION**

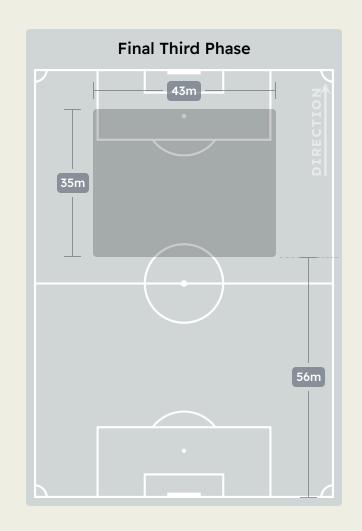
Club León v Urawa Reds

# In Possession Line Height & Team Length



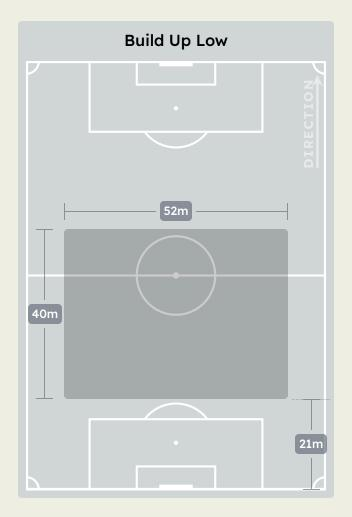


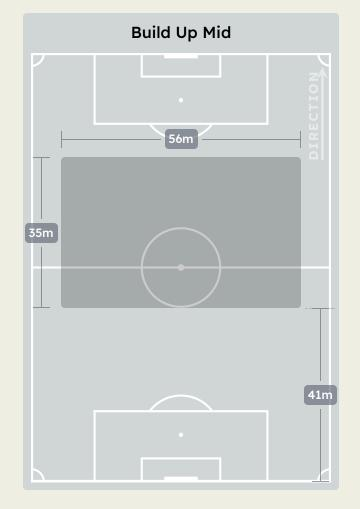


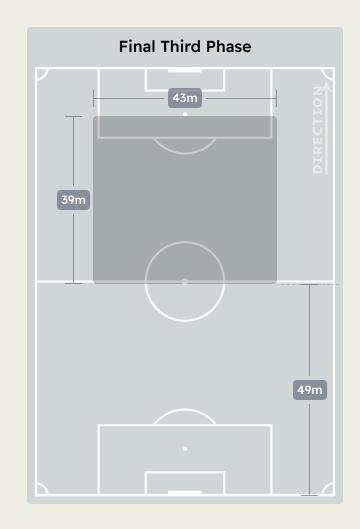


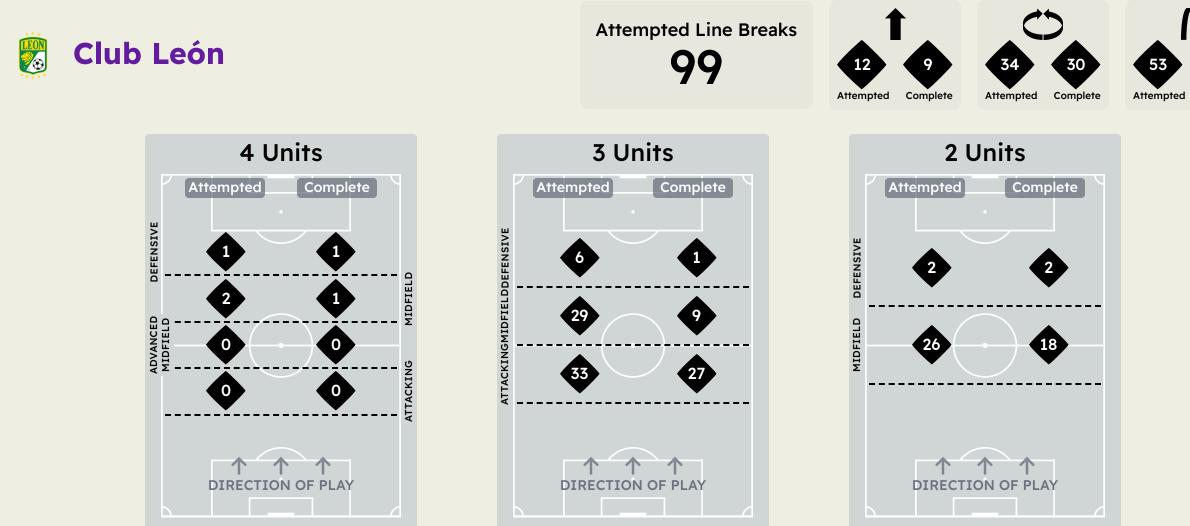
# In Possession Line Height & Team Length











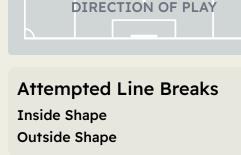
| Attempted Line Break | s 28 |
|----------------------|------|
| Inside Shape         | 16   |
| Outside Shape        | 12   |

Λ

20

Complete

53



3

1

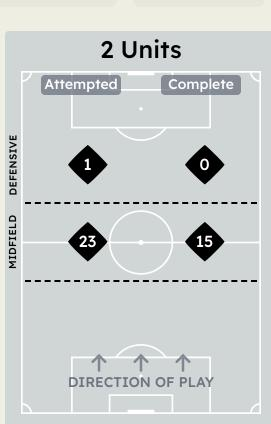
2

| Attempted Line Breaks | 68 |
|-----------------------|----|
| Inside Shape          | 46 |
| Outside Shape         | 22 |

#### **Attempted Line Breaks Urawa Reds** 93 Attempted Complete Attempted Complete 4 Units 3 Units Complete Attempted Complete Attempted Attempted DEFENSIVE **ATTACKINGMIDFIELDDEFENSIVE** DEFENSIVE MIDFIEL 0 0 37 ADVANCED MIDFIELD MIDFIELD 3 ATTACKING 18 0 **DIRECTION OF PLAY DIRECTION OF PLAY**

| Attempted Line Breaks | 7 |
|-----------------------|---|
| Inside Shape          | 2 |
| Outside Shape         | 5 |

| Attempted Line Breaks | 62 |
|-----------------------|----|
| Inside Shape          | 36 |
| Outside Shape         | 26 |



Λ

Complete

Attempted

23

26

| 24 |
|----|
| 16 |
| 8  |
|    |

# Line Breaks



|    |                   |                             |                             |                               |                   | 4 Uı                          | nits             |                   |                   | 3 Units          |                   | 21               | Jnits             |         | Direction |      | Di   | stribution 7 | Гуре                |
|----|-------------------|-----------------------------|-----------------------------|-------------------------------|-------------------|-------------------------------|------------------|-------------------|-------------------|------------------|-------------------|------------------|-------------------|---------|-----------|------|------|--------------|---------------------|
| #  | Player            | Line<br>Breaks<br>Attempted | Line<br>Breaks<br>Completed | Line Break<br>Completion<br>% | Attacking<br>Line | Attacking<br>Midfield<br>Line | Midfield<br>Line | Defensive<br>Line | Attacking<br>Line | Midfield<br>Line | Defensive<br>Line | Midfield<br>Line | Defensive<br>Line | Through | Around    | Over | Pass | Cross        | Ball<br>Progression |
| 30 | COTA Rodolfo      | 7                           | 4                           | 57%                           |                   |                               | 1                |                   | 4                 | 2                |                   |                  |                   | 1       |           | 6    | 7    |              |                     |
| 5  | AMBRIZ Fidel      | 4                           | 1                           | 25%                           |                   |                               |                  | 1                 | 1                 | 1                |                   | 1                |                   | 1       | 1         | 2    | 4    |              |                     |
| 6  | TESILLO William   | 25                          | 15                          | 60%                           |                   |                               | 1                |                   | 12                | 6                |                   | 6                |                   | 2       | 9         | 14   | 24   |              | 1                   |
| 7  | MORENO Ivan       | 12                          | 8                           | 66%                           |                   |                               |                  |                   | 2                 | 5                | 1                 | 4                |                   | 1       | 4         | 7    | 10   | 2            |                     |
| 13 | MENA Angel        | 3                           | 1                           | 33%                           |                   |                               |                  |                   |                   |                  |                   | 3                |                   |         | 1         | 2    | 1    | 2            |                     |
| 18 | VINAS Federico    | 2                           | 1                           | 50%                           |                   |                               |                  |                   | 1                 | 1                |                   |                  |                   | 2       |           |      | 2    |              |                     |
| 20 | PLATANO           | 3                           | 1                           | 33%                           |                   |                               |                  |                   |                   | 1                | 2                 |                  |                   | 1       | 1         | 1    | 3    |              |                     |
| 21 | BARREIRO Jaine    | 12                          | 9                           | 75%                           |                   |                               |                  |                   | 4                 | 5                | 1                 | 2                |                   | 2       | 4         | 6    | 12   |              |                     |
| 22 | FRIAS Adonis      | 8                           | 6                           | 75%                           |                   |                               |                  |                   | 6                 | 1                |                   | 1                |                   | 1       | 4         | 3    | 8    |              |                     |
| 24 | RODRIGUEZ Osvaldo | 6                           | 1                           | 16%                           |                   |                               |                  |                   | 1                 | 3                | 2                 |                  |                   | 1       | 1         | 4    | 5    | 1            |                     |
| 29 | ROMERO Lucas      | 10                          | 7                           | 70%                           |                   |                               |                  |                   | 2                 | 3                |                   | 4                | 1                 |         | 6         | 4    | 10   |              |                     |
| 11 | HERNANDEZ Elias   | 5                           | 4                           | 80%                           |                   |                               |                  |                   |                   | 1                |                   | 3                | 1                 |         | 2         | 3    | 4    | 1            |                     |
| 16 | FERNANDEZ Omar    | 2                           | 1                           | 50%                           |                   |                               |                  |                   |                   |                  |                   | 2                |                   |         | 1         | 1    | 2    |              |                     |
| 17 | LOPEZ Nicolas     |                             |                             |                               |                   |                               |                  |                   |                   |                  |                   |                  |                   |         |           |      |      |              |                     |
| 28 | RAMIREZ Jose      |                             |                             |                               |                   |                               |                  |                   |                   |                  |                   |                  |                   |         |           |      |      |              |                     |
| 32 | SANTOS Sebastian  |                             |                             |                               |                   |                               |                  |                   |                   |                  |                   |                  |                   |         |           |      |      |              |                     |

# Line Breaks



|    |                   |                             |                             |                               |                   | 4 U                           | nits             |                   | 3 Units           |                  |                   | 2 Units          |                   | Direction |        |      | Distribution Type |       |                     |
|----|-------------------|-----------------------------|-----------------------------|-------------------------------|-------------------|-------------------------------|------------------|-------------------|-------------------|------------------|-------------------|------------------|-------------------|-----------|--------|------|-------------------|-------|---------------------|
| #  | Player            | Line<br>Breaks<br>Attempted | Line<br>Breaks<br>Completed | Line Break<br>Completion<br>% | Attacking<br>Line | Attacking<br>Midfield<br>Line | Midfield<br>Line | Defensive<br>Line | Attacking<br>Line | Midfield<br>Line | Defensive<br>Line | Midfield<br>Line | Defensive<br>Line | Through   | Around | Over | Pass              | Cross | Ball<br>Progression |
| 1  | NISHIKAWA Shusaku | 18                          | 6                           | 33%                           |                   | 1                             |                  |                   | 4                 | 11               | 1                 | 1                |                   |           |        | 18   | 18                |       |                     |
| 3  | ITO Atsuki        | 4                           | 4                           | 100%                          |                   | 1                             |                  |                   | 1                 | 1                |                   | 1                |                   | 1         | 2      | 1    | 4                 |       |                     |
| 5  | HOIBRATEN Marius  | 5                           | 5                           | 100%                          |                   |                               |                  |                   | 2                 | 1                |                   | 2                |                   |           | 4      | 1    | 5                 |       |                     |
| 8  | KOIZUMI Yoshio    | 8                           | 7                           | 87%                           |                   |                               |                  | 1                 | 1                 | 4                |                   | 2                |                   | 3         | 2      | 3    | 8                 |       |                     |
| 11 | KANTE Jose        | 3                           | 3                           | 100%                          |                   |                               |                  | 1                 |                   | 1                | 1                 |                  |                   | 1         |        | 2    | 3                 |       |                     |
| 14 | SEKINE Takahiro   | 4                           | 3                           | 75%                           |                   |                               |                  |                   |                   | 2                | 1                 | 1                |                   | 4         |        |      | 3                 |       | 1                   |
| 15 | AKIMOTO Takahiro  | 7                           | 2                           | 28%                           |                   |                               |                  |                   |                   | 3                | 1                 | 2                | 1                 |           | 3      | 4    | 6                 | 1     |                     |
| 19 | IWAO Ken          | 17                          | 13                          | 76%                           |                   |                               |                  | 2                 | 4                 | 5                |                   | 6                |                   | 5         | 3      | 9    | 15                | 2     |                     |
| 21 | OKUBO Tomoaki     | 2                           | 1                           | 50%                           |                   |                               |                  |                   |                   | 1                | 1                 |                  |                   |           | 1      | 1    | 1                 |       | 1                   |
| 25 | YASUI Kaito       | 7                           | 5                           | 71%                           |                   |                               |                  |                   | 1                 | 4                |                   | 2                |                   | 4         | 2      | 1    | 7                 |       |                     |
| 28 | SCHOLZ Alexander  | 14                          | 9                           | 64%                           |                   |                               |                  |                   | 5                 | 3                | 1                 | 5                |                   | 2         | 7      | 5    | 14                |       |                     |
| 2  | SAKAI Hiroki      | 2                           |                             |                               |                   |                               |                  |                   |                   |                  | 1                 | 1                |                   |           | 1      | 1    | 2                 |       |                     |
| 10 | NAKAJIMA Shoya    | 1                           | 1                           | 100%                          |                   | 1                             |                  |                   |                   |                  |                   |                  |                   |           | 1      |      | 1                 |       |                     |
| 17 | SCHALK Alex       |                             |                             |                               |                   |                               |                  |                   |                   |                  |                   |                  |                   |           |        |      |                   |       |                     |
| 26 | OGIWARA Takuya    | 1                           | 1                           | 100%                          |                   |                               |                  |                   |                   | 1                |                   |                  |                   |           |        | 1    | 1                 |       |                     |

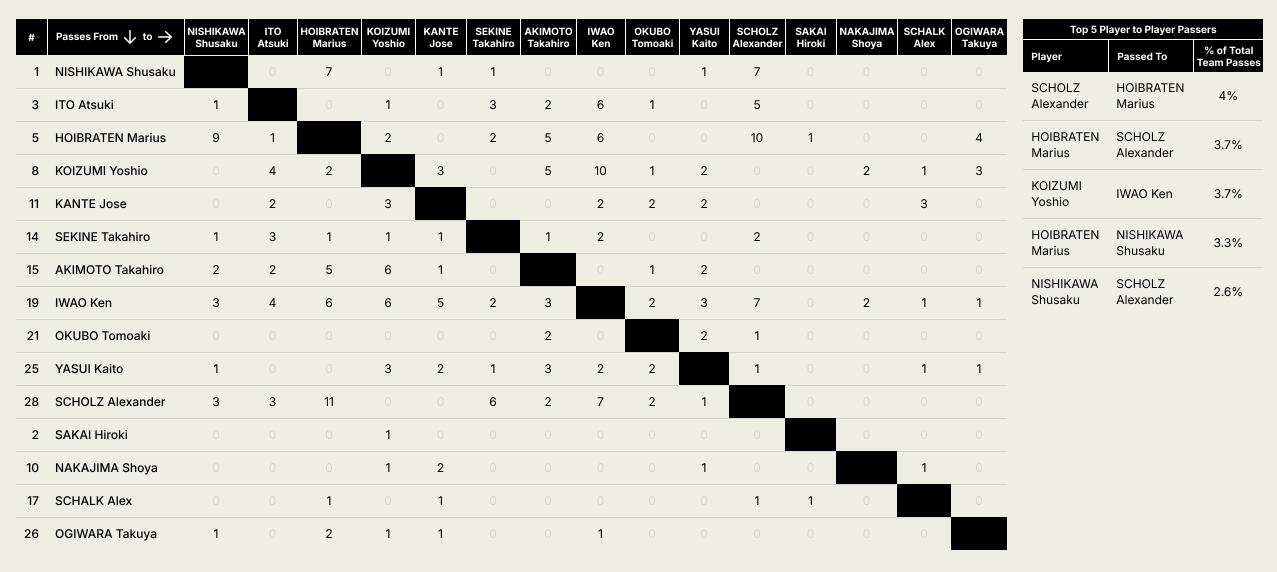
# **Passing Networks**



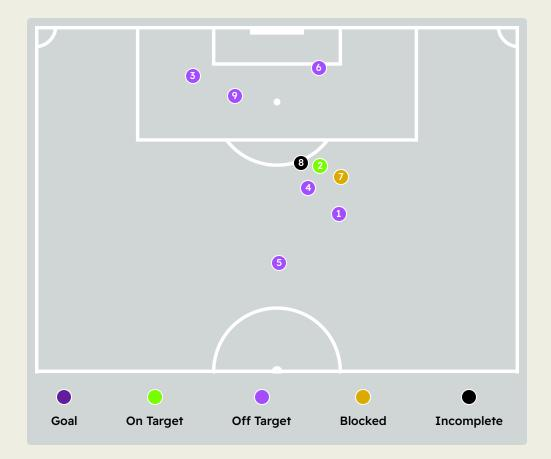
| #  | Passes From $\downarrow \downarrow$ to $\rightarrow$ | СОТА    | AMBRIZ | TESILLO | MORENO | MENA  | VINAS    | PLATANO | BARREIRO | FRIAS  | RODRIGUEZ | ROMERO | HERNANDEZ | FERNANDEZ | LOPEZ   | RAMIREZ | SANTOS    | Το              | 5 Player to Player Pas | sers                      |
|----|--|---------|--------|---------|--------|-------|----------|---------|----------|--------|-----------|--------|-----------|-----------|---------|---------|-----------|-----------------|------------------------|---------------------------|
|    |  | Rodolfo | Fidel  | William | Ivan   | Angel | Federico |         | Jaine    | Adonis | Osvaldo   | Lucas  | Elias     | Omar      | Nicolas | Jose    | Sebastian | Player          | Passed To              | % of Total Team<br>Passes |
| 30 | COTA Rodolfo   |         | 0      | 3       |        | 1     | 1        |         | 5        | 3      |           |        | 1         | 1         |         |         |           | FRIAS           | TESILLO                | 5.5%                      |
| 5  | AMBRIZ Fidel   |         |        | 12      | 3      | 1     |          | 3       | 2        | 8      |           | 8      |           |           |         |         |           | Adonis          | William                | 3.3 /8                    |
| 6  | TESILLO William                                      | 3       | 6      |         | 0      | 0     | 3        | 4       | 2        | 11     | 13        | 6      | 1         |           |         |         |           | FRIAS<br>Adonis | BARREIRO<br>Jaine      | 4.9%                      |
| 7  | MORENO Ivan  |         | 1      | 0       |        | 9     | 0        |         | 2        | 2      |           | 5      |           |           |         |         |           | TESILLO         | RODRIGUEZ              | 3.8%                      |
| 13 | MENA Angel   |         | 5      |         | 5      |       | 2        |         | 5        | 1      |           | 6      |           |           |         |         |           | William         | Osvaldo                | 3.0 /0                    |
| 18 | VINAS Federico                                       |         | 4      |         | 0      | 1     |          | 2       | 0        |        | 1         | 2      |           |           |         |         |           | AMBRIZ<br>Fidel | TESILLO<br>William     | 3.5%                      |
| 20 | PLATANO  |         | 3      | 1       | 1      | 1     | 0        |         | 0        |        | 2         | 2      |           |           |         |         |           | ROMERO          | FRIAS                  | 0.5%                      |
| 21 | BARREIRO Jaine                                       |         | 5      |         | 9      | 4     | 0        | 0       |          | 11     | 1         | 4      | 2         |           |         |         | 2         | Lucas           |                        | 3.5%                      |
| 22 | FRIAS Adonis   | 2       | 1      | 19      |        | 1     |          | 1       | 17       |        | 4         | 2      | 1         |           |         |         | 1         |                 |                        |                           |
| 24 | RODRIGUEZ Osvaldo                                    | 1       | 7      | 11      |        |       |          | 3       |          |        |           |        |           |           |         |         |           |                 |                        |                           |
| 29 | ROMERO Lucas   |         | 2      | 4       | 9      | 6     |          | 2       | 7        | 12     | 1         |        | 0         | 5         | 1       |         |           |                 |                        |                           |
| 11 | HERNANDEZ Elias                                      |         |        |         |        |       | 1        |         |          |        |           | 1      |           | 2         | 2       |         |           |                 |                        |                           |
| 16 | FERNANDEZ Omar                                       | 1       |        |         |        |       |          |         |          | 1      |           | 4      | 3         |           |         | 2       |           |                 |                        |                           |
| 17 | LOPEZ Nicolas  |         |        |         |        |       |          |         |          |        |           |        | 0         | 0         |         |         |           |                 |                        |                           |
| 28 | RAMIREZ Jose   |         |        |         |        |       |          |         |          | 1      |           | 2      |           | 1         | 0       |         |           |                 |                        |                           |
| 32 | SANTOS Sebastian                                     |         |        |         |        |       |          |         | 1        |        |           |        | 1         | 1         | 0       | 0       |           |                 |                        |                           |

#### **Passing Networks**







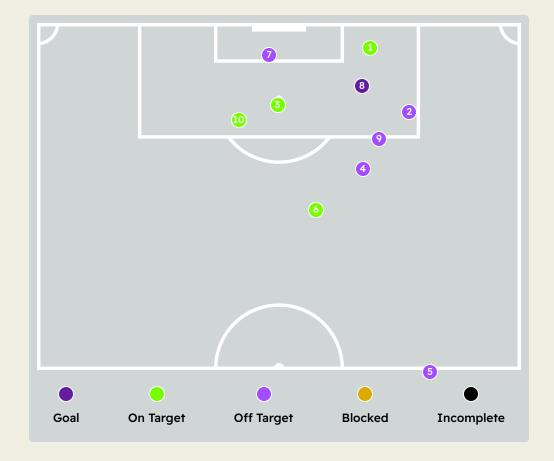












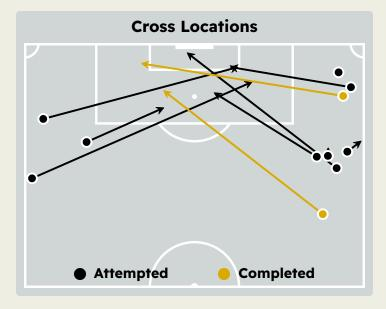


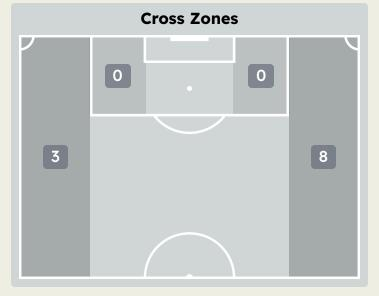




#

# **Crosses (Open Play)**





| Inswing    | 1      |        |                  |         |    |
|------------|--------|--------|------------------|---------|----|
| Outswing   |        |        | 7                |         |    |
| Driven     | 2      |        |                  |         |    |
| Lofted     | 1      |        |                  |         |    |
| Cutback    |        |        |                  |         |    |
| Push Cross |        |        |                  |         |    |
| Total      |        |        |                  | 11      |    |
|            | 0      | 3      | 6                | 9       | 12 |
|            | Ŭ      | Ū      | Ū                | 3       | 12 |
|            |        |        |                  |         |    |
|            |        |        |                  |         |    |
| Atte       | mpted  |        | Cor              | npleted |    |
|            | -      |        | Сог              | npleted |    |
|            | empted |        | Cor              | npleted |    |
|            | -      |        | Cor              | npleted |    |
|            | 1      |        |                  | 2       |    |
|            | 1      |        | Cor<br>s Attempt | 2       |    |
|            | 1      | Crosse | s Attempt        | 2       |    |
|            | 1      | Crosse |                  | 2       |    |
|            | 1      | Crosse | s Attempt        | 2       |    |

RIGHT MIDFIELD

**Delivery Type** 

|                   |         |          |        |        |         |               | 1.1.1              |
|-------------------|---------|----------|--------|--------|---------|---------------|--------------------|
| Player            | Inswing | Outswing | Driven | Lofted | Cutback | Push<br>Cross | Total<br>Attempted |
| COTA Rodolfo      | 0       | 0        | 0      | 0      | 0       | 0             | 0                  |
| AMBRIZ Fidel      |         |          | 1      |        |         |               | 1                  |
| TESILLO William   |         |          |        |        |         |               |                    |
| MORENO Ivan       |         | 2        |        |        |         |               | 2                  |
| MENA Angel        | 1       |          |        |        |         |               | 1                  |
| VINAS Federico    |         |          |        |        |         |               |                    |
| PLATANO           |         |          |        |        |         |               |                    |
| BARREIRO Jaine    |         |          |        |        |         |               |                    |
| FRIAS Adonis      |         |          |        |        |         |               |                    |
| RODRIGUEZ Osvaldo |         | 1        |        |        |         |               | 1                  |
| ROMERO Lucas      |         |          |        |        |         |               |                    |
| HERNANDEZ Elias   |         | 2        |        |        |         |               | 2                  |
| FERNANDEZ Omar    |         |          |        |        |         |               |                    |
| LOPEZ Nicolas     |         | 1        | 1      |        |         |               | 2                  |
| RAMIREZ Jose      |         |          |        | 1      |         |               | 1                  |
| SANTOS Sebastian  |         | 1        |        |        |         |               | 1                  |
|                   |         |          |        |        |         |               |                    |



#

3

5

8

11

14

15

19

21

25

28

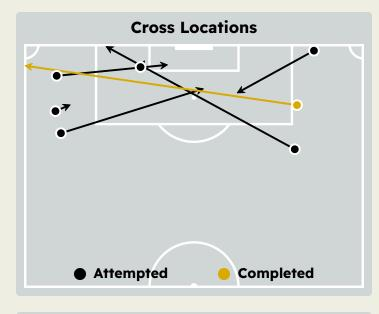
2

10

17

26

### **Crosses (Open Play)**





#### Inswing 1 Outswing 1 Driven 1 Lofted 3 Cutback Push Cross 1 Total 2 6 8 0 4 Attempted Completed **Most Crosses Attempted AKIMOTO** Takahiro LEFT BACK

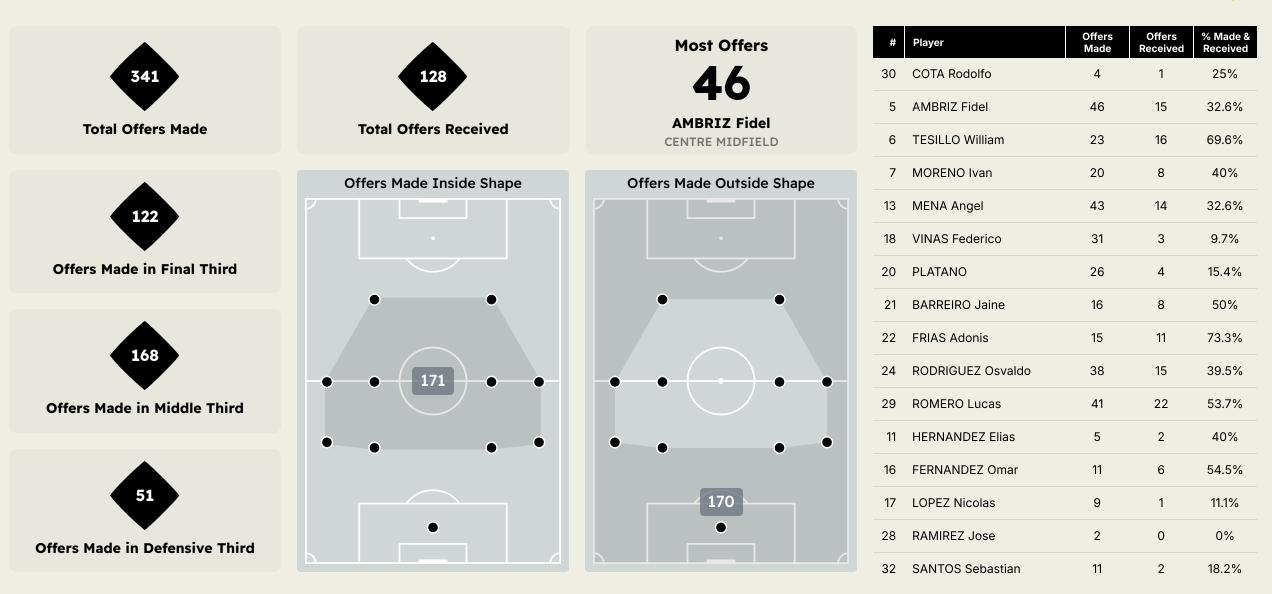
**Delivery Type** 

|                   | 1       | _        |        | ,      |         |               |                    |
|-------------------|---------|----------|--------|--------|---------|---------------|--------------------|
| Player            | Inswing | Outswing | Driven | Lofted | Cutback | Push<br>Cross | Total<br>Attempted |
| NISHIKAWA Shusaku |         |          |        |        |         |               |                    |
| ITO Atsuki        |         |          |        |        |         |               |                    |
| HOIBRATEN Marius  |         |          |        |        |         |               |                    |
| KOIZUMI Yoshio    |         |          |        |        |         |               |                    |
| KANTE Jose        |         |          |        |        |         |               |                    |
| SEKINE Takahiro   |         |          |        |        |         |               |                    |
| AKIMOTO Takahiro  | 1       |          | 1      |        |         |               | 2                  |
| IWAO Ken          |         |          |        |        |         |               |                    |
| OKUBO Tomoaki     |         |          |        | 2      |         |               | 2                  |
| YASUI Kaito       |         | 1        |        |        |         |               | 1                  |
| SCHOLZ Alexander  |         |          |        |        |         |               |                    |
| SAKAI Hiroki      |         |          |        |        |         |               |                    |
| NAKAJIMA Shoya    |         |          |        |        |         |               |                    |
| SCHALK Alex       |         |          |        |        |         | 1             | 1                  |
| OGIWARA Takuya    |         |          |        | 1      |         |               | 1                  |



### **Offering to Receive**

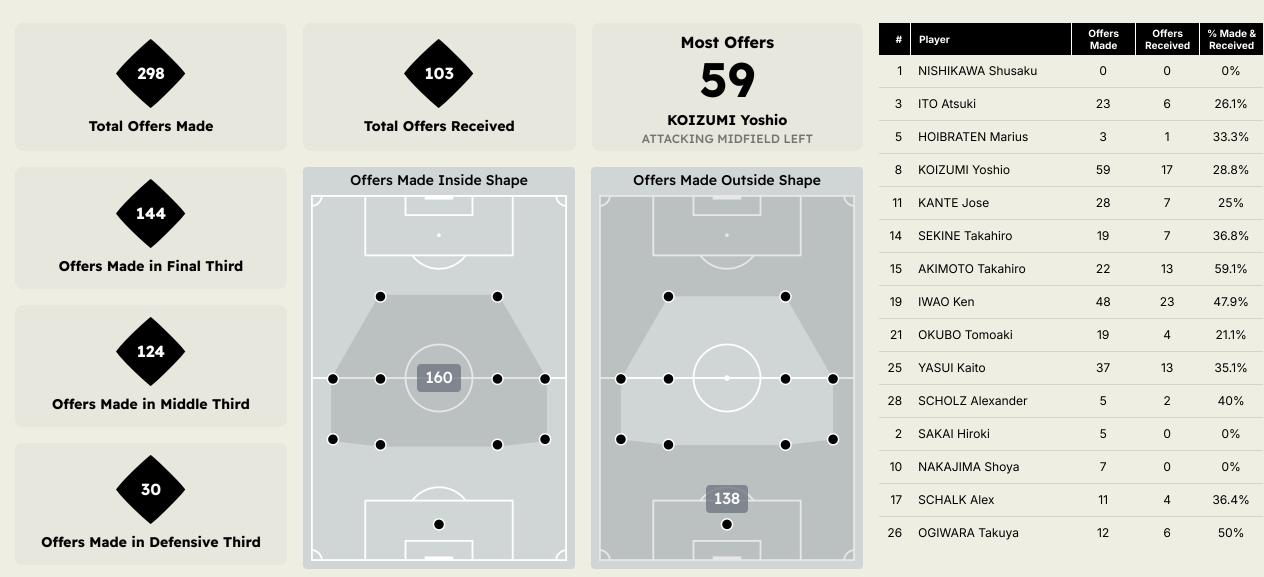




### **Offering to Receive**

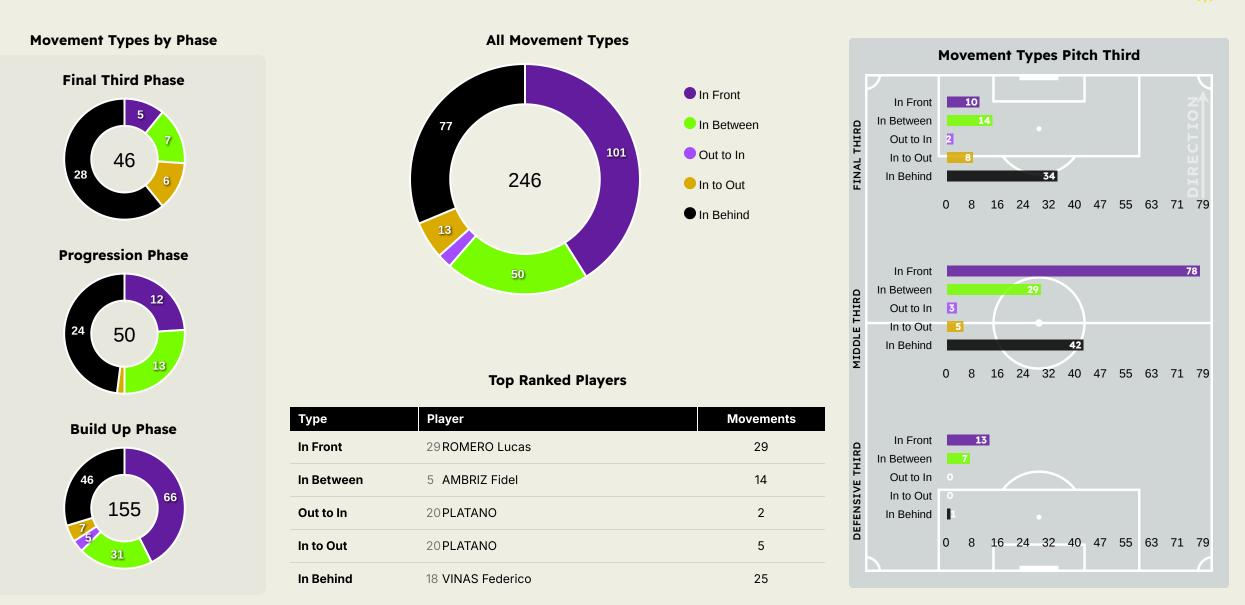






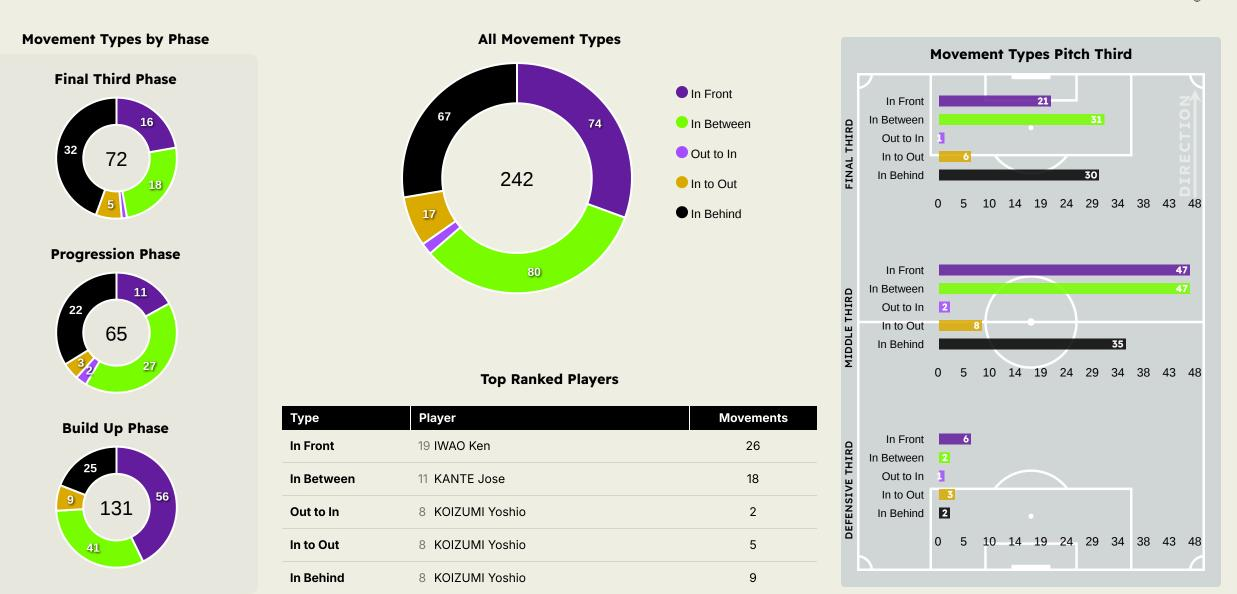
#### **Movement to Receive**





#### **Movement to Receive**









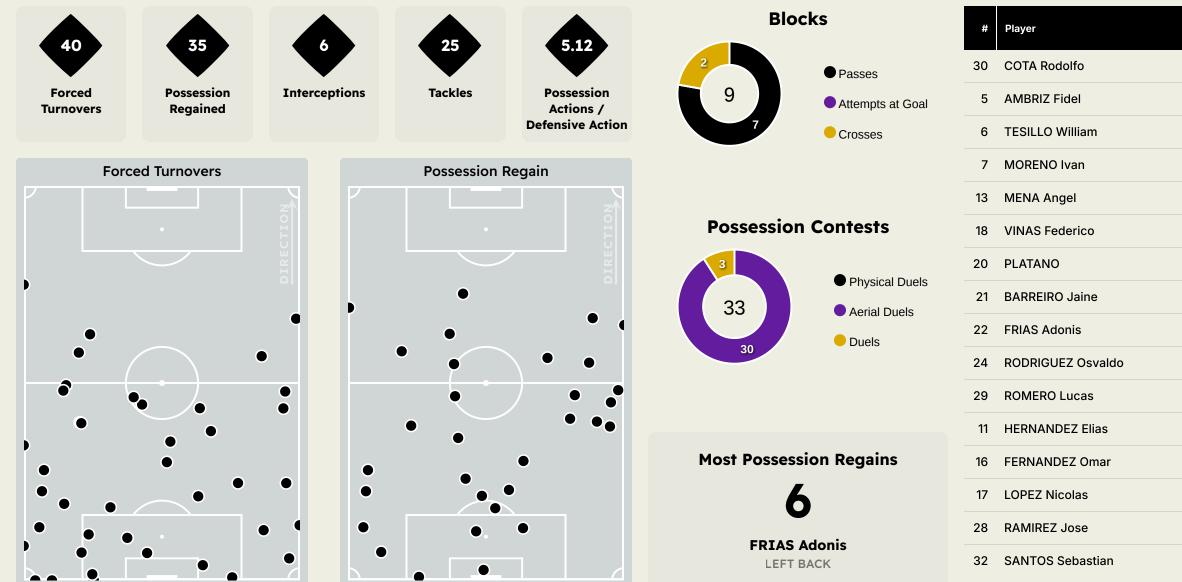


# **OUT OF POSSESSION**

Club León v Urawa Reds



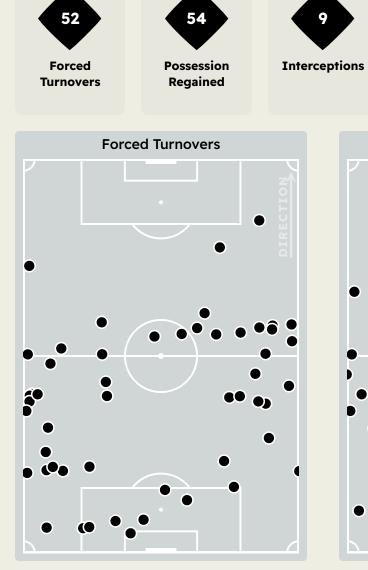
#### **Defensive Actions**

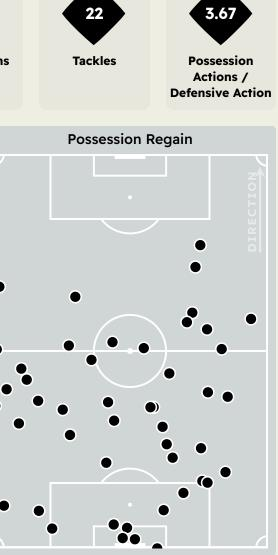


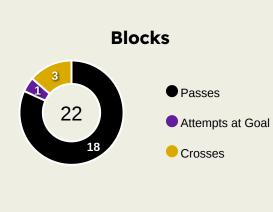
**Club León** 

3.67

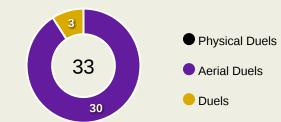
#### **Defensive Actions**







#### **Possession Contests**



#### **Most Possession Regains**

12

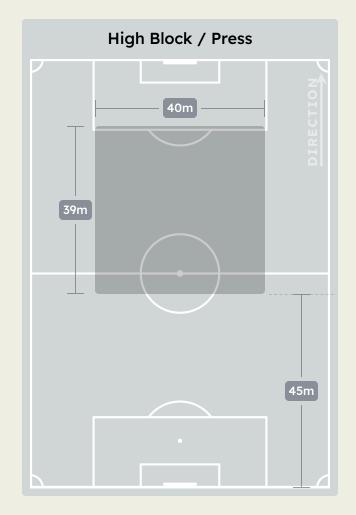
**SCHOLZ Alexander RIGHT CENTRE BACK** 

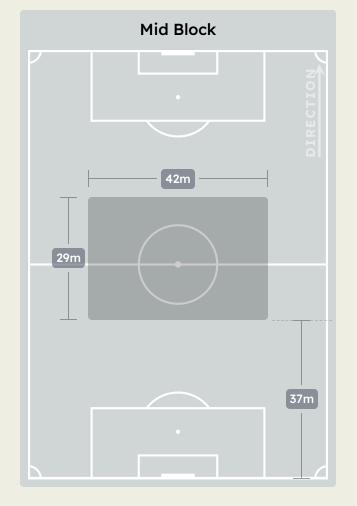
| #  | Player            | Total<br>Possession<br>Regains |
|----|-------------------|--------------------------------|
| 1  | NISHIKAWA Shusaku | 7                              |
| 3  | ITO Atsuki        | 2                              |
| 5  | HOIBRATEN Marius  | 4                              |
| 8  | KOIZUMI Yoshio    | 1                              |
| 11 | KANTE Jose        | 1                              |
| 14 | SEKINE Takahiro   | 6                              |
| 15 | AKIMOTO Takahiro  | 4                              |
| 19 | IWAO Ken          | 11                             |
| 21 | OKUBO Tomoaki     |                                |
| 25 | YASUI Kaito       | 5                              |
| 28 | SCHOLZ Alexander  | 12                             |
| 2  | SAKAI Hiroki      |                                |
| 10 | NAKAJIMA Shoya    | 1                              |
| 17 | SCHALK Alex       |                                |
| 26 | OGIWARA Takuya    |                                |

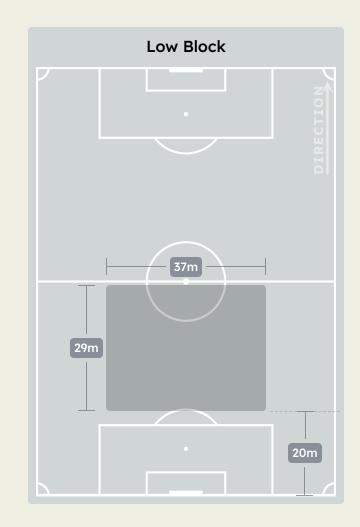
Urawa Reds

# **Defensive Line Height & Team Length**



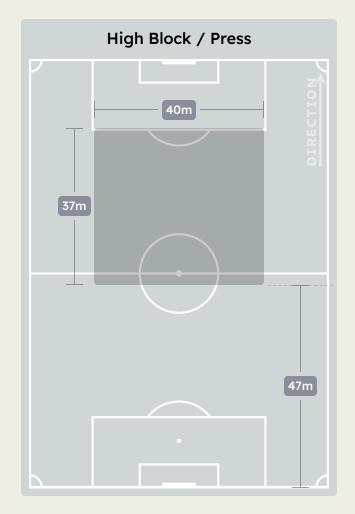


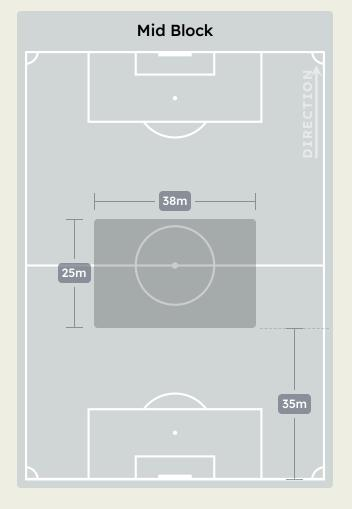


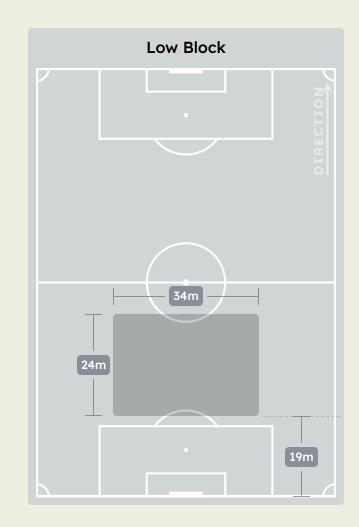


# **Defensive Line Height & Team Length**



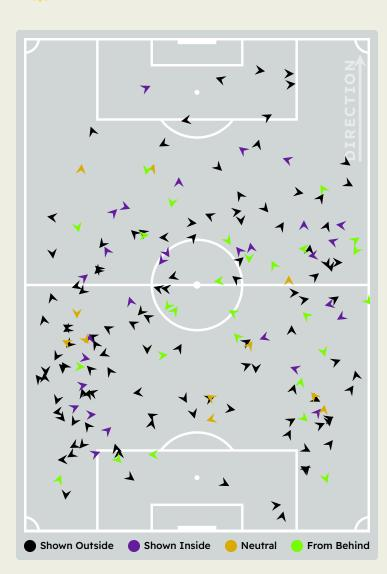






#### **Defensive Pressure**

**Club León** 





ITO Atsuki

RIGHT

**Most Direct Pressures** 

**FRIAS Adonis** 

LEFT BACK

**Most Direct Pressures** < **DEFENSIVE MIDFIELD CENTRE** Shown Outside Shown Inside Overtral



From Behind







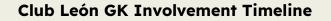


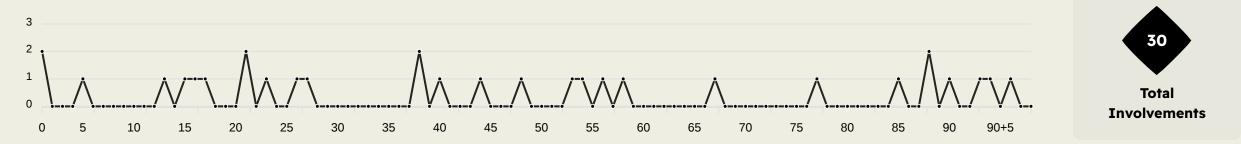
# GOALKEEPING

**Club León v Urawa Reds** 

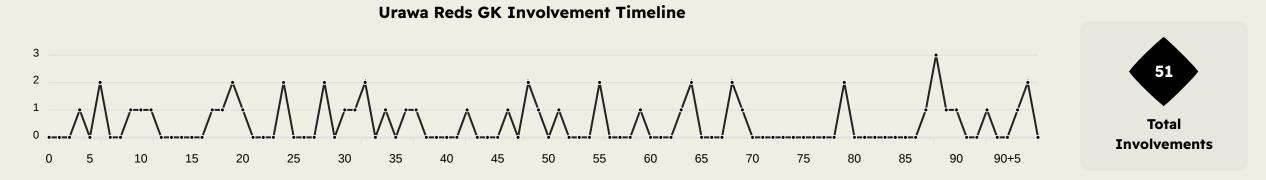
# **Goalkeeping Involvement**

👸 Club León



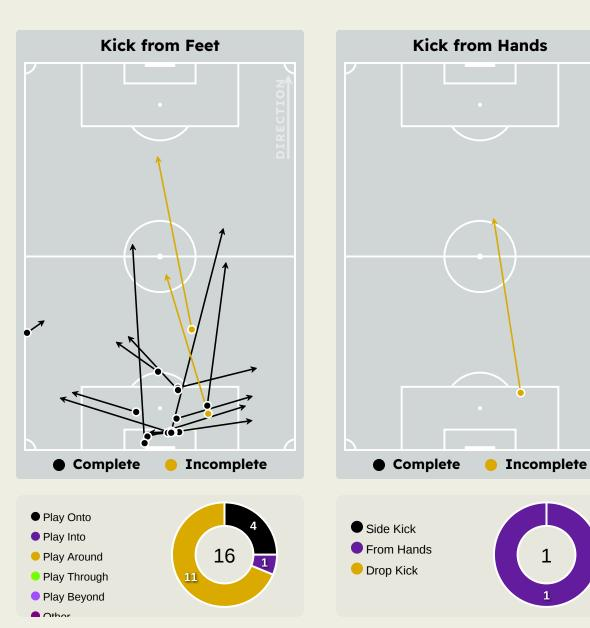


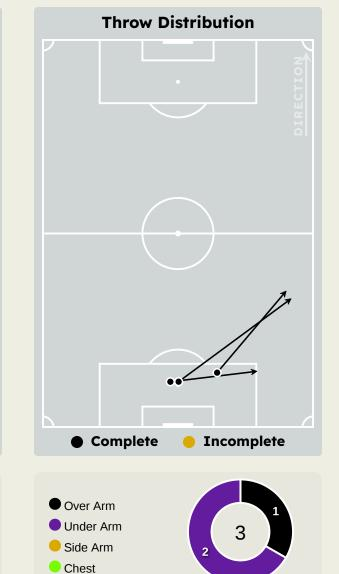


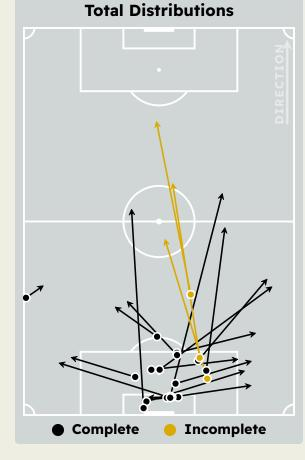


# **Goalkeeping Distribution**









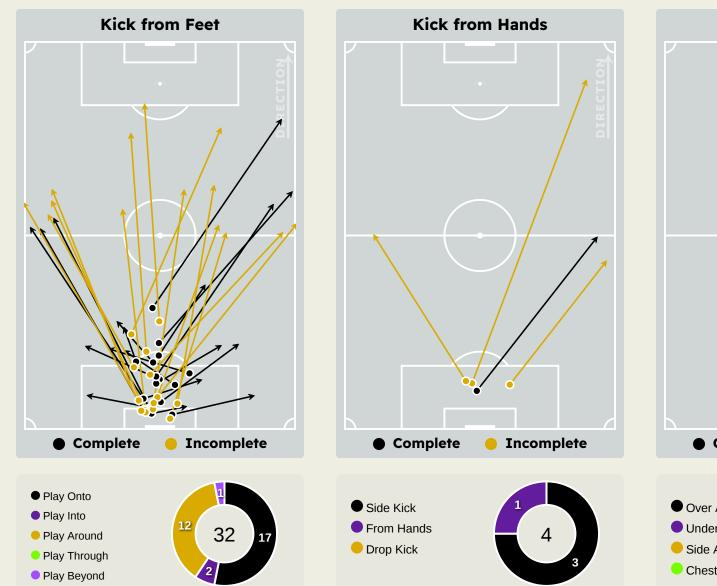


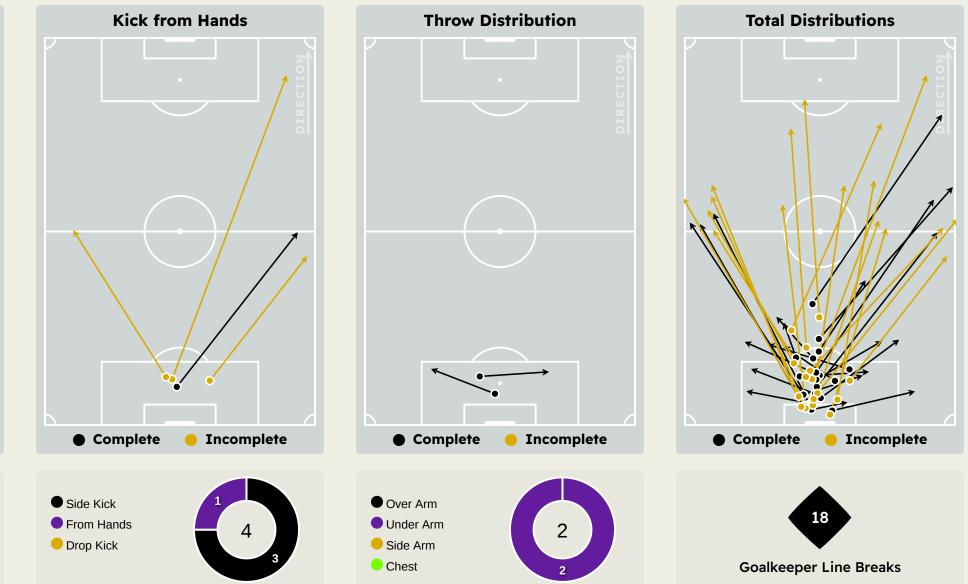
**Goalkeeper Line Breaks** 

# **Goalkeeping Distribution**

Othor

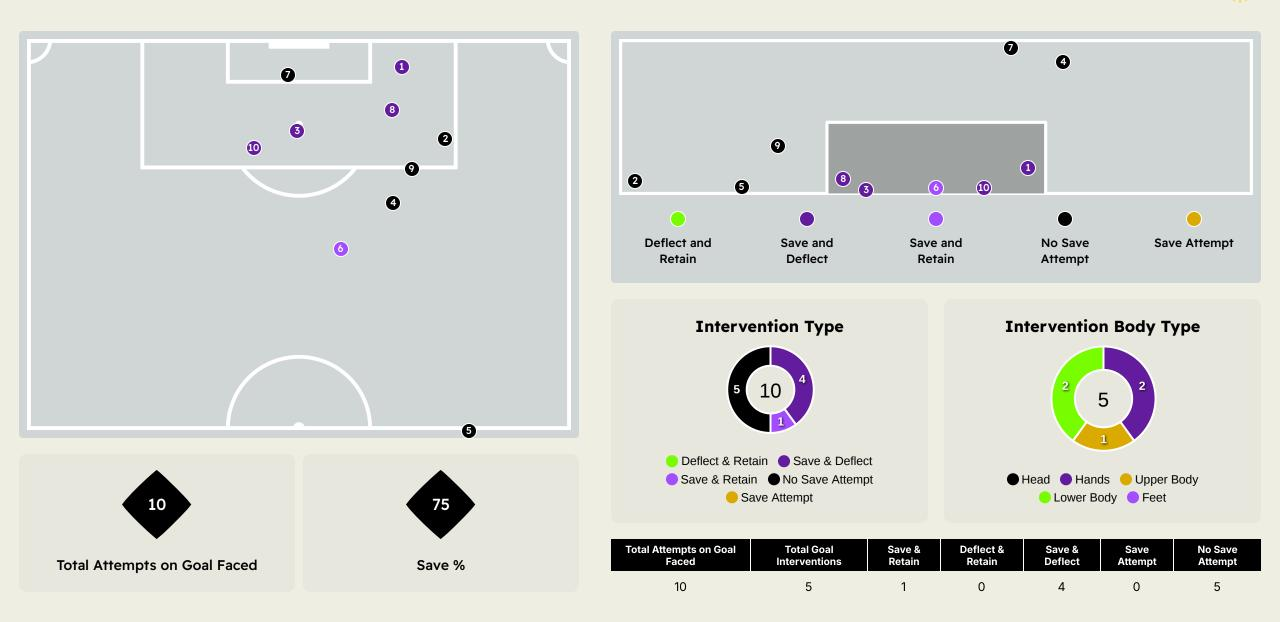
Urawa Reds





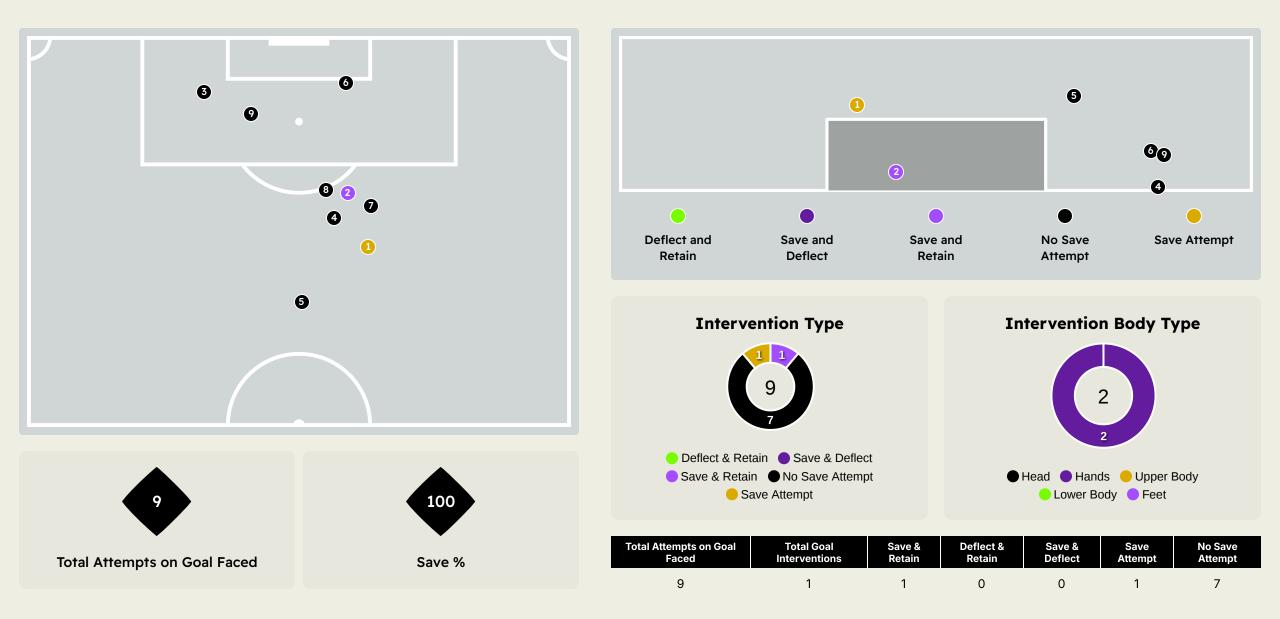
#### **Goal Prevention**





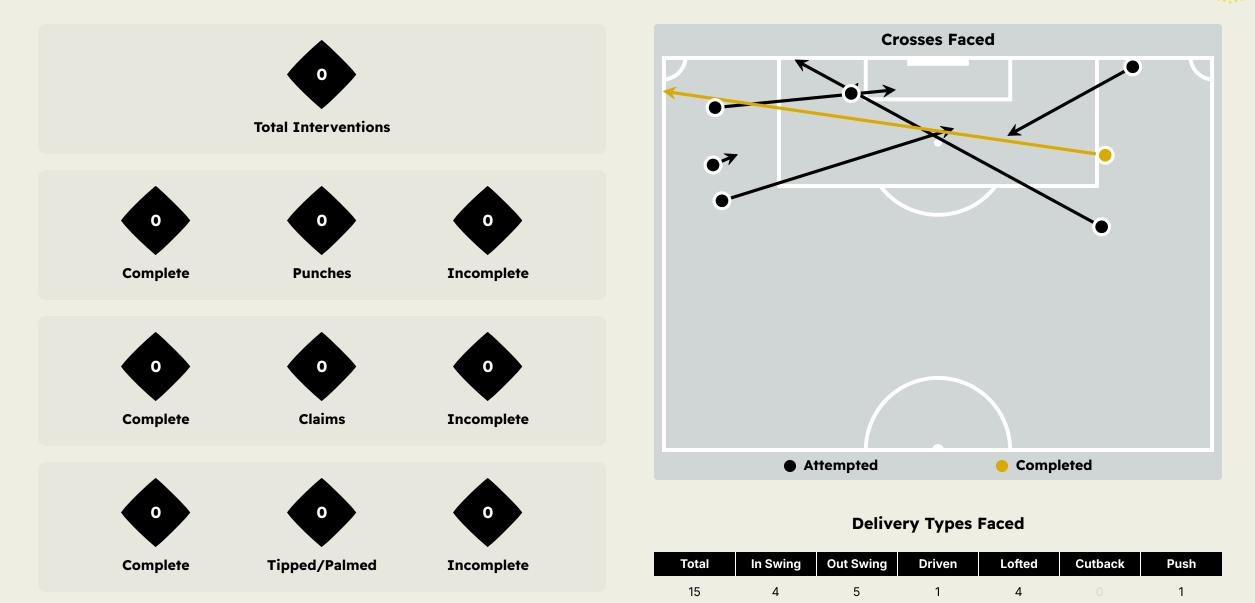
#### **Goal Prevention**





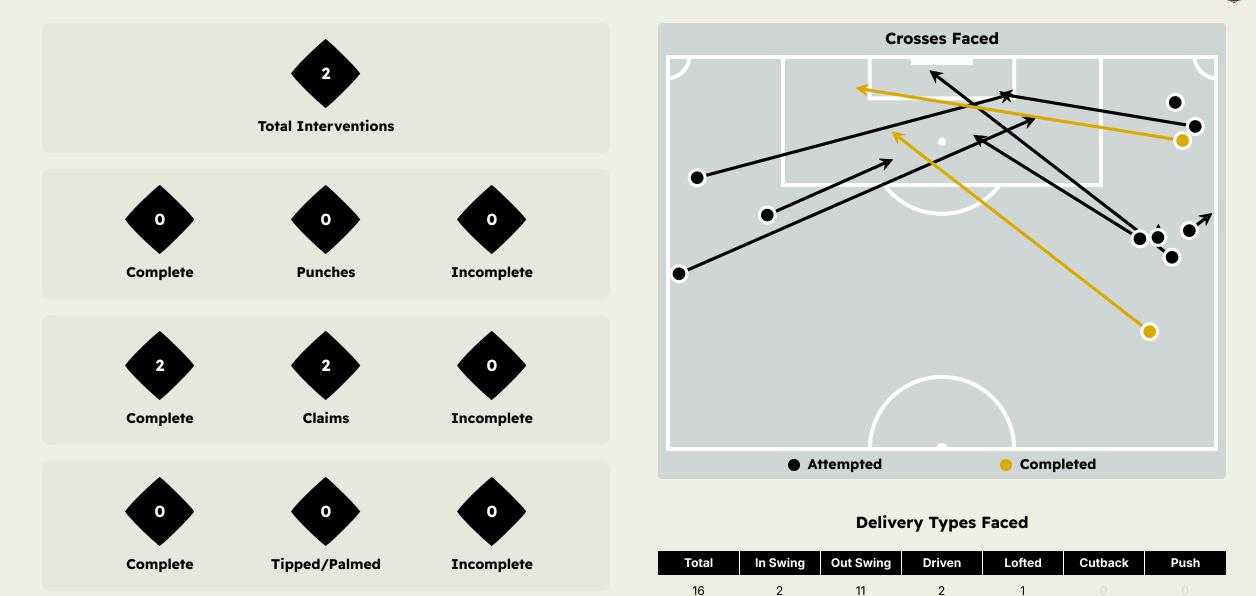
# **Aerial Control**





#### **Aerial Control**







FIFA CLUB WORLD CUP Saudi Arabia 2023



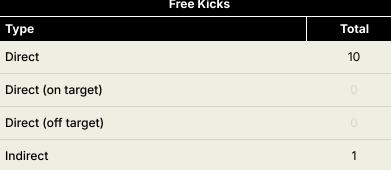
## SET PLAYS

Club León v Urawa Reds

### **Set Plays - Corners**



|                  |                 | Corners - First Contact             | Delivery Type        | From Left<br>Side | From Right<br>Side | Total      |
|------------------|-----------------|-------------------------------------|----------------------|-------------------|--------------------|------------|
| 4                | 0               |                                     | Direct to Area       | 1                 | 1                  | 2          |
| Total Se         | et Plays        |                                     | Short                |                   | 1                  | 1          |
| 11               | •               |                                     | Edge of Penalty Area |                   |                    | Ο          |
| Total Free Kicks | Total Penalties |                                     | Delivery Style       |                   |                    | Total      |
|                  |                 |                                     | Inswing              |                   |                    | 0          |
| 3                | 26              |                                     | Outswing             |                   |                    | 2          |
|                  | 20              | Club León – Urawa Reds              | Driven               |                   |                    | 0          |
| Total Corners    | Total Throw Ins |                                     |                      |                   |                    |            |
| Free H           | Kicks           |                                     |                      |                   |                    |            |
| Туре             | Total           | First Contacts on Club León Crosses | То                   | p 5 Player First  | Contacts           |            |
| Direct           | 10              |                                     |                      |                   |                    | <b>T</b> 1 |





By Club León



By Urawa Reds

| Top 5 Player First Contacts |            |       |  |  |  |  |  |  |  |
|-----------------------------|------------|-------|--|--|--|--|--|--|--|
| Player                      | Team       | Total |  |  |  |  |  |  |  |
| MORENO Ivan                 | Club León  | 1     |  |  |  |  |  |  |  |
| VINAS Federico              | Club León  | 1     |  |  |  |  |  |  |  |
| SCHOLZ Alexander            | Urawa Reds | 1     |  |  |  |  |  |  |  |

### **Set Plays - Corners**



|                     |                 | Corners - Fi        | rst Contact       | Delivery Type        | From Left<br>Side | From Right<br>Side | Total |
|---------------------|-----------------|---------------------|-------------------|----------------------|-------------------|--------------------|-------|
| 33                  | 3               | 0                   | 0                 | Direct to Area       | 3                 | 3                  | 6     |
| Total Se            | t Plays         | B B                 | R                 | Short                | 1                 |                    | 1     |
|                     |                 |                     |                   | Edge of Penalty Area |                   |                    |       |
| 18                  |                 |                     |                   | Delivery Style       |                   |                    | Total |
| Total Free Kicks    | Total Penalties |                     |                   | Inswing              |                   |                    | 3     |
|                     |                 |                     | $\overline{}$     | Outswing             |                   |                    | 2     |
| 7                   | 8               | Urawa Reds          | 😑 Club León       | Driven               |                   |                    |       |
| Total Corners       | Total Throw Ins |                     |                   | То                   | p 5 Player Firs   | t Contacts         |       |
| Free                | (icks           |                     |                   | Player               |                   | Team               | Total |
| Туре                | Total           | First Contacts on U | rawa Reds Crosses | PLATANO              |                   | Club León          | 3     |
| Direct              | 15              |                     | •                 | AKIMOTO Takahiro     |                   | Urawa Reds         | 1     |
| Direct (on target)  |                 | 3                   | 4                 | OKUBO Tomoaki        |                   | Urawa Reds         | 1     |
| Direct (off target) | 1               |                     |                   | SCHOLZ Alexander     |                   | Urawa Reds         | 1     |
| Indirect            | 3               | By Urawa Reds       | By Club León      | FRIAS Adonis         |                   | Club León          | 1     |







# INDIVIDUAL DATA IN POSSESSION





#### **In Possession - Distributions**



| #  | Player            | Passes<br>Attempted | Passes<br>Completed | Pass<br>Completion<br>% | Switches of<br>Play | Crosses<br>Attempted | Crosses<br>Completed | Line Breaks<br>Attempted | Line Breaks<br>Completed | Line Break<br>Completion<br>% | Ball<br>Progressions | Take Ons | Step Ins | Attempts at<br>Goal | Goals |
|----|-------------------|---------------------|---------------------|-------------------------|---------------------|----------------------|----------------------|--------------------------|--------------------------|-------------------------------|----------------------|----------|----------|---------------------|-------|
| 30 | COTA Rodolfo      | 20                  | 17                  | 85%                     | 0                   | 0                    | 0                    | 7                        | 4                        | 57%                           | 0                    | 0        | 0        | 0                   | 0     |
| 5  | AMBRIZ Fidel      | 42                  | 37                  | 88%                     |                     | 1                    |                      | 4                        | 1                        | 25%                           |                      |          |          | 1                   |       |
| 6  | TESILLO William   | 64                  | 50                  | 78%                     | 1                   |                      |                      | 25                       | 15                       | 60%                           | 5                    | 1        | 4        |                     |       |
| 7  | MORENO Ivan       | 35                  | 30                  | 86%                     |                     | 2                    | 1                    | 12                       | 8                        | 66%                           |                      |          |          |                     |       |
| 13 | MENA Angel        | 29                  | 25                  | 86%                     |                     | 5                    | 1                    | 3                        | 1                        | 33%                           | 3                    | 2        | 1        |                     |       |
| 18 | VINAS Federico    | 14                  | 10                  | 71%                     |                     |                      |                      | 2                        | 1                        | 50%                           | 1                    |          | 1        | 4                   |       |
| 20 | PLATANO           | 16                  | 10                  | 62%                     | 1                   |                      |                      | 3                        | 1                        | 33%                           |                      |          |          | 2                   |       |
| 21 | BARREIRO Jaine    | 48                  | 40                  | 83%                     | 1                   |                      |                      | 12                       | 9                        | 75%                           | 4                    |          | 4        |                     |       |
| 22 | FRIAS Adonis      | 51                  | 49                  | 96%                     |                     |                      |                      | 8                        | 6                        | 75%                           |                      |          |          | 1                   |       |
| 24 | RODRIGUEZ Osvaldo | 36                  | 30                  | 83%                     |                     | 1                    |                      | 6                        | 1                        | 16%                           |                      |          |          |                     |       |
| 29 | ROMERO Lucas      | 57                  | 49                  | 86%                     |                     |                      |                      | 10                       | 7                        | 70%                           |                      |          |          | 1                   |       |
| 11 | HERNANDEZ Elias   | 10                  | 9                   | 90%                     |                     | 3                    | 2                    | 5                        | 4                        | 80%                           |                      |          |          |                     |       |
| 16 | FERNANDEZ Omar    | 15                  | 13                  | 87%                     |                     |                      |                      | 2                        | 1                        | 50%                           |                      |          |          |                     |       |
| 17 | LOPEZ Nicolas     |                     |                     |                         |                     | 2                    |                      |                          |                          |                               |                      |          |          |                     |       |
| 28 | RAMIREZ Jose      | 6                   | 5                   | 83%                     |                     | 1                    |                      |                          |                          |                               |                      |          |          |                     |       |
| 32 | SANTOS Sebastian  | 5                   | 4                   | 80%                     |                     | 1                    |                      |                          |                          |                               |                      |          |          |                     |       |

### In Possession - Offers & Receptions



|                      |              | Offer movement types |            |           |           |           |             |                 |  |  |  |
|----------------------|--------------|----------------------|------------|-----------|-----------|-----------|-------------|-----------------|--|--|--|
| # Player             | Total Offers | In Front             | In Between | Out to In | In to Out | In Behind | No Movement | Offers Received |  |  |  |
| 30 COTA Rodolfo      | 4            |                      |            |           |           |           | 4           | 1               |  |  |  |
| 5 AMBRIZ Fidel       | 46           | 28                   | 14         |           | 1         | 1         | 2           | 15              |  |  |  |
| 6 TESILLO William    | 23           | 3                    |            |           |           | 3         | 17          | 16              |  |  |  |
| 7 MORENO Ivan        | 20           | 9                    | 1          | 1         |           | 5         | 4           | 8               |  |  |  |
| 13 MENA Angel        | 43           | 4                    | 7          |           | 1         | 16        | 15          | 14              |  |  |  |
| 18 VINAS Federico    | 31           |                      | 5          |           | 1         | 25        |             | 3               |  |  |  |
| 20 PLATANO           | 26           | 2                    | 7          | 2         | 5         | 6         | 4           | 4               |  |  |  |
| 21 BARREIRO Jaine    | 16           | 4                    |            | 1         |           | 3         | 8           | 8               |  |  |  |
| 22 FRIAS Adonis      | 15           | 3                    |            |           | 1         |           | 11          | 11              |  |  |  |
| 24 RODRIGUEZ Osvaldo | 38           | 6                    | 3          |           | 1         | 9         | 19          | 15              |  |  |  |
| 29 ROMERO Lucas      | 41           | 29                   | 5          |           | 2         |           | 5           | 22              |  |  |  |
| 11 HERNANDEZ Elias   | 5            | 3                    |            |           |           | 1         | 1           | 2               |  |  |  |
| 16 FERNANDEZ Omar    | 11           | 6                    | 1          |           |           |           | 4           | 6               |  |  |  |
| 17 LOPEZ Nicolas     | 9            | 1                    | 2          | 1         | 1         | 4         |             | 1               |  |  |  |
| 28 RAMIREZ Jose      | 2            |                      |            |           |           | 1         | 1           |                 |  |  |  |
| 32 SANTOS Sebastian  | 11           | 3                    | 5          |           |           | 3         |             | 2               |  |  |  |

#### **In Possession - Distributions**



| #  | Player            | Passes<br>Attempted | Passes<br>Completed | Pass<br>Completion<br>% | Switches of<br>Play | Crosses<br>Attempted | Crosses<br>Completed | Line Breaks<br>Attempted | Line Breaks<br>Completed | Line Break<br>Completion<br>% | Ball<br>Progressions | Take Ons | Step Ins | Attempts at<br>Goal | Goals |
|----|-------------------|---------------------|---------------------|-------------------------|---------------------|----------------------|----------------------|--------------------------|--------------------------|-------------------------------|----------------------|----------|----------|---------------------|-------|
| 1  | NISHIKAWA Shusaku | 38                  | 21                  | 55%                     | 0                   | 0                    | 0                    | 18                       | 6                        | 33%                           | 0                    | 0        | 0        | 0                   | 0     |
| 3  | ITO Atsuki        | 21                  | 19                  | 90%                     |                     |                      |                      | 4                        | 4                        | 100%                          |                      |          |          | 3                   |       |
| 5  | HOIBRATEN Marius  | 44                  | 40                  | 91%                     |                     |                      |                      | 5                        | 5                        | 100%                          |                      |          |          |                     |       |
| 8  | KOIZUMI Yoshio    | 39                  | 33                  | 85%                     |                     |                      |                      | 8                        | 7                        | 87%                           | 1                    | 1        |          |                     |       |
| 11 | KANTE Jose        | 19                  | 14                  | 74%                     | 1                   |                      |                      | 3                        | 3                        | 100%                          | 1                    | 1        |          | 2                   |       |
| 14 | SEKINE Takahiro   | 16                  | 12                  | 75%                     |                     |                      |                      | 4                        | 3                        | 75%                           | 2                    |          | 2        |                     |       |
| 15 | AKIMOTO Takahiro  | 29                  | 22                  | 76%                     |                     | 2                    |                      | 7                        | 2                        | 28%                           |                      |          |          |                     |       |
| 19 | IWAO Ken          | 51                  | 45                  | 88%                     | 1                   | 7                    | 3                    | 17                       | 13                       | 76%                           |                      |          |          |                     |       |
| 21 | OKUBO Tomoaki     | 6                   | 5                   | 83%                     |                     | 2                    |                      | 2                        | 1                        | 50%                           | 4                    |          | 4        | 2                   |       |
| 25 | YASUI Kaito       | 22                  | 17                  | 77%                     |                     | 1                    |                      | 7                        | 5                        | 71%                           | 1                    | 1        |          |                     |       |
| 28 | SCHOLZ Alexander  | 41                  | 35                  | 85%                     |                     |                      |                      | 14                       | 9                        | 64%                           | 1                    |          | 1        |                     |       |
| 2  | SAKAI Hiroki      | 5                   | 3                   | 60%                     |                     |                      |                      | 2                        |                          |                               |                      |          |          |                     |       |
| 10 | NAKAJIMA Shoya    | 6                   | 5                   | 83%                     |                     |                      |                      | 1                        | 1                        | 100%                          |                      |          |          |                     |       |
| 17 | SCHALK Alex       | 4                   | 4                   | 100%                    | 1                   | 2                    | 1                    |                          |                          |                               |                      |          |          | 3                   | 1     |
| 26 | OGIWARA Takuya    | 7                   | 7                   | 100%                    |                     | 1                    |                      | 1                        | 1                        | 100%                          | 2                    |          | 2        |                     |       |

### In Possession - Offers & Receptions



|                     |              | Offer movement types |            |           |           |           |             |                 |  |  |  |  |
|---------------------|--------------|----------------------|------------|-----------|-----------|-----------|-------------|-----------------|--|--|--|--|
| # Player            | Total Offers | In Front             | In Between | Out to In | In to Out | In Behind | No Movement | Offers Received |  |  |  |  |
| 1 NISHIKAWA Shusaku |              |                      |            |           |           |           |             |                 |  |  |  |  |
| 3 ITO Atsuki        | 23           | 4                    | 7          |           | 1         | 7         | 4           | 6               |  |  |  |  |
| 5 HOIBRATEN Marius  | 3            | 1                    |            |           |           |           | 2           | 1               |  |  |  |  |
| 8 KOIZUMI Yoshio    | 59           | 24                   | 9          | 2         | 5         | 9         | 10          | 17              |  |  |  |  |
| 11 KANTE Jose       | 28           | 2                    | 18         |           | 2         | 2         | 4           | 7               |  |  |  |  |
| 14 SEKINE Takahiro  | 19           | 2                    | 3          |           |           | 9         | 5           | 7               |  |  |  |  |
| 15 AKIMOTO Takahiro | 22           | 5                    | 2          |           | 2         | 5         | 8           | 13              |  |  |  |  |
| 19 IWAO Ken         | 48           | 26                   | 14         | 1         | 1         | 1         | 5           | 23              |  |  |  |  |
| 21 OKUBO Tomoaki    | 19           | 2                    | 5          | 1         | 1         | 9         | 1           | 4               |  |  |  |  |
| 25 YASUI Kaito      | 37           | 6                    | 16         |           | 4         | 7         | 4           | 13              |  |  |  |  |
| 28 SCHOLZ Alexander | 5            | 1                    |            |           |           |           | 4           | 2               |  |  |  |  |
| 2 SAKAI Hiroki      | 5            |                      |            |           |           | 2         | 3           |                 |  |  |  |  |
| 10 NAKAJIMA Shoya   | 7            |                      | 3          |           |           | 4         |             |                 |  |  |  |  |
| 17 SCHALK Alex      | 11           |                      | 3          |           | 1         | 6         | 1           | 4               |  |  |  |  |
| 26 OGIWARA Takuya   | 12           | 1                    |            |           |           | 6         | 5           | 6               |  |  |  |  |



FIFA CLUB WORLD CUP Saudi Arabia 2023



# INDIVIDUAL DATA OUT OF POSSESSION





#### **Out of Possession**



| #  | Player            | Tackles<br>Made / Won | Blocks | Interceptions | Pressing<br>Direct | Pressing<br>Indirect | Duels Won -<br>Aerial | Duels Won -<br>Physical | Possession<br>Contests<br>won | Clearances | Loose Ball<br>Receptions | Pushing On | Pushing On<br>into Pressing | Possession<br>Regains | Possession<br>Interrupted |
|----|-------------------|-----------------------|--------|---------------|--------------------|----------------------|-----------------------|-------------------------|-------------------------------|------------|--------------------------|------------|-----------------------------|-----------------------|---------------------------|
| 30 | COTA Rodolfo      | 0 / 0                 | 0      | 0             | 0                  | 0                    | 0                     | 0                       | 0                             | 0          | 3                        | 0          | 0                           | 4                     | 0                         |
| 5  | AMBRIZ Fidel      | 3 / 0                 | 1      |               | 4                  | 9                    | 2                     |                         | 3                             | 1          | 7                        | 20         | 5                           |                       | 3                         |
| 6  | TESILLO William   | 2 / 0                 | 2      | 2             | 3                  | 2                    |                       |                         |                               | 9          | 5                        | 9          | 1                           | 3                     | 7                         |
| 7  | MORENO Ivan       | 2 / 0                 | 1      |               | 4                  | 17                   | 1                     |                         | 1                             | 1          | 1                        | 18         | 8                           | 3                     | 2                         |
| 13 | MENA Angel        | 1/0                   | 1      |               | 4                  | 16                   |                       |                         |                               |            | 6                        | 13         | 8                           | 1                     | 1                         |
| 18 | VINAS Federico    |                       |        | 2             | 2                  | 23                   | 3                     |                         | 3                             | 2          | 5                        | 14         | 7                           | 2                     | 1                         |
| 20 | PLATANO           | 3 / 1                 | 1      |               | 4                  | 23                   | 1                     |                         | 2                             | 5          | 4                        | 26         | 10                          | 4                     | 4                         |
| 21 | BARREIRO Jaine    | 1/0                   | 1      |               | 2                  | 3                    | 2                     |                         | 2                             | 10         | 6                        | 17         | 2                           | 4                     | 6                         |
| 22 | FRIAS Adonis      | 6 / 0                 | 3      |               | 8                  | 1                    | 2                     |                         | 2                             | 9          |                          | 17         |                             | 6                     | 5                         |
| 24 | RODRIGUEZ Osvaldo | 2 / 0                 |        | 1             | 4                  | 6                    | 1                     |                         | 1                             | 2          | 4                        | 16         | 4                           | 2                     | 2                         |
| 29 | ROMERO Lucas      | 4 / 0                 |        | 1             | 8                  | 24                   | 1                     |                         | 2                             |            | 4                        | 16         | 9                           | 3                     | 1                         |
| 11 | HERNANDEZ Elias   |                       |        |               |                    | 2                    |                       |                         |                               | 1          | 1                        | 1          | 1                           | 1                     |                           |
| 16 | FERNANDEZ Omar    |                       |        |               |                    | 5                    |                       |                         |                               |            | 1                        | 1          | 1                           |                       |                           |
| 17 | LOPEZ Nicolas     |                       |        |               |                    | 2                    |                       |                         |                               |            |                          | 2          | 1                           |                       |                           |
| 28 | RAMIREZ Jose      |                       |        |               |                    | 2                    |                       |                         |                               |            | 2                        | 4          | 1                           |                       |                           |
| 32 | SANTOS Sebastian  | 1/1                   | 1      |               | 1                  |                      |                       |                         |                               |            | 1                        | 1          | 1                           | 2                     |                           |

#### **Out of Possession**



| #  | Player            | Tackles<br>Made / Won | Blocks | Interceptions | Pressing<br>Direct | Pressing<br>Indirect | Duels Won -<br>Aerial | Duels Won -<br>Physical | Possession<br>Contests<br>won | Clearances | Loose Ball<br>Receptions | Pushing On | Pushing On<br>into Pressing | Possession<br>Regains | Possession<br>Interrupted |
|----|-------------------|-----------------------|--------|---------------|--------------------|----------------------|-----------------------|-------------------------|-------------------------------|------------|--------------------------|------------|-----------------------------|-----------------------|---------------------------|
| 1  | NISHIKAWA Shusaku | 0 / 0                 | 0      | 0             | 0                  | 0                    | 0                     | 0                       | 0                             | 0          | 1                        | 0          | 0                           | 7                     | 0                         |
| 3  | ITO Atsuki        | 4 / 0                 | 1      | 3             | 7                  | 5                    |                       |                         |                               | 2          | 5                        | 14         | 3                           | 2                     | 6                         |
| 5  | HOIBRATEN Marius  |                       | 2      | 2             |                    | 1                    | 1                     |                         | 1                             | 5          | 2                        | 4          | 1                           | 4                     | 3                         |
| 8  | KOIZUMI Yoshio    | 2 / 1                 | 1      |               | 5                  | 29                   |                       |                         |                               | 1          | 10                       | 50         | 21                          | 1                     | 2                         |
| 11 | KANTE Jose        | 1/0                   | 4      |               | 5                  | 39                   | 1                     |                         | 1                             | 1          | 11                       | 25         | 18                          | 1                     | 4                         |
| 14 | SEKINE Takahiro   |                       | 1      | 1             | 1                  | 16                   | 1                     |                         | 1                             | 2          |                          | 19         | 13                          | 6                     |                           |
| 15 | AKIMOTO Takahiro  | 4 / 0                 |        |               | 5                  | 3                    | 4                     |                         | 4                             | 7          | 5                        | 10         | 6                           | 4                     | 3                         |
| 19 | IWAO Ken          | 4 / 0                 | 5      | 1             | 5                  | 17                   | 3                     |                         | 3                             | 4          | 5                        | 26         | 11                          | 11                    | 2                         |
| 21 | OKUBO Tomoaki     | 2 / 0                 | 2      |               | 2                  | 23                   |                       |                         |                               |            | 1                        | 21         | 6                           |                       | 2                         |
| 25 | YASUI Kaito       |                       | 7      | 1             | 4                  | 29                   | 1                     |                         | 1                             | 2          | 5                        | 37         | 17                          | 5                     | 5                         |
| 28 | SCHOLZ Alexander  | 3 / 0                 |        | 1             |                    | 1                    | 6                     |                         | 6                             | 8          | 1                        | 3          |                             | 12                    | 3                         |
| 2  | SAKAI Hiroki      |                       |        |               |                    | 1                    |                       |                         |                               |            |                          | 3          | 1                           |                       |                           |
| 10 | NAKAJIMA Shoya    | 1/1                   | 1      |               | 2                  | 3                    |                       |                         |                               |            | 1                        | 1          | 1                           | 1                     | 1                         |
| 17 | SCHALK Alex       | 1/0                   |        |               |                    | 5                    |                       |                         |                               | 1          |                          | 6          | 4                           |                       | 1                         |
| 26 | OGIWARA Takuya    |                       |        |               | 2                  | 3                    |                       |                         |                               | 1          | 1                        | 6          | 3                           |                       | 1                         |







# INDIVIDUAL DATA PHYSICAL



## **Physical Data**



| #  | Player            | Total Distance<br>(m) | Zone 1: 0-7 km/h<br>(m) | Zone 2: 7-15 km/h<br>(m) | Zone 3: 15-20 km/h<br>(m) | Zone 4: 20-25 km/h<br>(m) | Zone 5: 25+ km/h<br>(m) | High Speed Runs<br>(Zone 4) | Sprints<br>(Zone 5) | Top Speed<br>(km/h) |
|----|-------------------|-----------------------|-------------------------|--------------------------|---------------------------|---------------------------|-------------------------|-----------------------------|---------------------|---------------------|
| 30 | COTA Rodolfo      | 4197.0                | 3457.9                  | 477.2                    | 148.2                     | 96.1                      | 17.6                    | 17.0                        | 8.0                 | 27.2                |
| 5  | AMBRIZ Fidel      | 9339.9                | 2594.6                  | 5085.6                   | 1163.7                    | 416.6                     | 80.3                    | 114.0                       | 28.0                | 30.0                |
| 6  | TESILLO William   | 8393.0                | 3319.5                  | 3627.5                   | 985.3                     | 281.2                     | 178.8                   | 90.0                        | 22.0                | 31.5                |
| 7  | MORENO Ivan       | 8633.7                | 2884.5                  | 4083.7                   | 897.9                     | 625.1                     | 143.3                   | 80.0                        | 44.0                | 30.0                |
| 13 | MENA Angel        | 8035.9                | 3370.3                  | 2970.9                   | 965.1                     | 581.0                     | 148.7                   | 94.0                        | 48.0                | 31.8                |
| 18 | VINAS Federico    | 8478.9                | 4324.2                  | 2558.1                   | 758.0                     | 596.1                     | 241.6                   | 76.0                        | 53.0                | 33.3                |
| 20 | PLATANO           | 9274.8                | 3485.5                  | 4045.7                   | 1122.2                    | 565.8                     | 55.6                    | 98.0                        | 36.0                | 27.8                |
| 21 | BARREIRO Jaine    | 8840.8                | 3767.1                  | 3307.3                   | 1027.3                    | 540.2                     | 198.9                   | 97.0                        | 41.0                | 31.9                |
| 22 | FRIAS Adonis      | 8587.4                | 3763.0                  | 3623.0                   | 859.6                     | 309.1                     | 32.6                    | 82.0                        | 25.0                | 31.7                |
| 24 | RODRIGUEZ Osvaldo | 9282.4                | 2925.8                  | 3741.7                   | 1436.9                    | 803.9                     | 373.2                   | 125.0                       | 65.0                | 34.0                |
| 29 | ROMERO Lucas      | 9974.1                | 3984.7                  | 4289.9                   | 1321.6                    | 317.2                     | 61.8                    | 101.0                       | 23.0                | 31.0                |
| 11 | HERNANDEZ Elias   | 1443.5                | 434.0                   | 648.1                    | 211.3                     | 89.8                      | 60.3                    | 19.0                        | 7.0                 | 32.2                |
| 16 | FERNANDEZ Omar    | 1713.7                | 472.1                   | 664.9                    | 338.3                     | 180.6                     | 58.1                    | 30.0                        | 9.0                 | 32.2                |
| 17 | LOPEZ Nicolas     | 1516.6                | 569.6                   | 553.3                    | 263.4                     | 82.2                      | 48.2                    | 15.0                        | 7.0                 | 30.9                |
| 28 | RAMIREZ Jose      | 1329.2                | 462.8                   | 477.3                    | 248.2                     | 100.4                     | 40.5                    | 19.0                        | 8.0                 | 30.4                |
| 32 | SANTOS Sebastian  | 1263.3                | 222.9                   | 592.8                    | 283.9                     | 88.9                      | 74.9                    | 23.0                        | 8.0                 | 30.5                |

## **Physical Data**



| # Player            | Total Distance<br>(m) | Zone 1: 0-7 km/h<br>(m) | Zone 2: 7-15 km/h<br>(m) | Zone 3: 15-20 km/h<br>(m) | Zone 4: 20-25 km/h<br>(m) | Zone 5: 25+ km/h<br>(m) | High Speed Runs<br>(Zone 4) | Sprints<br>(Zone 5) | Top Speed<br>(km/h) |
|---------------------|-----------------------|-------------------------|--------------------------|---------------------------|---------------------------|-------------------------|-----------------------------|---------------------|---------------------|
| 1 NISHIKAWA Shusaku | 3251.0                | 2667.7                  | 509.1                    | 58.5                      | 15.3                      | 0                       | 7.0                         | 2.0                 | 25.7                |
| 3 ITO Atsuki        | 7760.0                | 2927.1                  | 3151.3                   | 1017.3                    | 548.6                     | 115.6                   | 95.0                        | 43.0                | 31.0                |
| 5 HOIBRATEN Marius  | 8850.8                | 3401.3                  | 4148.4                   | 829.3                     | 345.2                     | 126.6                   | 76.0                        | 29.0                | 32.2                |
| 8 KOIZUMI Yoshio    | 11466.0               | 3807.9                  | 5219.3                   | 1606.4                    | 592.8                     | 239.6                   | 139.0                       | 49.0                | 31.6                |
| 11 KANTE Jose       | 9912.1                | 3962.9                  | 3809.2                   | 1300.5                    | 725.6                     | 115.0                   | 118.0                       | 50.0                | 30.7                |
| 14 SEKINE Takahiro  | 6576.8                | 2183.5                  | 3200.9                   | 633.3                     | 422.2                     | 137.5                   | 57.0                        | 33.0                | 30.9                |
| 15 AKIMOTO Takahiro | 7494.8                | 3327.7                  | 2951.4                   | 604.8                     | 418.2                     | 192.6                   | 63.0                        | 34.0                | 30.8                |
| 19 IWAO Ken         | 10222.0               | 3410.1                  | 5038.4                   | 1319.7                    | 405.8                     | 48.0                    | 112.0                       | 28.0                | 29.4                |
| 21 OKUBO Tomoaki    | 7813.9                | 2619.2                  | 3340.5                   | 1166.6                    | 383.7                     | 303.2                   | 94.0                        | 38.0                | 32.5                |
| 25 YASUI Kaito      | 10727.3               | 3680.5                  | 4926.0                   | 1392.4                    | 499.9                     | 227.4                   | 113.0                       | 47.0                | 32.1                |
| 28 SCHOLZ Alexander | 8191.9                | 3835.5                  | 3354.6                   | 713.5                     | 231.8                     | 57.3                    | 68.0                        | 25.0                | 30.6                |
| 2 SAKAI Hiroki      | 1553.8                | 688.3                   | 502.2                    | 210.2                     | 87.3                      | 65.7                    | 20.0                        | 7.0                 | 30.2                |
| 10 NAKAJIMA Shoya   | 2874.6                | 792.8                   | 1310.5                   | 443.3                     | 229.1                     | 98.9                    | 36.0                        | 17.0                | 28.5                |
| 17 SCHALK Alex      | 2600.5                | 889.6                   | 975.4                    | 446.2                     | 214.8                     | 74.4                    | 34.0                        | 14.0                | 29.9                |
| 26 OGIWARA Takuya   | 3596.8                | 1461.7                  | 1321.5                   | 327.7                     | 242.8                     | 242.8                   | 29.0                        | 20.0                | 32.0                |



FIFA CLUB WORLD CUP Saudi Arabia 2023

