POST MATCH SUMMARY REPORT



FIFA CLUB WORLD CUP Sociali Aroibia 2023

presented by Saugh

Urawa Reds 0 - 3 Manchester City FC

Semi-Final - Match 5 19 December 2023 21:00 Kick Off King Abdullah Sports City Stadium

Match Summary - Teams

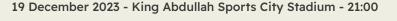
Urawa Reds

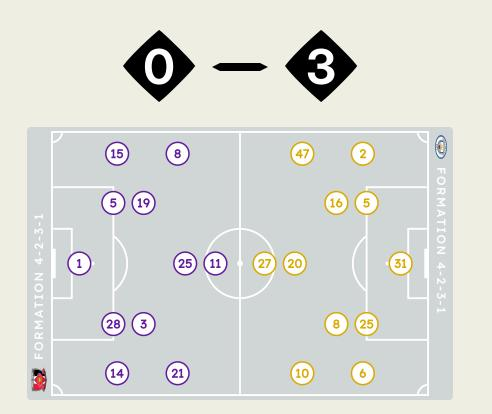
STARTING

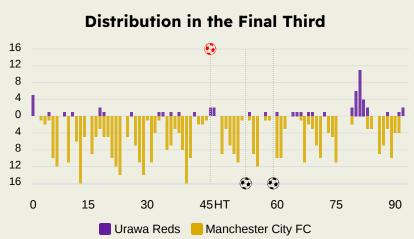
 $(\otimes$ GK NISHIKAWA Shusaku 1 ITO Atsuki 🛛 🖊 57' Ø 3 MF 6 HOIBRATEN Marius 5 DF KOIZUMI Yoshio 🖊 64' (8) 8 MF FW KANTE Jose 464' 11 Ø MF SEKINE Takahiro 14 C AKIMOTO Takahiro 15 MF IWAO Ken (C) 🛛 🖊 78' C 19 MF OKUBO Tomoaki MF 4 57' $(\bigcirc$ 21 Ø 25 MF YASUI Kaito DF SCHOLZ Alexander \otimes 28

SUBSTITUTES

- Second Science
 Second Science</l
- 2 DF SAKAI Hiroki
- 4 DF IWANAMI Takuya
- 🙁 9 FW LINSSEN Bryan 🕇 64'
- 🙁 10 MF NAKAJIMA Shoya 1 64'
- 17 FW SCHALK Alex 157'
- 22 MF SHIBATO Kai 178'
- 🕙 26 DF OGIWARA Takuya 🕇 57'
- 🙁 27 MF PANYA Ekanit
- 🙁 30 FW KOROKI Shinzo
- 🙁 66 DF OHATA Ayumu







Manchester City FC




SUBSTITUTES

_		
18 (2	GK	ORTEGA Stefan
33 🤇	GK	CARSON Scott
3 🤇	DF	RUBEN DIAS
4 🤇	MF	77' PHILLIPS Kalvin
19 🤇	FW	65' ALVAREZ Julian
21 🤇	DF	77' GOMEZ Sergio
24 🤇	DF	5' GVARDIOL Josko
52 🤇	FW	1 64' BOBB Oscar
68 🤇	DF	ALLEYNE Max
76 🤇	DF	SUSOHO Mahamadou
82 🤇	DF	LEWIS Rico
92 🤇	MF	HAMILTON Micah

Match Summary - Key Statistics





Dessesion

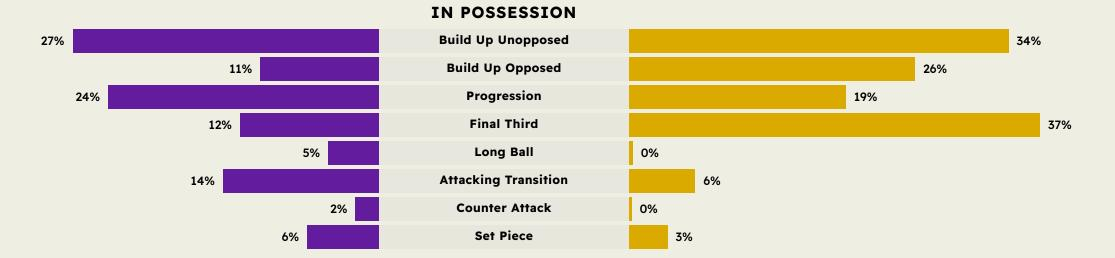


Total	22.8%	8.2%	69%		Total			
0		Goals						
2 (0)		Attempts at Goal (On Target)						
293 (237)		Total Passes (Complete)						
81 %			Pass Completion %		94 %			
78			Completed Line Breaks		190			
6		Defensive Line Breaks						
42		Rec	ceptions in the Final Third		356			
6			Crosses		15			
11			Ball Progressions		21			
439 (74)		Defensive Pr	ressures Applied (Direct Pressures)		171 (31)			
35			Forced Turnovers		43			
40			Second Balls		67			
112.2 km			Total Distance Covered		109.9 km			
5.8 km		Zone 4 – L	ow Speed Sprinting: 20-25 km/h		5.9 km			

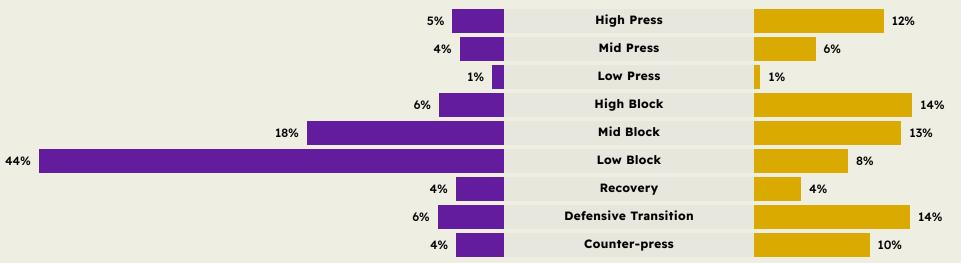


Phases of Play





OUT OF POSSESSION







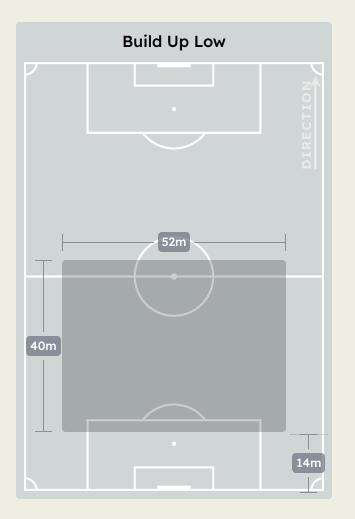


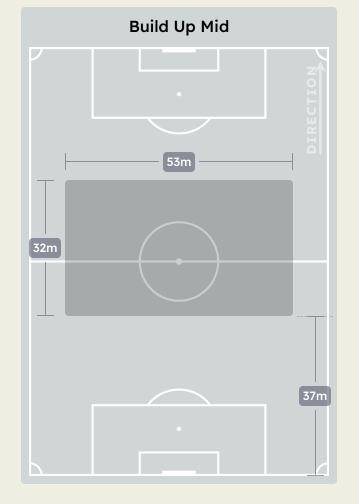
IN POSSESSION



In Possession Line Height & Team Length



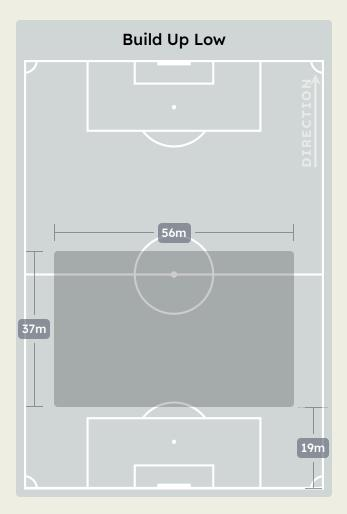


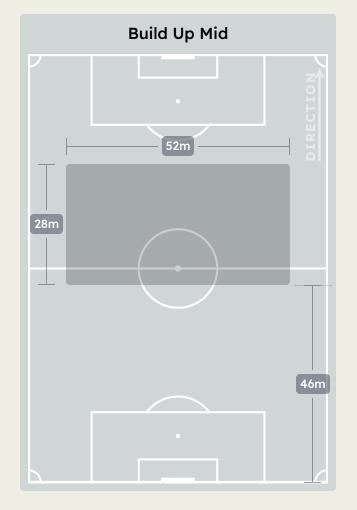


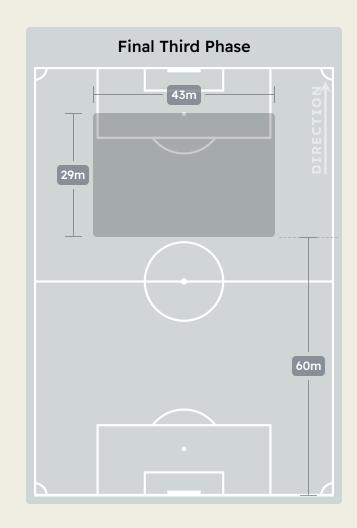


56m

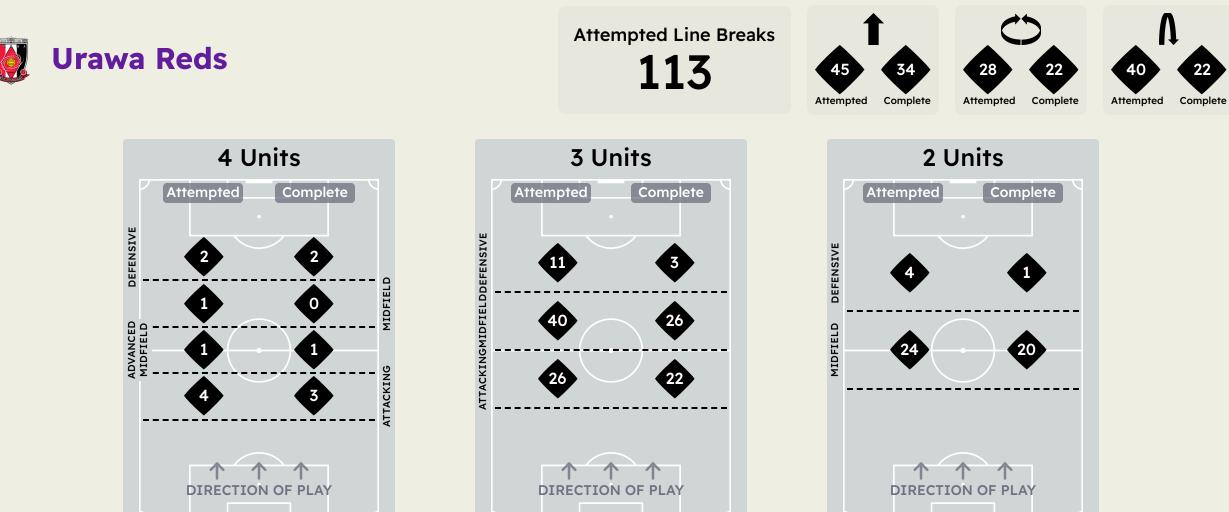
In Possession Line Height & Team Length







Line Breaks



Attempted Line Breaks	8
Inside Shape	4
Outside Shape	4

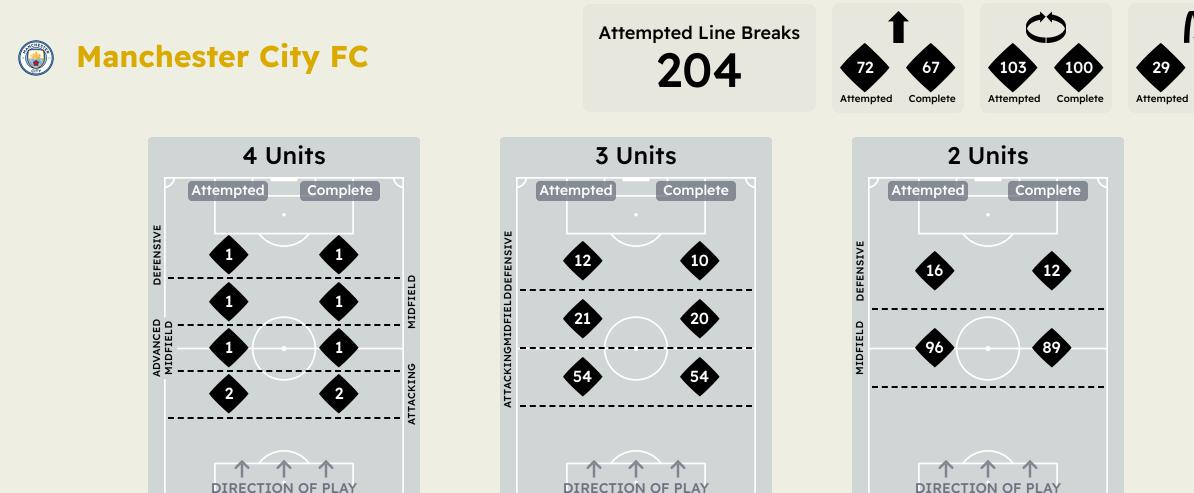
Attempted Line Breaks	77
Inside Shape	44
Outside Shape	33

Attempted Line Breaks	28
Inside Shape	15
Outside Shape	13

Λ

Complete

Line Breaks



Attempted Line Breaks	5
Inside Shape	2
Outside Shape	3

Attempted Line Breaks	87
Inside Shape	45
Outside Shape	42

Attempted Line Breaks

Inside Shape

Outside Shape

112

40

72

Line Breaks



						4 Units			3 Units			2 Units		Direction		Distribution Type			
#	Player	Line Breaks Attempted	Line Breaks Completed	Line Break Completion %		Attacking Midfield Line	Midfield Line	Defensive Line	Attacking Line	Midfield Line	Defensive Line	Midfield Line	Defensive Line	Through	Around	Over	Pass	Cross	Ball Progression
1	NISHIKAWA Shusaku	22	12	54%		1	1		5	11	2	2		4	1	17	22		
3	ITO Atsuki	6	5	83%					1	1	1	3		3	2	1	5		1
5	HOIBRATEN Marius	11	8	72%	1				6	2		2		2	5	4	11		
8	KOIZUMI Yoshio	6	5	83%					1	3		2		4	1	1	6		
11	KANTE Jose	3	1	33%				1		1	1			2	1		3		
14	SEKINE Takahiro	9	6	66%	1			1		5	2			4	4	1	9		
15	AKIMOTO Takahiro	2	2	100%					1			1			2		2		
19	IWAO Ken	11	10	90%					4	4		3		6	1	4	11		
21	OKUBO Tomoaki	5									2		3		1	4	5		
25	YASUI Kaito	10	9	90%						4	1	5		6	1	3	10		
28	SCHOLZ Alexander	15	13	86%	2				6	3		4		7	6	2	13	1	1
9	LINSSEN Bryan																		
10	NAKAJIMA Shoya	5	2	40%						4		1		2	1	2	5		
17	SCHALK Alex	4	2	50%						1	2	1		2	2		4		
22	SHIBATO Kai	1	1	100%						1				1			1		
26	OGIWARA Takuya	3	2	66%					2				1	2		1	3		

Line Breaks



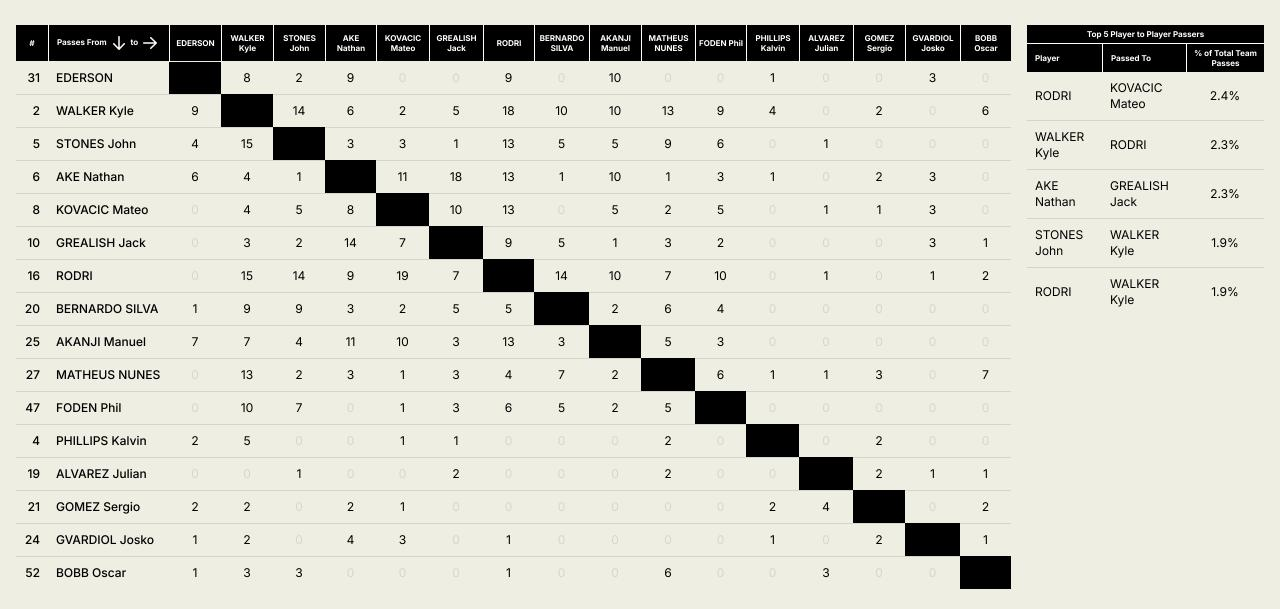
						4 U	nits		3 Units		2 Units			Direction		Distribution Type		Туре	
# Player	Bre		Line Breaks ompleted	Line Break Completion %	Attacking Line	Attacking Midfield Line	Midfield Line	Defensive Line	Attacking Line	Midfield Line	Defensive Line	Midfield Line	Defensive Line	Through	Around	Over	Pass	Cross	Ball Progression
31 EDERSC	DN 6	6	6	100%	1				3	1		1		4		2	6		
2 WALKEF	R Kyle 3	37	37	100%	1				13	1	2	18	2	8	25	4	37		
5 STONES	S John 14	4	12	85%					2	1		10	1	5	9		14		
6 AKE Nat	than 3	32	31	96%					14	2		16		7	22	3	31		1
8 KOVACI	C Mateo 8	8	8	100%						4	1	3		5	3		8		
10 GREALIS	SH Jack 10	0	9	90%				1			4	2	3	3	5	2	6	1	3
16 RODRI	4	2	40	95%					14	2	1	24	1	21	10	11	42		
20 BERNAF	RDO SILVA S	9	8	88%								4	5	2	6	1	9		
25 AKANJI	Manuel 10	6	14	87%					5	2		6	3	6	6	4	16		
27 MATHE	US NUNES 10	0	9	90%			1		1	3	2	3		4	6		7	1	2
47 FODEN	Phil S	9	6	66%		1				1	1	5	1	2	6	1	9		
4 PHILLIP	S Kalvin 3	3	2	66%					1			2			2	1	3		
19 ALVARE	Z Julian 1	1	1	100%						1				1			1		
21 GOMEZ	Sergio 2	2	2	100%					1			1		2			2		
24 GVARDI	IOL Josko 2	2	2	100%						2				1	1		1		1
52 BOBB O	oscar 3	3	3	100%						1	1	1		1	2		3		

Passing Networks

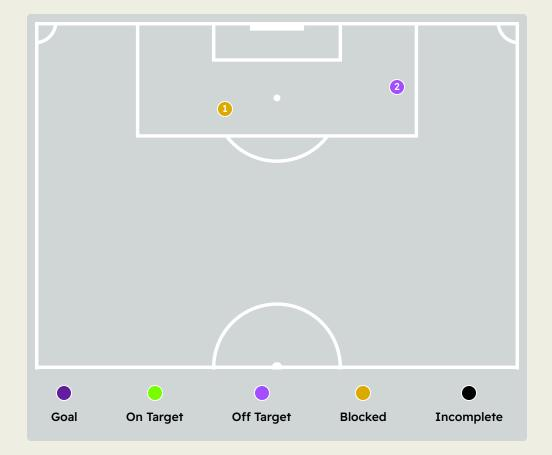


#	Passes From 😾 to 🔶	NISHIKAWA	ITO Atsuki	HOIBRATEN	KOIZUMI	KANTE	SEKINE	ΑΚΙΜΟΤΟ	IWAO Ken	окиво	YASUI	SCHOLZ	LINSSEN	NAKAJIMA	SCHALK	SHIBATO	OGIWARA	Top 5 P	Player to Player Passer	's
		Shusaku		Marius	Yoshio	Jose	Takahiro	Takahiro		Tomoaki	Kaito	Alexander	Bryan	Shoya	Alex	Kai	Takuya	Player	Passed To	% of Total Team Passes
1	NISHIKAWA Shusaku		1	9	1	1	1	2	1		1	10					1	NISHIKAWA	SCHOLZ	4.5%
3	ITO Atsuki			0		1	4	1	3	4	1	1						Shusaku	Alexander	4.570
5	HOIBRATEN Marius	8	1		3	0		2	3		1	4		1			2	SCHOLZ Alexander	NISHIKAWA Shusaku	4.5%
8	KOIZUMI Yoshio			3		1	1		2	2	4							NISHIKAWA	HOIBRATEN	4%
11	KANTE Jose				1		0			2	2	2			1			Shusaku	Marius	4 70
14	SEKINE Takahiro		2			1		0	1	2	1	1		1			1	HOIBRATEN Marius	NISHIKAWA Shusaku	3.6%
15	AKIMOTO Takahiro			2		2			0		4	3						SCHOLZ		0.7%
19	IWAO Ken		2	4	4	2	3	0		1	3	2					1	Alexander	IWAO Ken	2.7%
21	OKUBO Tomoaki		1			1	1		2		0	1								
25	YASUI Kaito	2	1	2		3	1	2	2	0		5		1	3	1				
28	SCHOLZ Alexander	10	3	3	1	1	1	1	6	4	4		1	1	1		1			
9	LINSSEN Bryan											2		2	1					
10	NAKAJIMA Shoya											1	1		1		1			
17	SCHALK Alex					1						1	1	2		1				
22	SHIBATO Kai										2			2	0		0			
26	OGIWARA Takuya			3				1	1											

Passing Networks



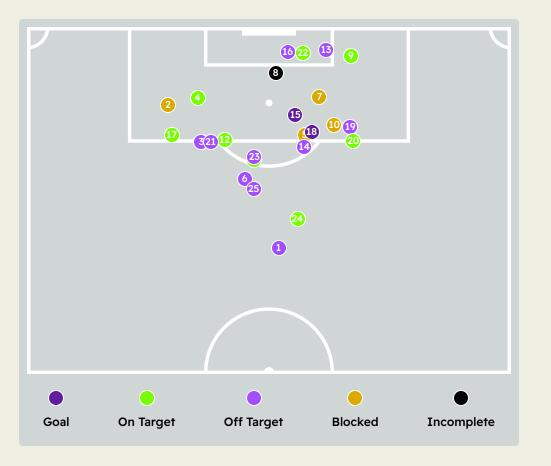


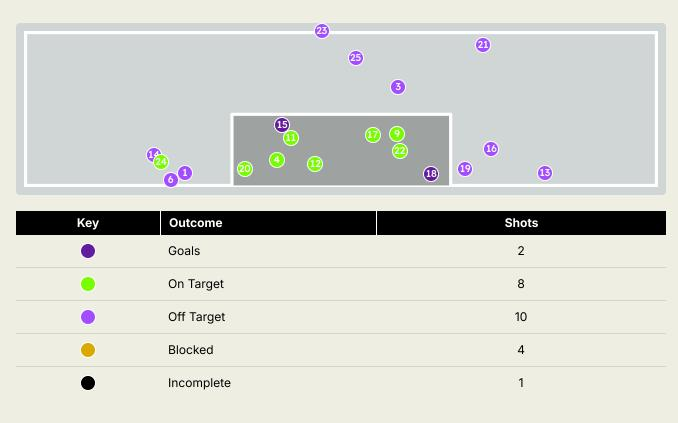






Time	Player	Outcome	Body Part	Delivery Type
45	11 KANTE Jose	Incomplete - Blocked	Right Foot	Pass
91	10 NAKAJIMA Shoya	Deflected Off Target - Defensive Event	Right Foot	Pass





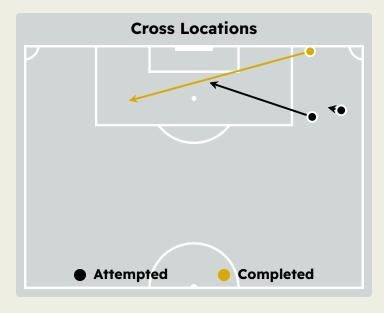


Time	Player	Outcome	Body Part	Delivery Type
7	16 RODRI	Off Target	Right Foot	Pass
13	10 GREALISH Jack	Incomplete - Blocked	Right Foot	Pass
14	20 BERNARDO SILVA	Off Target	Left Foot	Pass
18	20 BERNARDO SILVA	On Target - Saved	Left Foot	Cross
27	47 FODEN Phil	Incomplete - Blocked	Left Foot	Pass
27	16 RODRI	Deflected Off Target - Defensive Event	Right Foot	Loose Ball
28	16 RODRI	Incomplete - Blocked	Right Foot	Pass
29	27 MATHEUS NUNES	Incomplete	Head	Cross
30	27 MATHEUS NUNES	On Target - Saved	Left Foot	Ball Progression
32	20 BERNARDO SILVA	Incomplete - Blocked	Left Foot	Pass
35	47 FODEN Phil	On Target - Saved	Left Foot	Pass
37	27 MATHEUS NUNES	On Target - Saved	Left Foot	Pass
41	27 MATHEUS NUNES	Off Target	Head	Cross
47	20 BERNARDO SILVA	Off Target	Left Foot	Pass
51	8 KOVACIC Mateo	On Target - Goal	Right Foot	Pass
55	27 MATHEUS NUNES	Off Target	Head	Cross
58	27 MATHEUS NUNES	On Target - Saved	Right Foot	Pass



Time	Player	Outcome	Body Part	Delivery Type
58	20 BERNARDO SILVA	Deflected On Target - Goal	Left Foot	Loose Ball
69	52 BOBB Oscar	Off Target	Left Foot	Loose Ball
71	19 ALVAREZ Julian	On Target - Saved	Right Foot	Loose Ball
74	8 KOVACIC Mateo	Off Target	Right Foot	Pass
75	19 ALVAREZ Julian	On Target - Saved	Right Foot	Pass
86	8 KOVACIC Mateo	Off Target	Right Foot	Pass
87	4 PHILLIPS Kalvin	On Target	Right Foot	Pass
89	21 GOMEZ Sergio	Off Target	Left Foot	Corner

Crosses (Open Play)



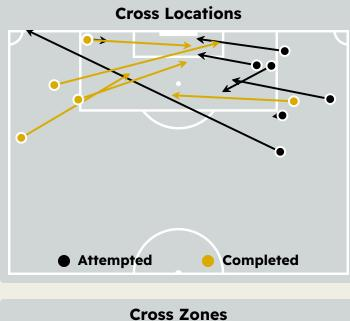


Delivery Type								
Inswing								
Outswing			2					
Driven								
Lofted	1							
Cutback								
Push Cross								
Total				3				
0	0.0	1.0	2.0	3.0				
Atter	npted		Completed					
_								
	3							
Most Crosses Attempted								
riosi erosses Anemprea								
2								
SCHOLZ Alexander								
RIGHT CENTRE BACK								

								Ŵ
#	Player	Inswing	Outswing	Driven	Lofted	Cutback	Push Cross	Total Attempted
1	NISHIKAWA Shusaku							
3	ITO Atsuki							
5	HOIBRATEN Marius							
8	KOIZUMI Yoshio							
11	KANTE Jose							
14	SEKINE Takahiro							
15	AKIMOTO Takahiro							
19	IWAO Ken							
21	OKUBO Tomoaki		1					1
25	YASUI Kaito							
28	SCHOLZ Alexander		1		1			2
9	LINSSEN Bryan							
10	NAKAJIMA Shoya							
17	SCHALK Alex							
22	SHIBATO Kai							
26	OGIWARA Takuya							



Crosses (Open Play)





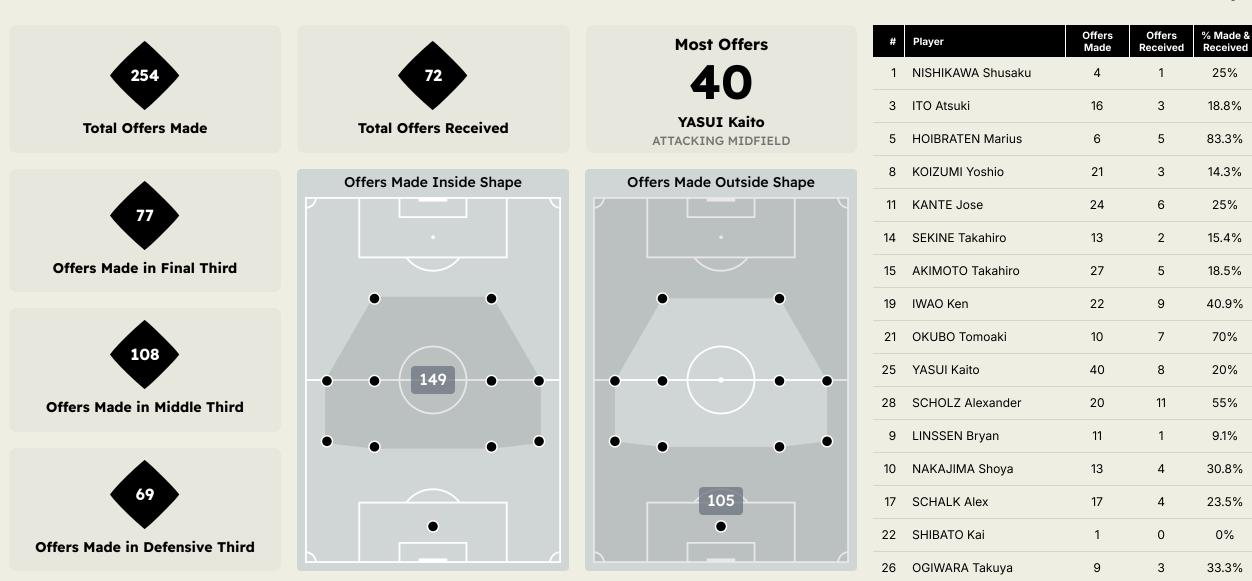
Delivery Type Inswing 2 Outswing 4 Driven Lofted 4 Cutback 1 Push Cross 1 Total 6 12 0 3 9 Attempted Completed 12 5 **Most Crosses Attempted GREALISH Jack** ATTACKING MIDFIELD LEFT



#	Player	Inswing	Outswing	Driven	lofted	Cuthack	Push	Total
π		mswing	Outswing	Driven	Loneu	GUIDACK	Cross	Attempted
31	EDERSON							
2	WALKER Kyle		1		1			2
5	STONES John							
6	AKE Nathan		1					1
8	KOVACIC Mateo							
10	GREALISH Jack				3			3
16	RODRI							
20	BERNARDO SILVA							
25	AKANJI Manuel							
27	MATHEUS NUNES		1			1	1	3
47	FODEN Phil	1	1					2
4	PHILLIPS Kalvin							
19	ALVAREZ Julian							
21	GOMEZ Sergio							
24	GVARDIOL Josko							
52	BOBB Oscar	1						1

Offering to Receive





Offering to Receive

Manchester City FC

Offers

Made

14

26

38

19

129

67

87

61

4

72

64

13

18

5

3

24



% Made &

Received

57.1%

53.8%

34.2%

47.4%

28.7%

34.3%

69%

41%

50%

38.9%

40.6%

38.5%

50%

60%

33.3%

25%

Offers

Received

8

14

13

9

37

23

60

25

2

28

26

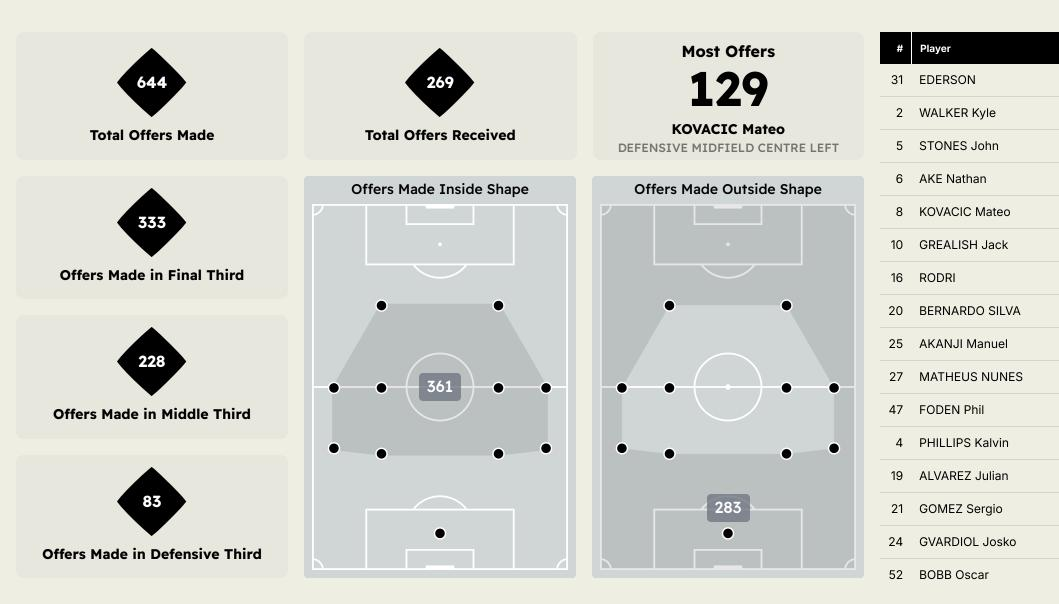
5

9

3

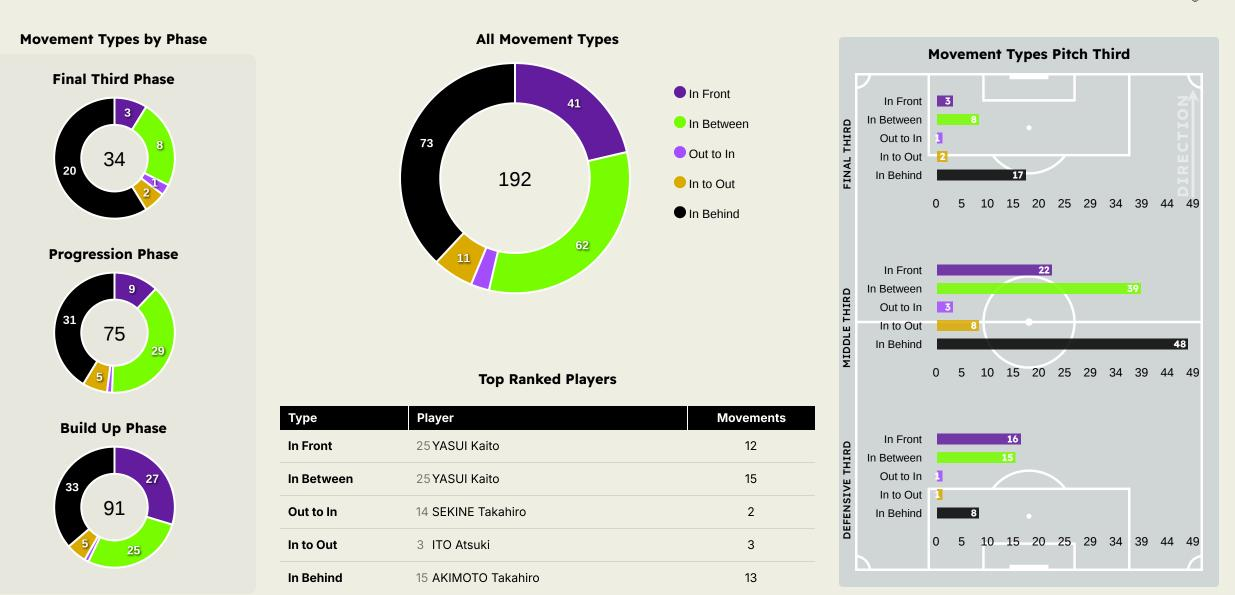
1

6

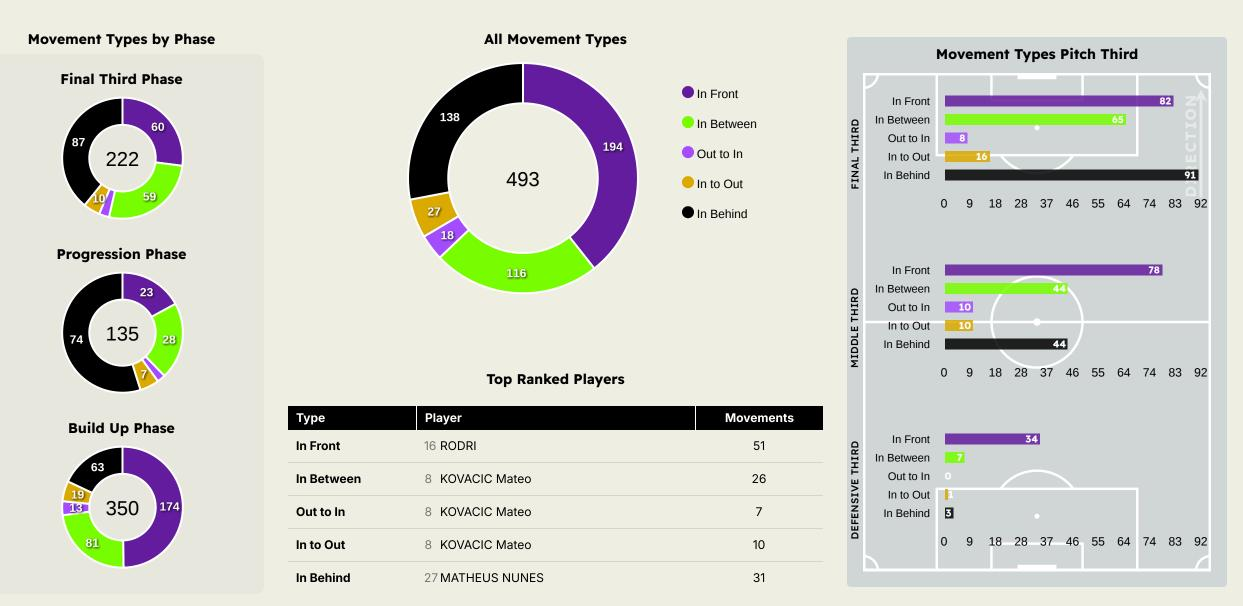


Movement to Receive





Movement to Receive









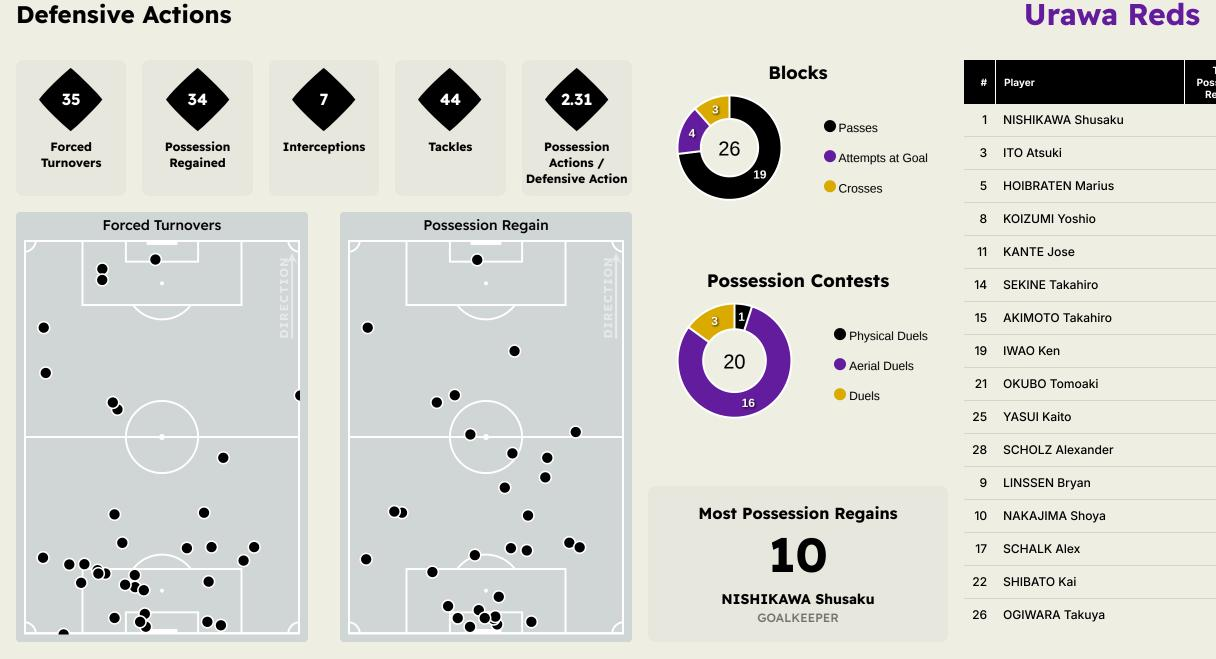
OUT OF POSSESSION



Total

Possession Regains

Defensive Actions



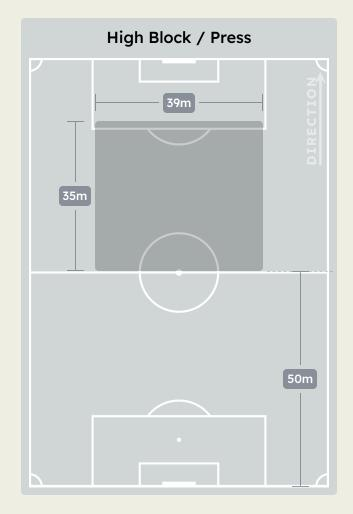
Defensive Actions

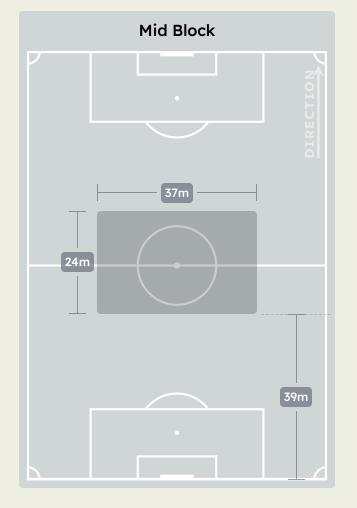


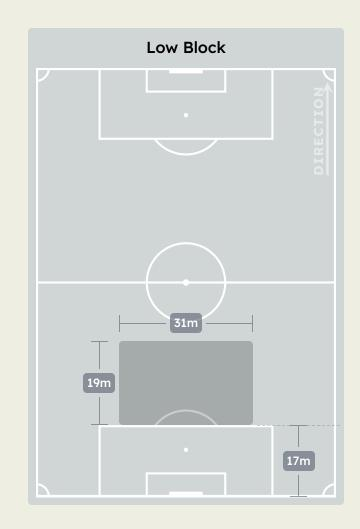
	45				Bloc	:ks	#	Player	Total Possession Regains
43	43	10	29	12.49		Passes	31	EDERSON	10
Forced Turnovers	Possession Regained	Interceptions	Tackles	Possession Actions /	2 8 5	Attempts at Goal	2	WALKER Kyle	6
				Defensive Action		Crosses	5	STONES John	6
For	ced Turnovers		Possession R	Regain			6	AKE Nathan	6
2				z			8	KOVACIC Mateo	2
	•				Possession	Contests	10	GREALISH Jack	1
					3 1	Physical Duels	16	RODRI	4
•		•		•	20	Aerial Duels	20	BERNARDO SILVA	
	••	•	• •	•	16	 Duels 	25	AKANJI Manuel	4
•				•	16		27	MATHEUS NUNES	2
	•			•			47	FODEN Phil	1
•				•			4	PHILLIPS Kalvin	
	•		•		Most Possess	ion Regains	19	ALVAREZ Julian	1
8	•		•	•	1	0	21	GOMEZ Sergio	1
, •		•		()	EDER		24	GVARDIOL Josko	
					GOALKE		52	BOBB Oscar	1

Defensive Line Height & Team Length

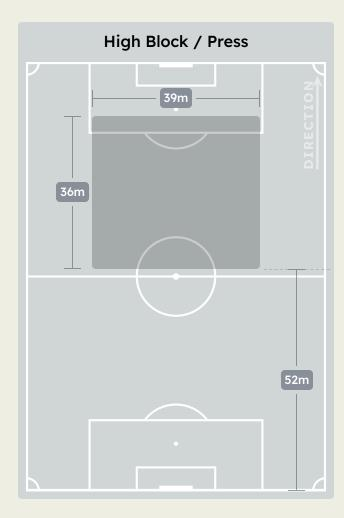


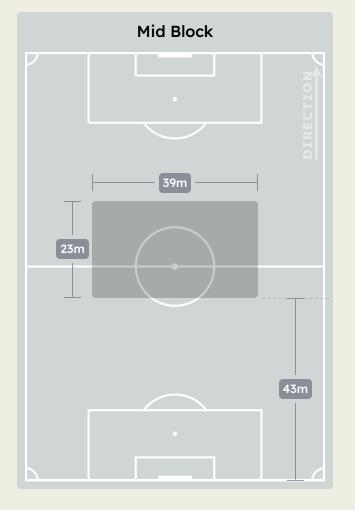


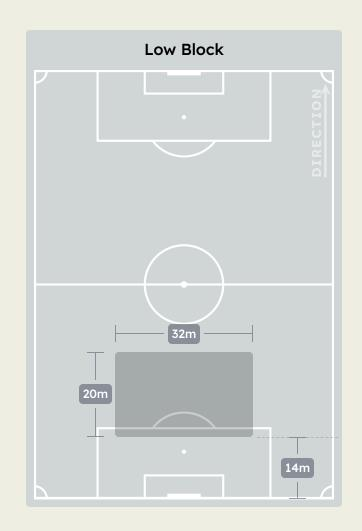




Defensive Line Height & Team Length



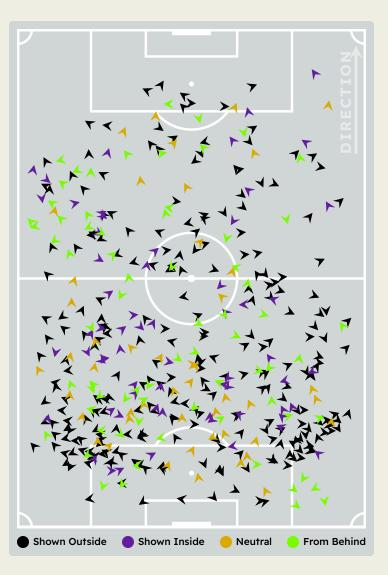




Defensive Pressure



Urawa Reds





IWAO Ken **DEFENSIVE MIDFIELD CENTRE**

10

LEFT

AKE Nathan

LEFT BACK











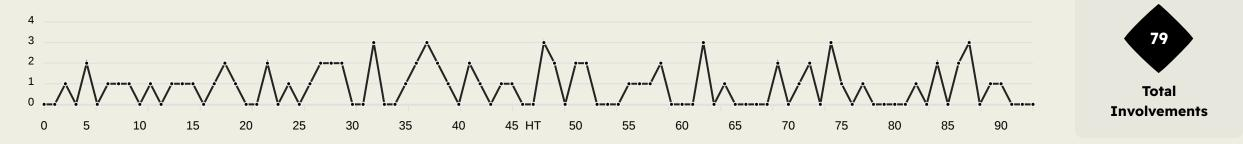
GOALKEEPING



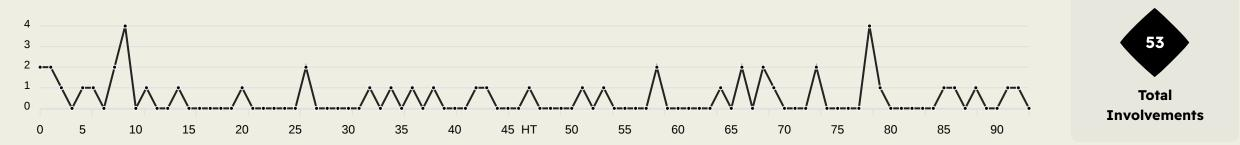
Goalkeeping Involvement

Urawa Reds



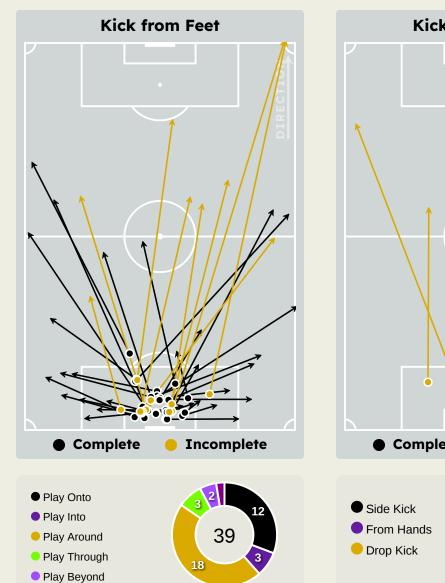




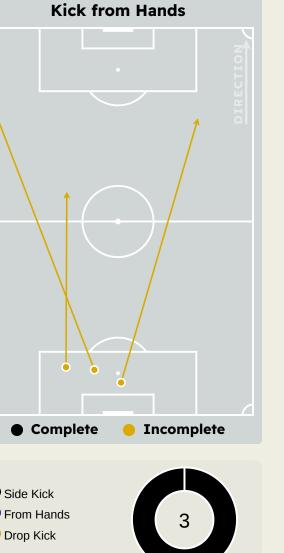


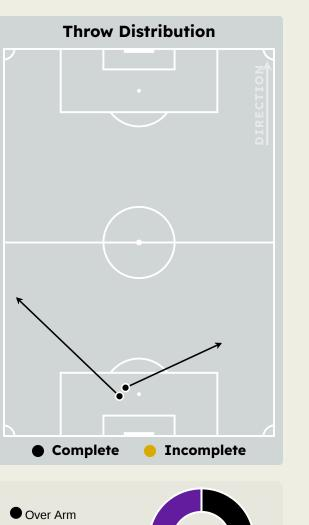
Goalkeeping Distribution





Othor



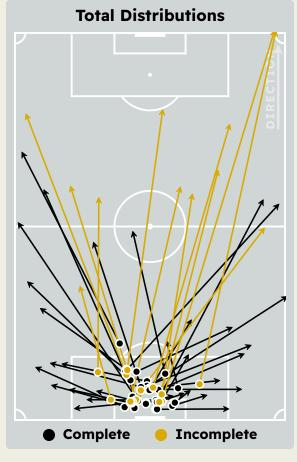


2

• Under Arm

Side Arm

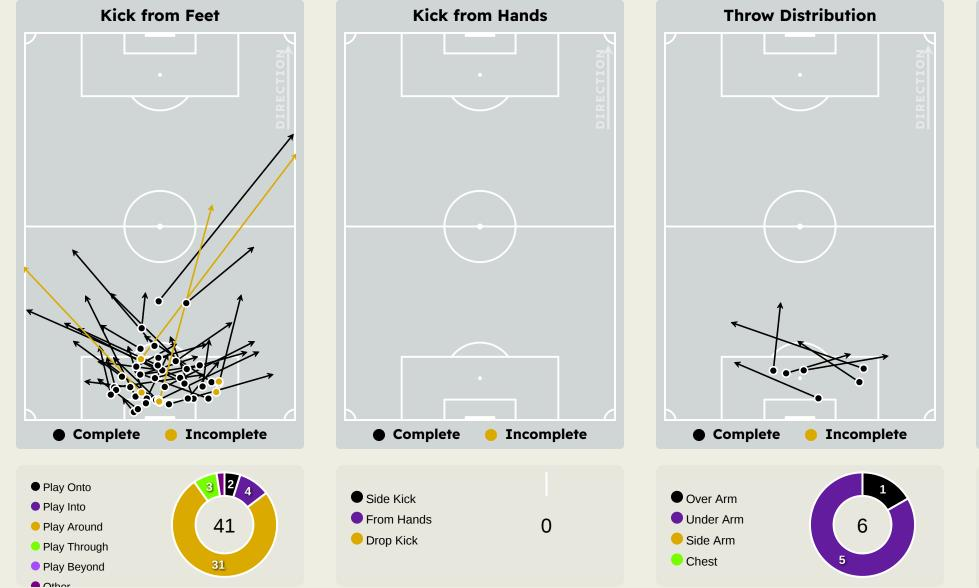
Chest

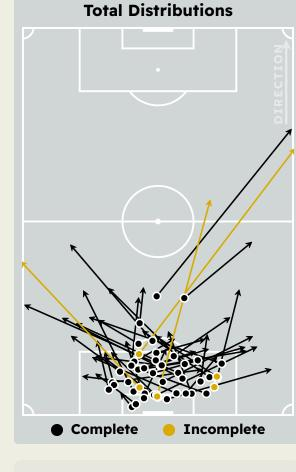




Goalkeeping Distribution

Manchester City FC



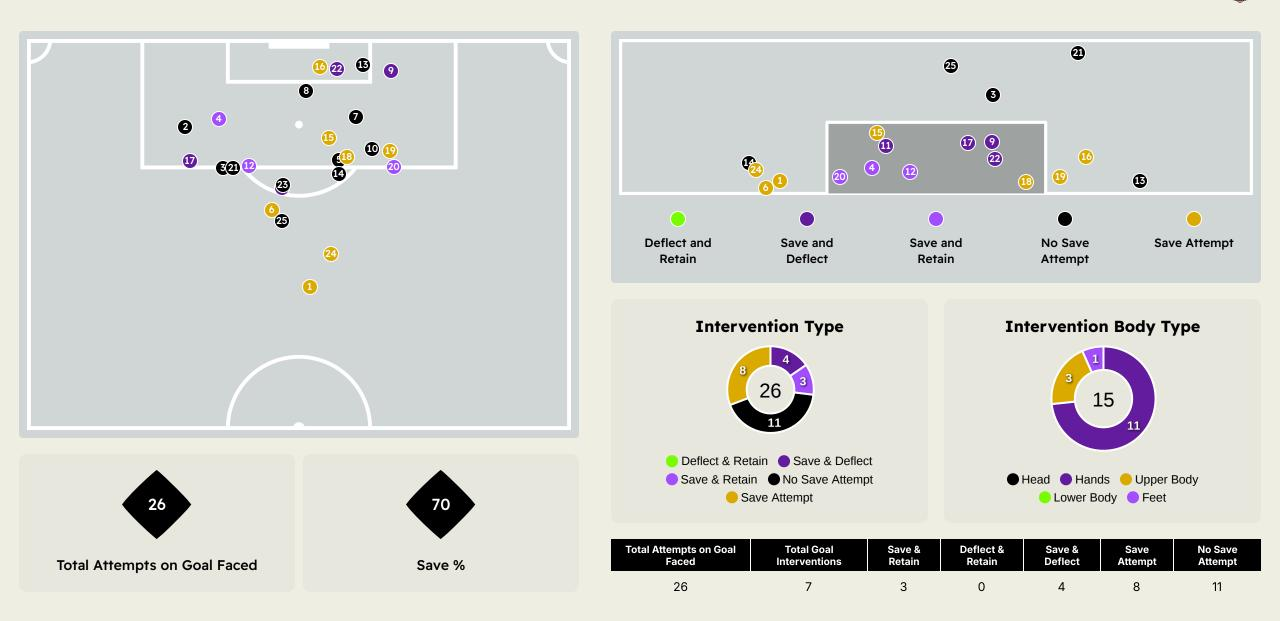


6

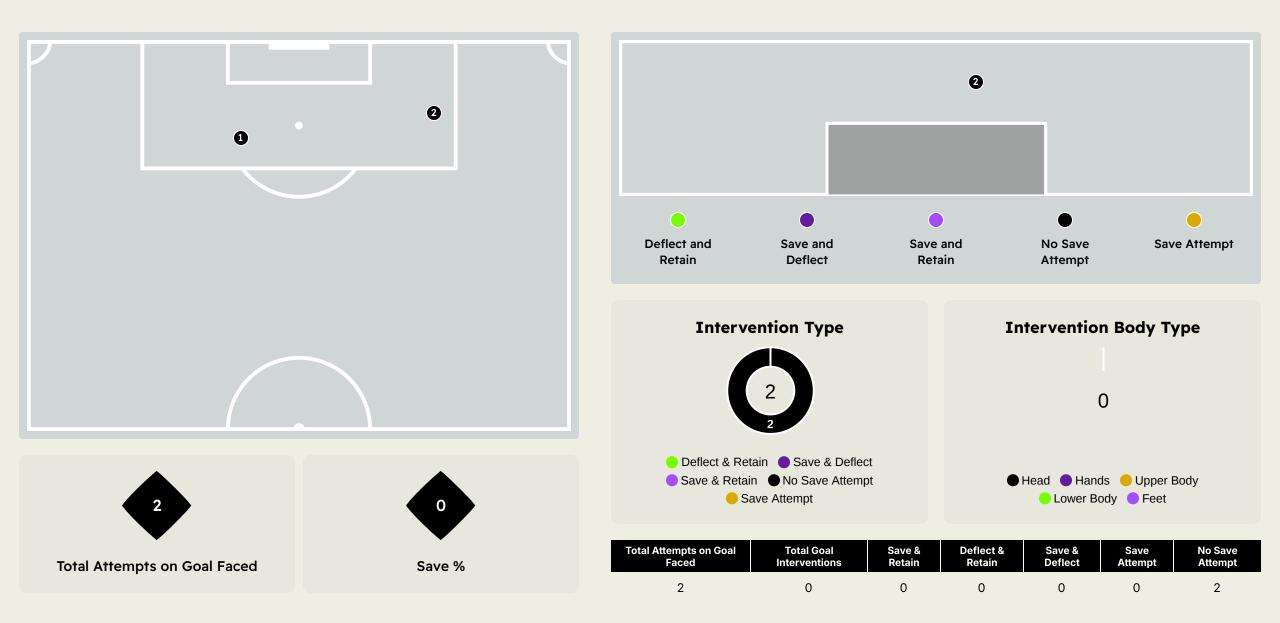
Goalkeeper Line Breaks

Goal Prevention



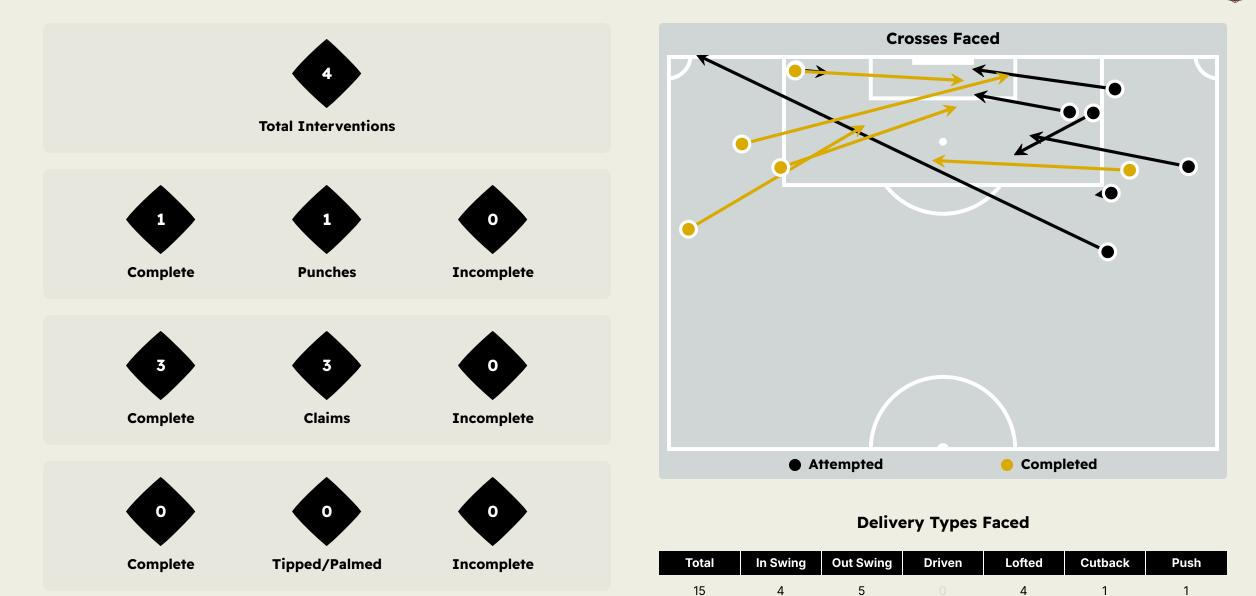


Goal Prevention



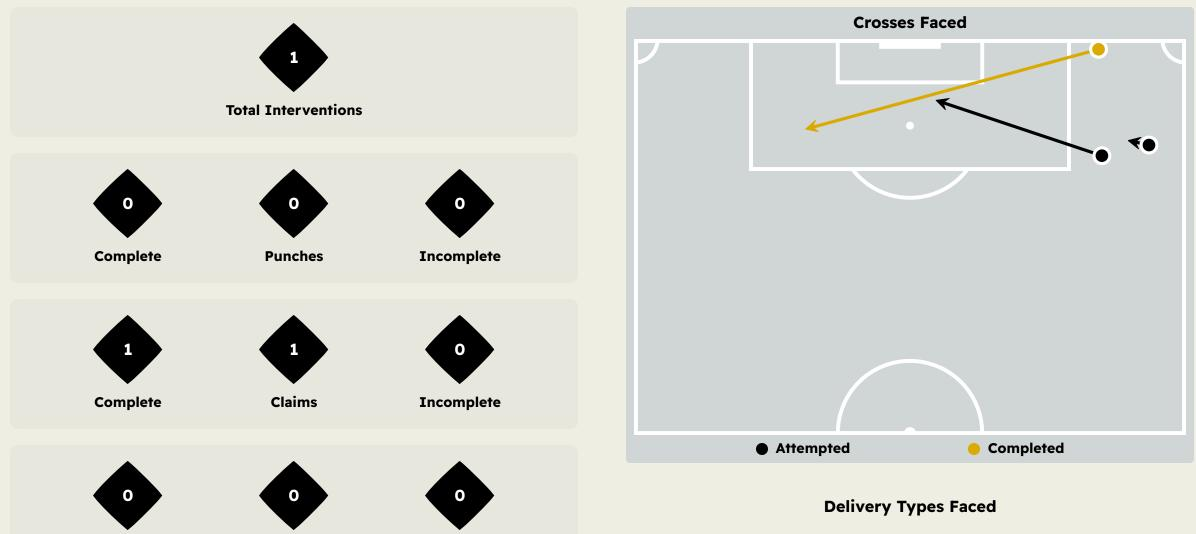
Aerial Control





Aerial Control

Manchester City FC



Tipped/Palmed

Complete

Incomplete

Total	In Swing	Out Swing	Driven	Lofted	Cutback	Push
6	3	2		1		







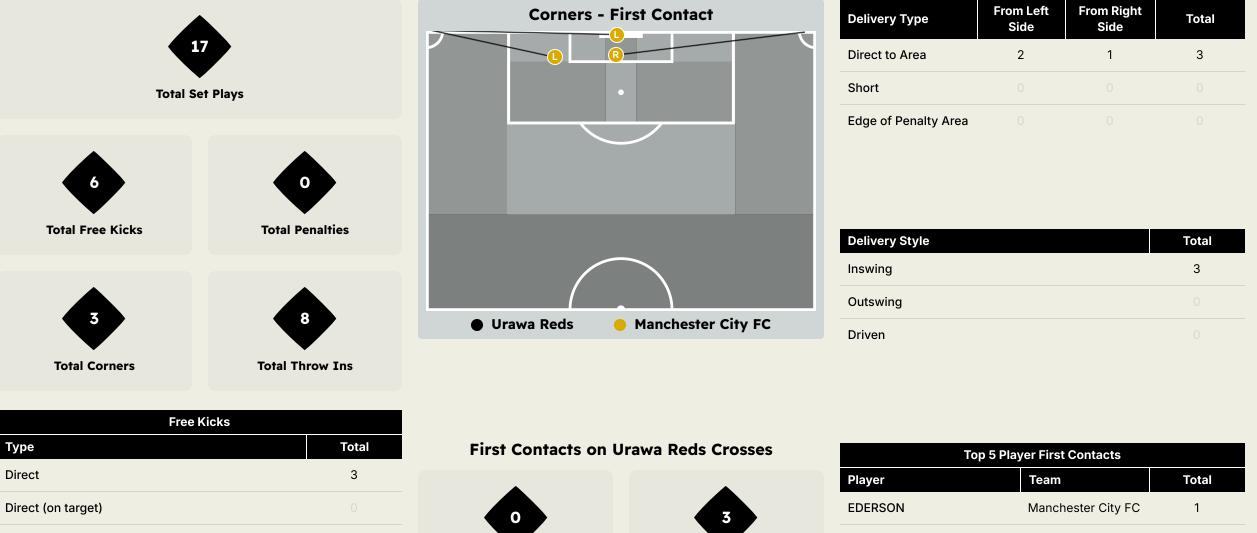
SET PLAYS

Set Plays - Corners

Direct (off target)

Indirect







3



By Manchester City FC

Player	Team	Total
EDERSON	Manchester City FC	1
AKE Nathan	Manchester City FC	1
MATHEUS NUNES	Manchester City FC	1

Set Plays - Corners

Manchester City FC



		Corners - Fi	irst Contact	Delivery Type	From Left Side	From Right Side	Total
28			B	Direct to Area	2	1	3
Total Set	t Plays			Short	2	1	3
12	0		6	Edge of Penalty Area		1	1
				Delivery Style			Total
Total Free Kicks	Total Penalties			Inswing			2
				Outswing			1
				Driven			
	9	Manchester City FC	C 😑 Urawa Reds				
Total Corners	Total Throw Ins						
					p 5 Player First	Contacts	
Free K	icks			Player	Team		Total
Туре	Total	First Contacts on Manc	hester City FC Crosses	KOVACIC Mateo	Manch	ester City FC	2
Direct	12			FODEN Phil	Manch	ester City FC	1
Direct (on target)		4	3	GOMEZ Sergio	Manch	ester City FC	1
Direct (off target)				NISHIKAWA Shusaku	Urawa	Reds	1
Indirect		By Manchester City FC	By Urawa Reds	SEKINE Takahiro	Urawa	Reds	1







INDIVIDUAL DATA IN POSSESSION

In Possession - Distributions



#	Player	Passes Attempted	Passes Completed	Pass Completion %	Switches of Play	Crosses Attempted	Crosses Completed	Line Breaks Attempted	Line Breaks Completed	Line Break Completion %	Ball Progressions	Take Ons	Step Ins	Attempts at Goal	Goals
1	NISHIKAWA Shusaku	44	31	70%	0	0	0	22	12	54%	0	0	0	0	0
3	ITO Atsuki	17	15	88%				6	5	83%	2		2		
5	HOIBRATEN Marius	30	26	87%				11	8	72%	1		1		
8	KOIZUMI Yoshio	15	13	87%	2			6	5	83%	1	1			
11	KANTE Jose	12	8	67%				3	1	33%				1	
14	SEKINE Takahiro	20	13	65%				9	6	66%	3	2	1		
15	AKIMOTO Takahiro	15	15	100%				2	2	100%					
19	IWAO Ken	25	23	92%		2		11	10	90%					
21	OKUBO Tomoaki	12	6	50%		1	1	5			1	1			
25	YASUI Kaito	27	24	89%	1			10	9	90%					
28	SCHOLZ Alexander	40	39	98%		2		15	13	86%	1		1		
9	LINSSEN Bryan	6	5	83%											
10	NAKAJIMA Shoya	8	4	50%	1			5	2	40%				1	
17	SCHALK Alex	9	6	67%				4	2	50%					
22	SHIBATO Kai	5	4	80%				1	1	100%					
26	OGIWARA Takuya	8	5	62%		1		3	2	66%	2	2			

In Possession - Offers & Receptions



		Offer movement types								
# Player	Total Offers	In Front	In Between	Out to In	In to Out	In Behind	No Movement	Offers Received		
1 NISHIKAWA Shusaku	4	0	0	0	0	0	4	1		
3 ITO Atsuki	16	4	4		3	4	1	3		
5 HOIBRATEN Marius	6	1					5	5		
8 KOIZUMI Yoshio	21	6	6		1		8	3		
11 KANTE Jose	24		9		2	12	1	6		
14 SEKINE Takahiro	13	1	5	2		3	2	2		
15 AKIMOTO Takahiro	27	3	1			13	10	5		
19 IWAO Ken	22	7	9	1	1		4	9		
21 OKUBO Tomoaki	10	2			1	5	2	7		
25 YASUI Kaito	40	12	15			10	3	8		
28 SCHOLZ Alexander	20	2	1			1	16	11		
9 LINSSEN Bryan	11		2			8	1	1		
10 NAKAJIMA Shoya	13	1	7		1	4		4		
17 SCHALK Alex	17	1	3	1	2	8	2	4		
22 SHIBATO Kai	1					1				
26 OGIWARA Takuya	9	1		1		4	3	3		

In Possession - Distributions



#	Player	Passes Attempted	Passes Completed	Pass Completion %	Switches of Play	Crosses Attempted	Crosses Completed	Line Breaks Attempted	Line Breaks Completed	Line Break Completion %	Ball Progressions	Take Ons	Step Ins	Attempts at Goal	Goals
31	EDERSON	48	43	90%	0	0	0	6	6	100%	0	0	0	0	0
2	WALKER Kyle	115	111	97%	3	2		37	37	100%	1		1		
5	STONES John	71	65	92%	1			14	12	85%					
6	AKE Nathan	79	77	97%	1	1	1	32	31	96%	1		1		
8	KOVACIC Mateo	60	58	97%				8	8	100%	2		2	3	1
10	GREALISH Jack	54	51	94%		5	2	10	9	90%	5	2	3	1	
16	RODRI	113	109	96%	1			42	40	95%	3		3	3	
20	BERNARDO SILVA	50	46	92%	1			9	8	88%	1	1		5	1
25	AKANJI Manuel	70	66	94%				16	14	87%					
27	MATHEUS NUNES	59	55	93%	2	4		10	9	90%	5	3	2	6	
47	FODEN Phil	44	39	89%		2	1	9	6	66%	1		1	2	
4	PHILLIPS Kalvin	14	13	93%	1			3	2	66%				1	
19	ALVAREZ Julian	9	9	100%				1	1	100%				2	
21	GOMEZ Sergio	16	16	100%				2	2	100%				1	
24	GVARDIOL Josko	17	16	94%	1			2	2	100%	1		1		
52	BOBB Oscar	19	17	89%		1	1	3	3	100%	1		1	1	

In Possession - Offers & Receptions



		Offer movement types											
# Player	Total Offers	In Front	In Between	Out to In	In to Out	In Behind	No Movement	Offers Received					
31 EDERSON	14	0	0	0	0	0	14	8					
2 WALKER Kyle	26	9				1	16	14					
5 STONES John	38	17	6	1		7	7	13					
6 AKE Nathan	19	5				6	8	9					
8 KOVACIC Mateo	129	43	26	7	10	27	16	37					
10 GREALISH Jack	67	7	7	3	1	26	23	23					
16 RODRI	87	51	16	1	1		18	60					
20 BERNARDO SILVA	61	10	17		4	12	18	25					
25 AKANJI Manuel	4	2	2					2					
27 MATHEUS NUNES	72	12	10	2	5	31	12	28					
47 FODEN Phil	64	25	17	2	3	13	4	26					
4 PHILLIPS Kalvin	13	9	3				1	5					
19 ALVAREZ Julian	18		10	1	2	4	1	9					
21 GOMEZ Sergio	5	3	1	1				3					
24 GVARDIOL Josko	3	1				2		1					
52 BOBB Oscar	24		1		1	9	13	6					



FIFA CLUB WORLD CUP Saudi Arabia 2023



INDIVIDUAL DATA OUT OF POSSESSION

Out of Possession



#	Player	Tackles Made / Won	Blocks	Interceptions	Pressing Direct	Pressing Indirect	Duels Won - Aerial	Duels Won - Physical	Possession Contests won	Clearances	Loose Ball Receptions	Pushing On	Pushing On into Pressing	Possession Regains	Possession Interrupted
1	NISHIKAWA Shusaku	0 / 0	0	0	0	0	0	0	0	0	0	0	0	10	0
3	ITO Atsuki	2/0	3		5	18			1		4	32	13	1	4
5	HOIBRATEN Marius	1/0	2		4	5	1		1	5	1	10	3	3	2
8	KOIZUMI Yoshio	2/2	1	1	5	42					2	43	31	3	1
11	KANTE Jose	2/0	3	1	7	52	1		1		4	32	15	1	3
14	SEKINE Takahiro	8 / 0	6	1	5	46	1		1	1	4	31	21	2	8
15	AKIMOTO Takahiro	4 / 1	5		8	30	3		3	2	4	42	23	2	5
19	IWAO Ken	5/0	3		10	29				4	3	51	25	2	7
21	OKUBO Tomoaki	2/0			5	32					1	22	14	1	
25	YASUI Kaito	2 / 1	1	2	1	30					4	52	16	4	
28	SCHOLZ Alexander	7 / 1	3		9	5	1		1	2		33	7	3	1
9	LINSSEN Bryan	1/0	1	1	5	18			1		1	21	13	1	2
10	NAKAJIMA Shoya	3 / 0			2	22					2	17	9		1
17	SCHALK Alex	1/1			3	13					2	16	9	1	
22	SHIBATO Kai	2/0		1	2	11				1	3	8	3		2
26	OGIWARA Takuya	2/0			3	12					1	21	13		

Out of Possession

Manchester City FC



#	Player	Tackles Made / Won	Blocks	Interceptions	Pressing Direct	Pressing Indirect	Duels Won - Aerial	Duels Won - Physical	Possession Contests won	Clearances	Loose Ball Receptions	Pushing On	Pushing On into Pressing	Possession Regains	Possession Interrupted
31	EDERSON			1							6			10	
2	WALKER Kyle	3 / 1		2	2	3	2		2	2	9	4	1	6	3
5	STONES John	2 / 0	1	1	3		1		1	2	4	2		6	1
6	AKE Nathan	5/2	2	1	7	5	1	1	2	3	4	8	4	6	3
8	KOVACIC Mateo	2 / 1	2		2	16			1	1	3	24	8	2	
10	GREALISH Jack	1/0			1	20					5	11	7	1	
16	RODRI	2/0	2	1	2	9					9	9	4	4	1
20	BERNARDO SILVA	2/0			2	20				1	3	20	11		
25	AKANJI Manuel		1	3	1	3				1	6	5	3	4	1
27	MATHEUS NUNES	5 / 1			5	13	2		2	2	1	14	11	2	3
47	FODEN Phil	1/1			2	25					2	20	15	1	
4	PHILLIPS Kalvin	1/0			2	5					4	3	1		
19	ALVAREZ Julian			1	1	10					2	5	4	1	
21	GOMEZ Sergio	3/0				1	1		1	1	1	2	1	1	3
24	GVARDIOL Josko	1/0				2	1		1		2	4	1		
52	BOBB Oscar	1/1			1	8					1	6	3	1	







INDIVIDUAL DATA PHYSICAL

Physical Data



#	Player	Total Distance (m)	Zone 1: 0-7 km/h (m)	Zone 2: 7-15 km/h (m)	Zone 3: 15-20 km/h (m)	Zone 4: 20-25 km/h (m)	Zone 5: 25+ km/h (m)	High Speed Runs (Zone 4)	Sprints (Zone 5)	Top Speed (km/h)
1	NISHIKAWA Shusaku	3176.0	2682.4	450.7	42.9					18.9
3	ITO Atsuki	6881.9	2357.1	3116.1	1013.7	344.8	49.5	92.0	32.0	29.0
5	HOIBRATEN Marius	9568.6	3409.3	4677.1	1045.9	394.2	43.1	97.0	32.0	27.3
8	KOIZUMI Yoshio	8749.6	2451.6	4359.1	1283.6	487.4	168.0	112.0	45.0	31.7
11	KANTE Jose	7903.1	2658.6	3497.9	1235.3	371.4	140.7	111.0	35.0	29.8
14	SEKINE Takahiro	10613.6	3623.5	4834.5	1327.8	631.5	196.4	116.0	55.0	32.1
15	AKIMOTO Takahiro	9777.6	4043.0	4091.9	920.1	474.2	248.4	92.0	45.0	31.5
19	IWAO Ken	9530.5	2794.3	4710.9	1385.7	594.7	44.8	126.0	40.0	26.7
21	OKUBO Tomoaki	6962.9	2136.9	3083.1	1096.0	411.5	236.0	92.0	29.0	33.0
25	YASUI Kaito	11666.0	3617.6	5835.3	1482.7	598.5	133.0	151.0	47.0	31.0
28	SCHOLZ Alexander	9272.6	3731.3	4227.4	979.2	311.6	24.1	91.0	26.0	29.7
9	LINSSEN Bryan	3354.0	1166.5	1415.7	515.5	223.7	32.9	44.0	17.0	27.7
10	NAKAJIMA Shoya	3868.7	864.7	2202.1	561.7	155.5	84.7	51.0	15.0	29.7
17	SCHALK Alex	4340.3	1475.7	1688.8	846.8	255.6	73.8	63.0	24.0	29.7
22	SHIBATO Kai	2138.4	551.9	920.2	464.9	161.5	40.0	42.0	15.0	27.9
26	OGIWARA Takuya	4382.5	1429.1	1853.8	536.9	359.8	202.9	52.0	33.0	33.3

Physical Data



# Player	Total Distance (m)	Zone 1: 0-7 km/h (m)	Zone 2: 7-15 km/h (m)	Zone 3: 15-20 km/h (m)	Zone 4: 20-25 km/h (m)	Zone 5: 25+ km/h (m)	High Speed Runs (Zone 4)	Sprints (Zone 5)	Top Speed (km/h)
31 EDERSON	3785.6	2839.2	826.4	106.8	12.9		16.0	1.0	23.0
2 WALKER Kyle	9574.0	4320.8	3554.8	942.1	467.2	289.1	84.0	36.0	33.5
5 STONES John	8944.1	3265.5	3479.2	1615.3	462.4	121.6	131.0	37.0	31.8
6 AKE Nathan	9633.6	3365.0	4766.7	959.5	408.5	133.9	90.0	37.0	33.1
8 KOVACIC Mateo	11013.7	3801.9	4596.0	1793.0	603.6	219.2	146.0	53.0	32.6
10 GREALISH Jack	9636.4	4159.1	3694.6	1091.8	516.5	174.4	92.0	42.0	30.1
16 RODRI	9219.3	3217.6	4377.3	1225.3	367.9	32.3	106.0	28.0	27.8
20 BERNARDO SILVA	7852.7	2519.2	3450.5	1374.2	448.4	60.5	114.0	31.0	29.2
25 AKANJI Manuel	6765.9	2735.5	2708.4	878.9	357.9	85.3	79.0	36.0	29.9
27 MATHEUS NUNES	11249.7	3982.4	4916.1	1372.5	740.2	238.5	128.0	58.0	34.9
47 FODEN Phil	8479.6	2738.9	4015.1	1055.7	582.5	88.2	94.0	37.0	31.6
4 PHILLIPS Kalvin	1988.1	531.0	967.0	414.7	66.2	9.3	34.0	4.0	26.8
19 ALVAREZ Julian	3207.7	1149.3	1410.1	384.6	233.2	30.5	30.0	20.0	28.6
21 GOMEZ Sergio	1968.6	503.6	1012.1	257.3	160.4	35.4	28.0	9.0	29.1
24 GVARDIOL Josko	3277.9	1049.3	1397.4	508.1	230.8	92.1	41.0	17.0	30.5
52 BOBB Oscar	3313.1	1060.5	1437.2	436.3	280.6	98.4	44.0	23.0	27.9



FIFA CLUB WORLD CUP Saudi Arabia 2023

