# **POST MATCH SUMMARY REPORT**



FIFA CLUB WORLD CUP Saudi Arabia 2023

PRESENTED BY

# Manchester City FC 4 - 0 Fluminense FC

Final - Match 7 22 December 2023 21:00 Kick Off King Abdullah Sports City Stadium

#### Match Summary - Teams

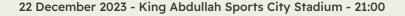
# Manchester City FC

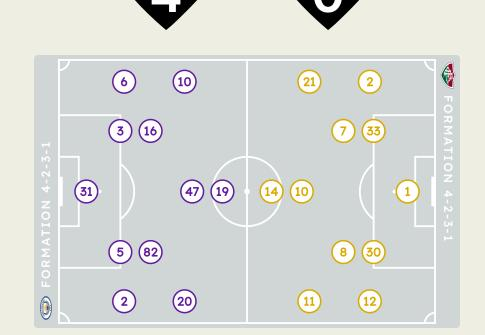
#### STARTING

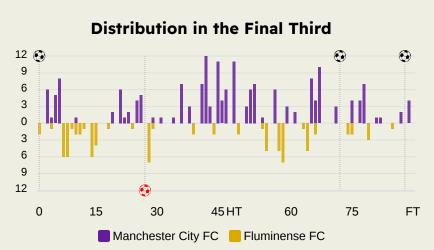
31 GK EDERSON WALKER Kyle (C)  $(\overset{\circ}{\otimes})$ 2 DF RUBEN DIAS Ø 3 DF Ø DF STONES John 🛛 🖊 75' 5 AKE Nathan 🛛 🦊 81'  $(\bigcirc$ DF 6 GREALISH Jack 10 MF RODRI 🖊 74'  $(\bigcirc$ MF 16 FW ALVAREZ Julian C 🛞 1' 💮 88' 19 BERNARDO SILVA  $(\overset{\circ}{\bigcirc}$ 20 MF MF FODEN Phil 😔 72' 🖊 81' C 47 Ø DF LEWIS Rico 🖊 61' 82

#### SUBSTITUTES

- GK ORTEGA Stefan 18 GK CARSON Scott 33 PHILLIPS Kalvin Ø 4 MF KOVACIC Mateo 6 MF **†** 61' 8 C DF GOMEZ Sergio 21 GVARDIOL Josko C **1** 75' 24 DF AKANJI Manuel **†** 74'  $(\overset{\circ}{\bigcirc}$ 25 DF MATHEUS NUNES **+ 81'** 27 MF FW BOBB Oscar 🛉 81' C 52 C ALLEYNE Max 68 DF SUSOHO Mahamadou C 76 DF
- 92 MF HAMILTON Micah










	ST/	ARTI	NG
FABIO	GK	1	$\otimes$
SAMUEL XAVIER	DF	2	$\bigcirc$
ANDRE	MF	7	$\otimes$
MARTINELLI	MF	8	$\bigcirc$
<b>4 60'</b> GANSO	MF	10	$\bigcirc$
<b>↓ 46'</b> KENO	FW	11	$\bigcirc$
61' 57' MARCELO	DF	12	$^{\circ}$
CANO German	FW	14	$^{\circ}$
ARIAS Jhon	MF	21	$\odot$
<b>4 61'</b> FELIPE MELO	DF	30	8
🖊 73' (C) NINO	DF	33	8

#### SUBSTITUTES

0
$^{\circ}$
0
0
0
0
0
0
0
0
0
0

8

#### Match Summary - Key Statistics



Possession											
Total		49.3%	7.9%	42.8%		Total					
4				0							
15 (8)				5 (2)							
545 (500)				463 (415)							
92 %				90 %							
95				57							
7				5							
158				58							
9			Crosses			7					
13			Ball Progressions			24					
287 (67)		Defen	sive Pressures Applied (Direct Press	ures)		277 (49)					
39			Forced Turnovers			38					
52				48							
105 km				97.1 km							
5.8 km		Zon	e 4 – Low Speed Sprinting: 20-25 km	ı/h		5.1 km					

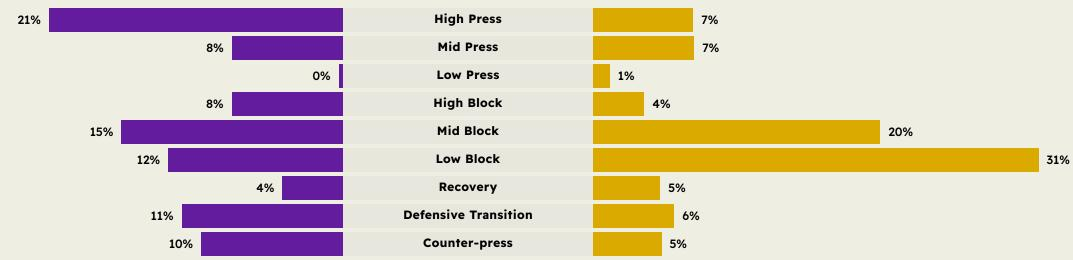
## Manchester City FC

**Phases of Play** 





#### **OUT OF POSSESSION**





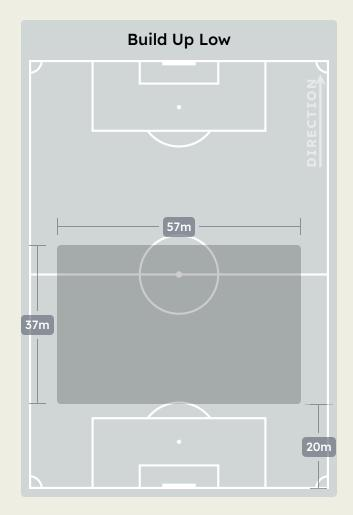


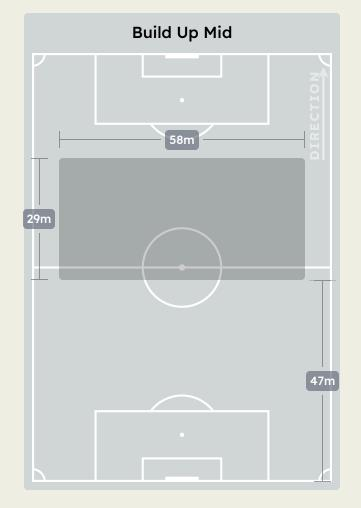


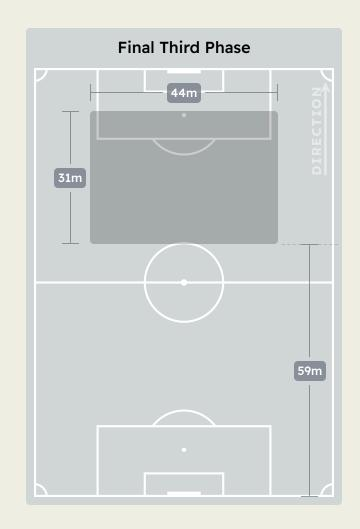
# **IN POSSESSION**

# Manchester City FC v Fluminense FC

#### In Possession Line Height & Team Length

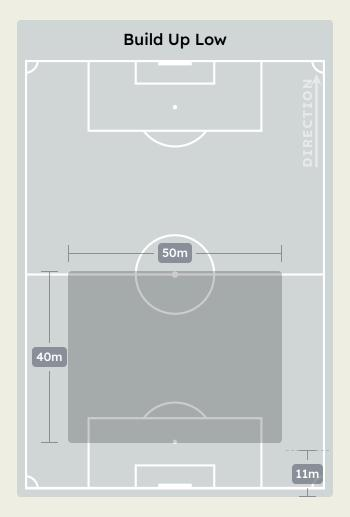


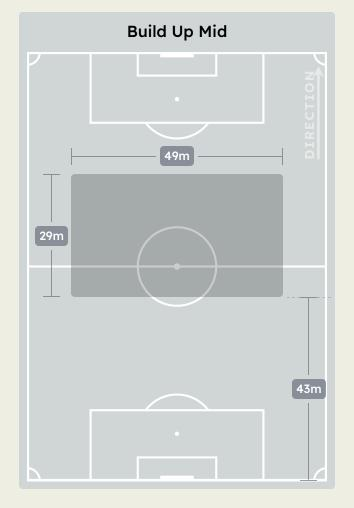


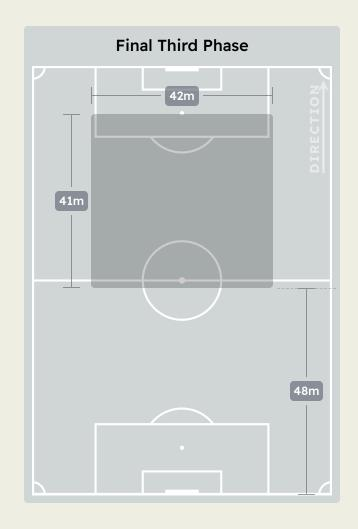


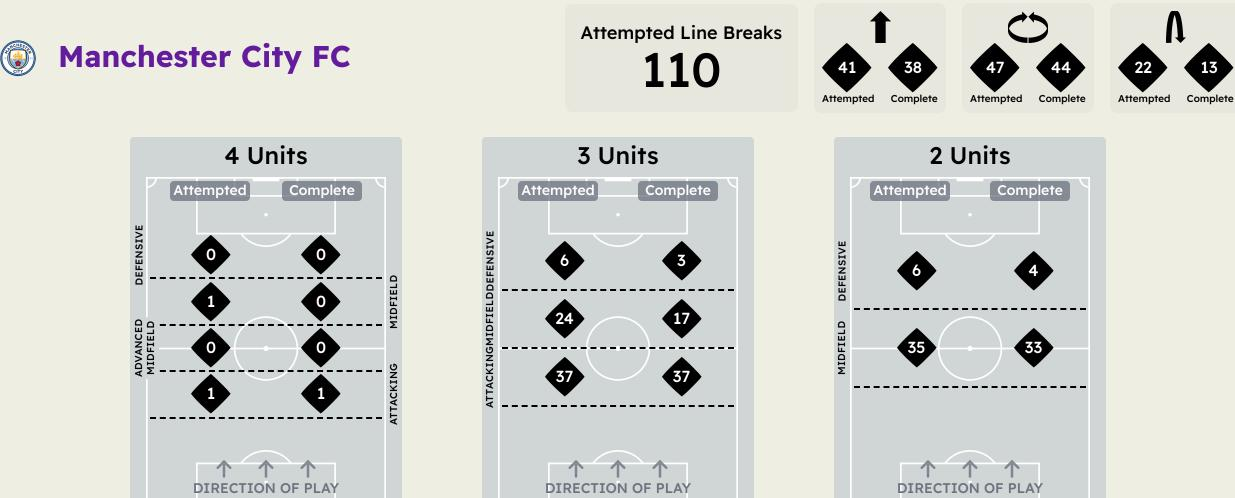
#### In Possession Line Height & Team Length











Attempted Line Breaks	2
Inside Shape	2
Outside Shape	0

Attempted Line Breaks	67
Inside Shape	37
Outside Shape	30

**Attempted Line Breaks** 

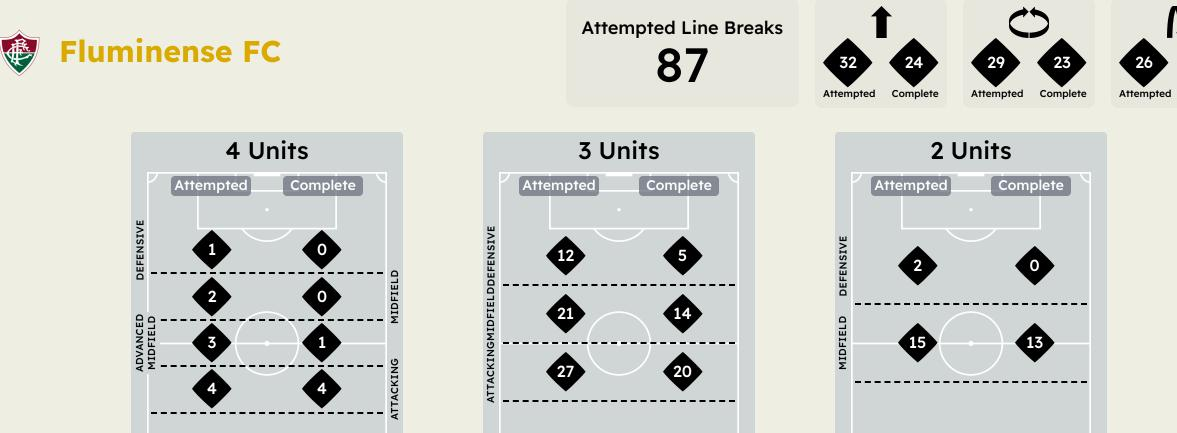
**Inside Shape** 

**Outside Shape** 

41

19

22

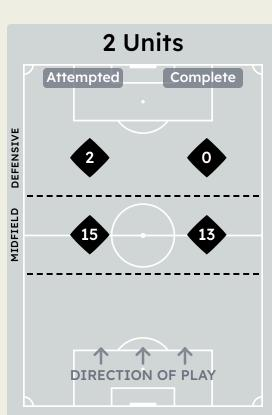




10
7
3

60
35
25

**DIRECTION OF PLAY** 



Λ

10

Complete

Attempted Line Breaks	17
Inside Shape	9
Outside Shape	8




						4 Uı	nits		3 Units 2 Units			Direction			Distribution Type				
#	Player	Line Breaks Attempted		Line Break Completion %	Attacking Line	Attacking Midfield Line	Midfield Line	Defensive Line	Attacking Line	Midfield Line	Defensive Line	Midfield Line	Defensive Line	Through	Around	Over	Pass	Cross	Ball Progression
31	EDERSON	13	8	61%	1		1		6	3	2			7	1	5	13		
2	WALKER Kyle	22	22	100%					9	4		9		5	14	3	21		1
3	RUBEN DIAS	10	7	70%					6	2		2		2	5	3	10		
5	STONES John	2	2	100%					1			1		2			2		
6	AKE Nathan	17	16	94%					4	2		10	1	5	9	3	17		
10	GREALISH Jack	4	3	75%						3	1			2	1	1	4		
16	RODRI	24	23	95%					8	6		9	1	14	6	4	23		1
19	ALVAREZ Julian	2	1	50%							1		1	1	1		1	1	
20	BERNARDO SILVA	2	2	100%					1			1		1	1		2		
47	FODEN Phil	8	5	62%					1	3		2	2	1	6	1	6	2	
82	LEWIS Rico	2	2	100%								1	1	1	1		2		
8	KOVACIC Mateo	1	1	100%						1					1		1		
24	GVARDIOL Josko	1	1	100%					1							1	1		
25	AKANJI Manuel	1	1	100%							1					1	1		
27	MATHEUS NUNES																		
52	BOBB Oscar	1	1	100%							1				1		1		



						4 Ui	nits		3 Units 2 Units			Direction			Distribution Type				
# Play	yer	Line Breaks Attempted	Line Breaks Completec	Line Break Completion %	Attacking Line	Attacking Midfield Line	Midfield Line	Defensive Line	Attacking Line	Midfield Line	Defensive Line	Midfield Line	Defensive Line	Through	Around	Over	Pass	Cross	Ball Progression
1 FAB	BIO	4	2	50%		1			2	1				3		1	4		
2 SAN	MUEL XAVIER	6	4	66%				1	1	2		1	1	1	4	1	6		
7 ANI	DRE	10	9	90%	2				6	2				5	4	1	10		
8 MA	ARTINELLI	8	6	75%		1			4			3		4	3	1	7		1
10 GAN	NSO	9	6	66%					3	1	1	4		5	3	1	9		
11 KEN	NO	2	2	100%						1	1			1		1	2		
12 MA	ARCELO	12	6	50%			1		1	4	4	2		3	3	6	12		
14 CAN	NO German	1								1					1		1		
21 ARI.	IAS Jhon	3	1	33%					1	1	1				3			1	2
30 FEL	LIPE MELO	13	9	69%	1	1			4	3	1	3		3	4	6	13		
33 NIN	10	7	4	57%	1		1		2	2	1			2	1	4	7		
4 MA	ARLON	3	2	66%						1	2					3	3		
5 ALE	EXSANDER	2	1	50%								2		1	1		2		
9 JOF	HN KENNEDY	2	2	100%					1		1			2			1		1
40 DIO	OGO BARBOSA	3	2	66%					2	1				1	2		3		
45 LIM	1A	2	1	50%						1			1	1		1	1	1	

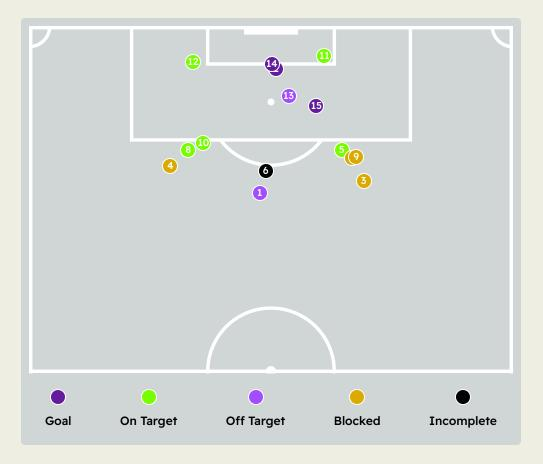
#### **Passing Networks**



#### **Passing Networks**



#	Passes From 🔱 to 🌙	FABIO	SAMUEL XAVIER	ANDRE	MARTINELLI	GANSO	KENO	MARCELO	CANO	ARIAS Jhon	FELIPE	NINO	MARLON	ALEXSANDER	JOHN	DHN DIOGO INEDY BARBOSA	LIMA	Тор 5 .	Player to Player Pa	assers
									German		MELO				KENNEDY			Player	Passed To	% of Total Team Passes
1	FABIO		2	8	4	1		2	1		4	4						ANDRE	NINO	4.5%
2	SAMUEL XAVIER	3		3	7	4	1		1	5		7	1			1	1	NINO	ANDRE	3.7%
7	ANDRE	3	4		6	7	1	4		6	11	18	3			5	1		FELIPE	0.7%
8	MARTINELLI	1	4	11		5	1	4	1	2	4	7	2	2	1	1	2	ANDRE	MELO	2.7%
10	GANSO	2	2	7	4		4	3	2	2	4	2						MARTINELLI	ANDRE	2.7%
11	KENO		1	2	0	2		1		2								NINO	SAMUEL XAVIER	2.5%
12	MARCELO			1	4	1	2		1	3	2									
14	CANO German		1		4	1	0	0		4	2									
21	ARIAS Jhon		5	3	2	3	2	1	1		3	3		1	3		2			
30	FELIPE MELO	4	1	6	4	2		5	2	3		6	0							
33	NINO	8	10	15	4	4		1	1	1	5		0	0						
4	MARLON	2	3	2	2					2	0	0		1		2				
5	ALEXSANDER		1	3	1					3		0	0		0		1			
9	JOHN KENNEDY		2										3	1		0				
40	DIOGO BARBOSA			3										2	1		2			
45	LIMA			1	2					3			1		2	1				

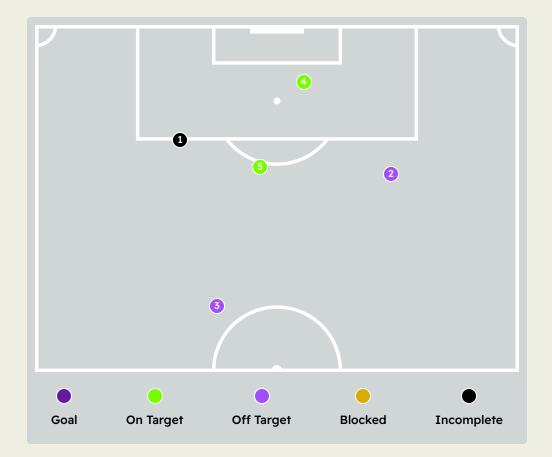






Time	Player	Outcome	Body Part	Delivery Type
0	6 AKE Nathan	Off Target	Left Foot	Loose Ball
0	19 ALVAREZ Julian	On Target - Goal	Upper Body	Other
21	2 WALKER Kyle	Incomplete - Blocked	Right Foot	Pass
23	19 ALVAREZ Julian	Incomplete - Blocked	Right Foot	Freekick
25	19 ALVAREZ Julian	Deflected On Target - Defensive Event	Left Foot	Pass
34	47 FODEN Phil	Incomplete - Referee Event	Left Foot	Corner
36	47 FODEN Phil	Incomplete - Blocked	Left Foot	Pass
41	10 GREALISH Jack	On Target - Saved	Right Foot	Pass
41	47 FODEN Phil	Incomplete - Blocked	Left Foot	Pass
46	47 FODEN Phil	On Target - Saved	Left Foot	Pass
46	20 BERNARDO SILVA	On Target - Saved	Head	Other
51	47 FODEN Phil	On Target - Saved	Left Foot	Pass
61	5 STONES John	Off Target	Head	Corner
71	47 FODEN Phil	On Target - Goal	Left Foot	Cross
87	19 ALVAREZ Julian	On Target - Goal	Right Foot	Pass



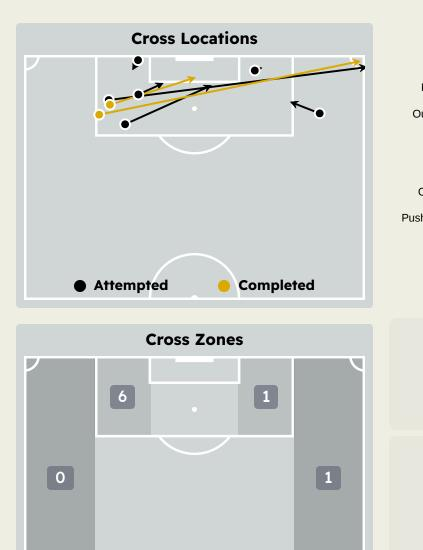






Time	Player	Outcome	Body Part	Delivery Type
10	14 CANO German	Incomplete - Player On Ball Error	Right Foot	Pass
11	11 <b>KENO</b>	Off Target	Right Foot	Pass
36	14 CANO German	Off Target	Right Foot	Loose Ball
39	21 ARIAS Jhon	On Target - Saved	Head	Corner
78	9 JOHN KENNEDY	On Target - Saved	Left Foot	Other

#### **Crosses (Open Play)**



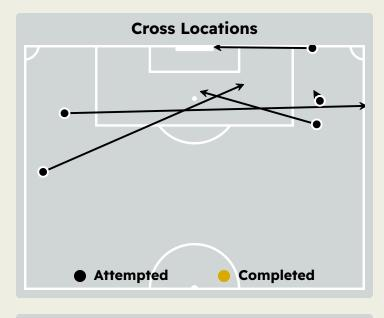
Delivery Type							
Inswing							
Dutswing 1							
Driven	1						
Lofted	2						
Cutback							
h Cross 4							
Total					8		
	0	2	4	6	8		
Attempted Completed 2							
Most Crosses Attempted							
2							
ALVAREZ Julian CENTRE FORWARD							

0



Player	Inswing	Outswing	Driven	Lofted	Cutback	Push Cross	Total Attempted
EDERSON							
WALKER Kyle							
RUBEN DIAS							
STONES John							
AKE Nathan				1			1
GREALISH Jack						1	1
RODRI							
ALVAREZ Julian		1	1				2
BERNARDO SILVA							
FODEN Phil				1		1	2
LEWIS Rico						1	1
KOVACIC Mateo						1	1
GVARDIOL Josko							
AKANJI Manuel							
MATHEUS NUNES							
BOBB Oscar							
	EDERSON WALKER Kyle RUBEN DIAS STONES John AKE Nathan GREALISH Jack GREALISH Jack RODRI ALVAREZ Julian BERNARDO SILVA BERNARDO SILVA I DEN Phil LEWIS Rico KOVACIC Mateo GVARDIOL Josko AKANJI Manuel	EDERSON0WALKER Kyle0RUBEN DIAS0STONES John0AKE Nathan0GREALISH Jack0RODRI0ALVAREZ Julian0BERNARDO SILVA0FODEN Phil0LEWIS Rico0GVARDIOL Josko0AKANJI Manuel0MATHEUS NUNES0	EDERSON0WALKER Kyle0RUBEN DIAS0STONES John0AKE Nathan0GREALISH Jack0RODRI0ALVAREZ Julian1BERNARDO SILVA0FODEN Phil0LEWIS Rico0GVARDIOL Josko0AKANJI Manuel0MATHEUS NUNES0O0	EDERSON000WALKER Kyle000RUBEN DIAS000STONES John000AKE Nathan000GREALISH Jack000RODRI011BERNARDO SILVA000FODEN Phil000LEWIS Rico000GVARDIOL Josko000AKANJI Manuel000	EDERSON00000WALKER Kyle00000RUBEN DIAS000000STONES John000011GREALISH Jack000000RODRI0000000BERNARDO SILVA000110FODEN Phil000000KOVACIC Mateo000000AKANJI Manuel000000	EDERSONOOOOOWALKER KyleOOOOORUBEN DIASOOOOOSTONES JohnOOOOOAKE NathanOOOOOGREALISH JackOOOOORODRIOOOOOBERNARDO SILVAOOOOOFODEN PhilOOOOOKOVACIC MateoOOOOOGVARDIOL JoskoOOOOOMATHEUS NUNESOOOOO	Player         Inswing Outswing Driven Lored Cuback Cross           EDERSON         0         0         0         0         0         0           WALKER Kyle         0         0         0         0         0         0         0         0           RUBEN DIAS         0         0         0         0         0         0         0         0         0           STONES John         0         0         0         0         0         1         0         0           GREALISH Jack         0         0         0         0         0         0         1           RODRI         0         0         0         0         0         0         0         0           BERNARDO SILVA         0         0         0         0         0         1         1         0         0         1           FODEN Phil         0         0         0         0         0         1

#### **Crosses (Open Play)**





Delivery Type								
Inswing								
Outswing 3								
Driven								
Lofted			2					
Cutback								
Push Cross								
Total						5		
	0	1	2	3	4	5		
Atte	Attempted Completed							
•	5 0							
Most Crosses Attempted								
•								
2								
ARIAS Jhon ATTACKING MIDFIELD RIGHT								

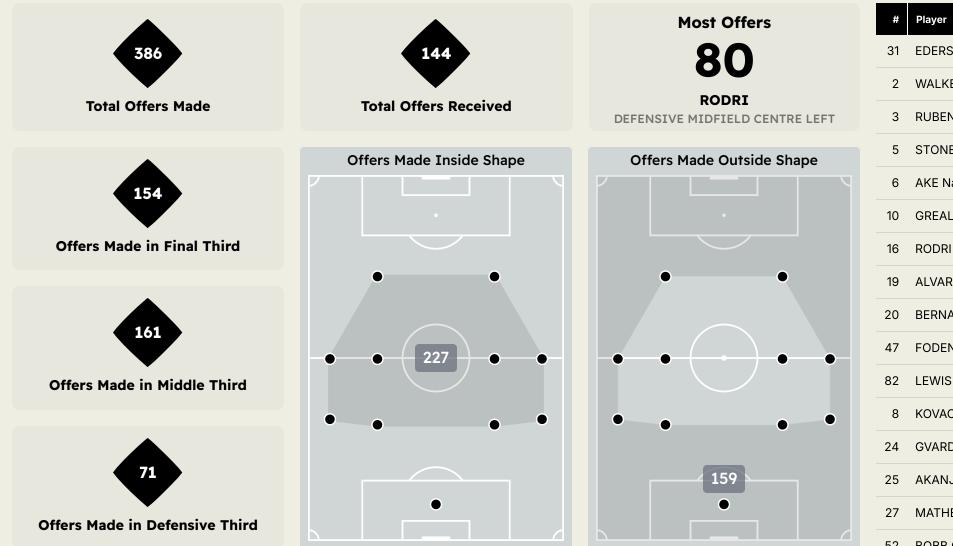
P



#	Player	Inswing	Outswing	Driven	Lofted	Cutback	Push Cross	Total Attempted
1	FABIO							
2	SAMUEL XAVIER		1					1
7	ANDRE							
8	MARTINELLI							
10	GANSO							
11	KENO							
12	MARCELO							
14	CANO German							
21	ARIAS Jhon		1		1			2
30	FELIPE MELO							
33	NINO							
4	MARLON							
5	ALEXSANDER							
9	JOHN KENNEDY							
40	DIOGO BARBOSA		1					1
45	LIMA				1			1

#### **Offering to Receive**





#	Player	Offers Made	Offers Received	% Made & Received
31	EDERSON	2	0	0%
2	WALKER Kyle	25	17	68%
3	RUBEN DIAS	20	6	30%
5	STONES John	40	13	32.5%
6	AKE Nathan	5	1	20%
10	GREALISH Jack	29	10	34.5%
16	RODRI	80	40	50%
19	ALVAREZ Julian	18	3	16.7%
20	BERNARDO SILVA	43	15	34.9%
47	FODEN Phil	49	13	26.5%
82	LEWIS Rico	50	15	30%
8	KOVACIC Mateo	12	8	66.7%
24	GVARDIOL Josko	2	0	0%
25	AKANJI Manuel	6	2	33.3%
27	MATHEUS NUNES	4	1	25%
52	BOBB Oscar	1	0	0%

#### **Offering to Receive**

# Fluminense FC



% Made &

Received

66.7%

34.7%

66.7%

31.9%

61.1%

26.1%

25%

16.7%

30.8%

57.1%

86.7%

50%

33.3%

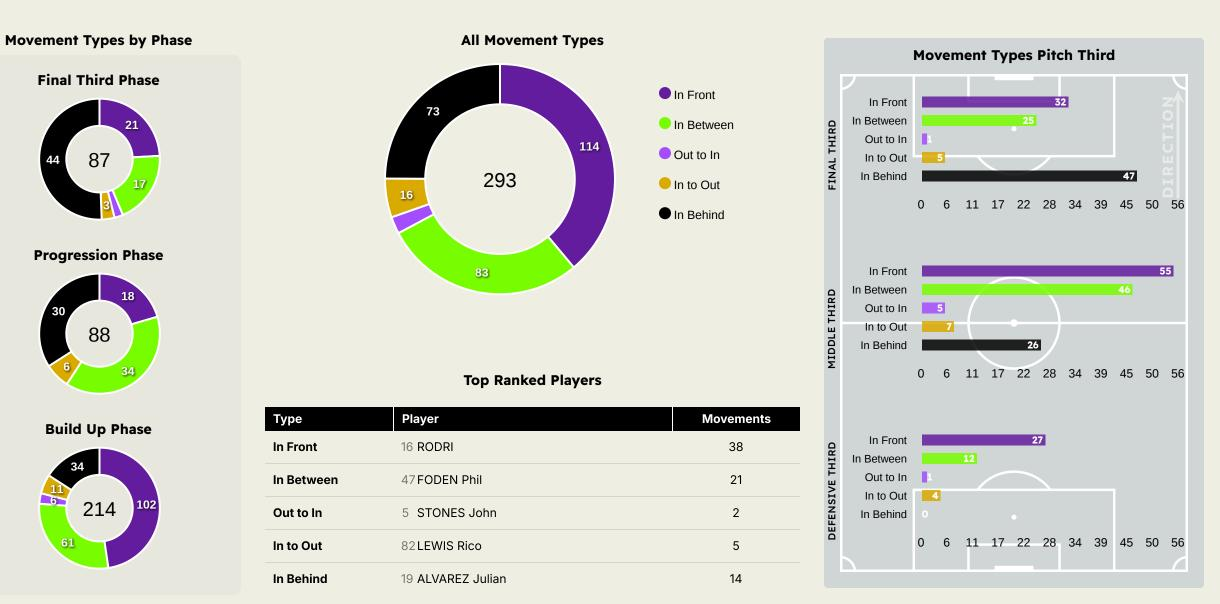
28.6%

31.2%

37.5%

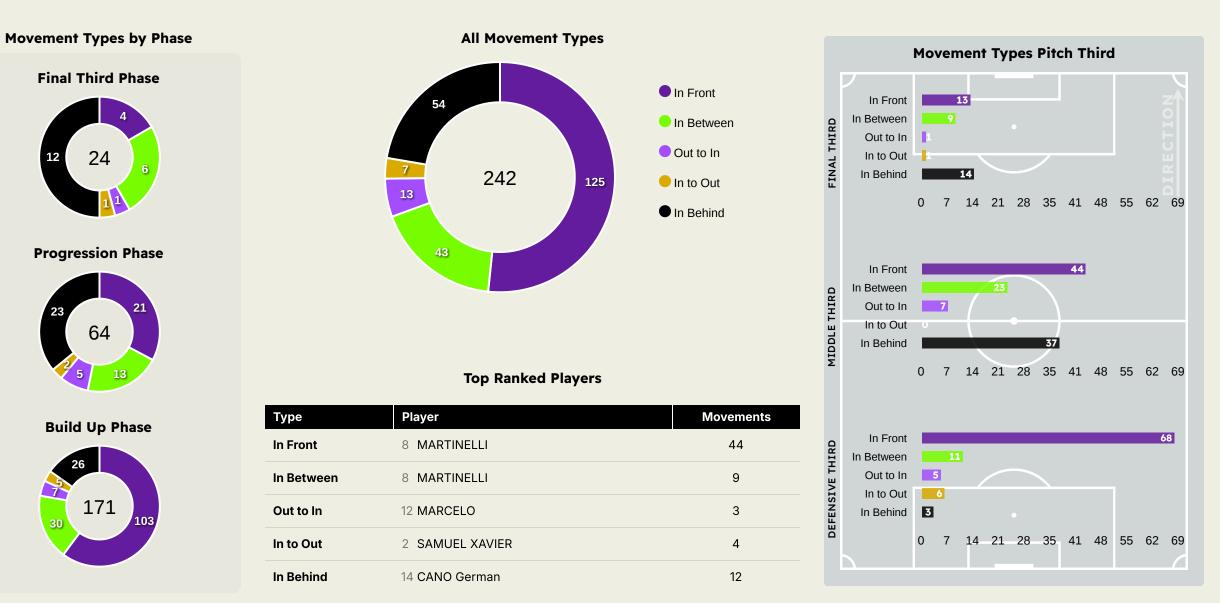


#### **Movement to Receive**



#### **Movement to Receive**

Fluminense FC







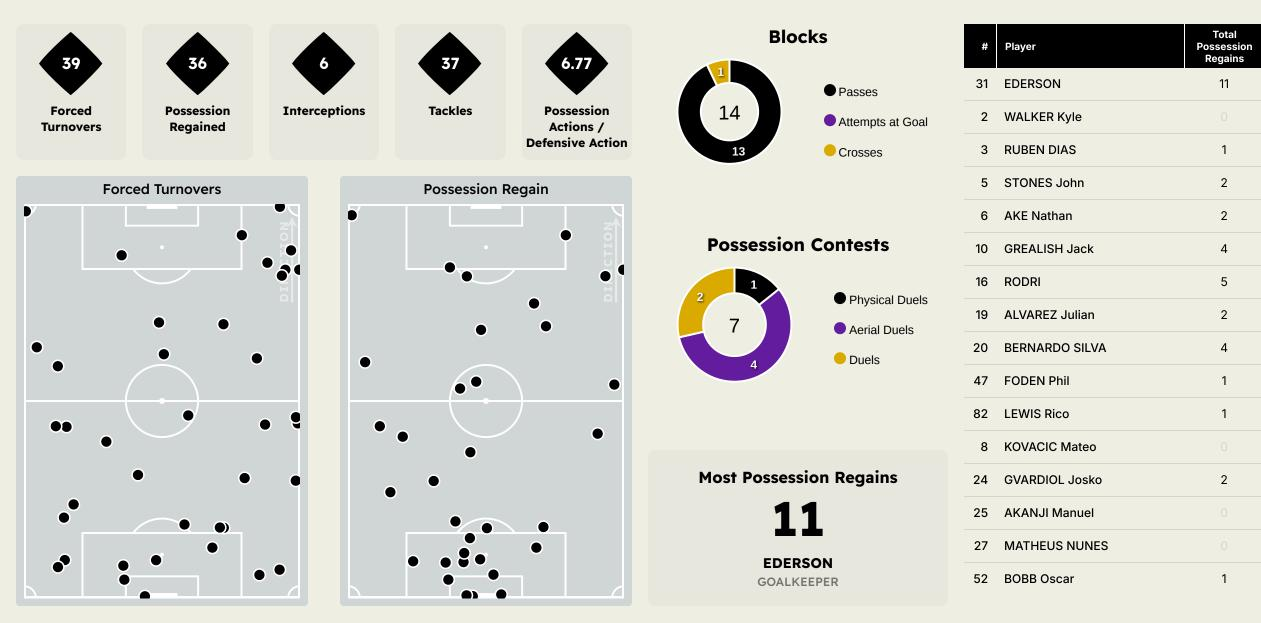


# **OUT OF POSSESSION**

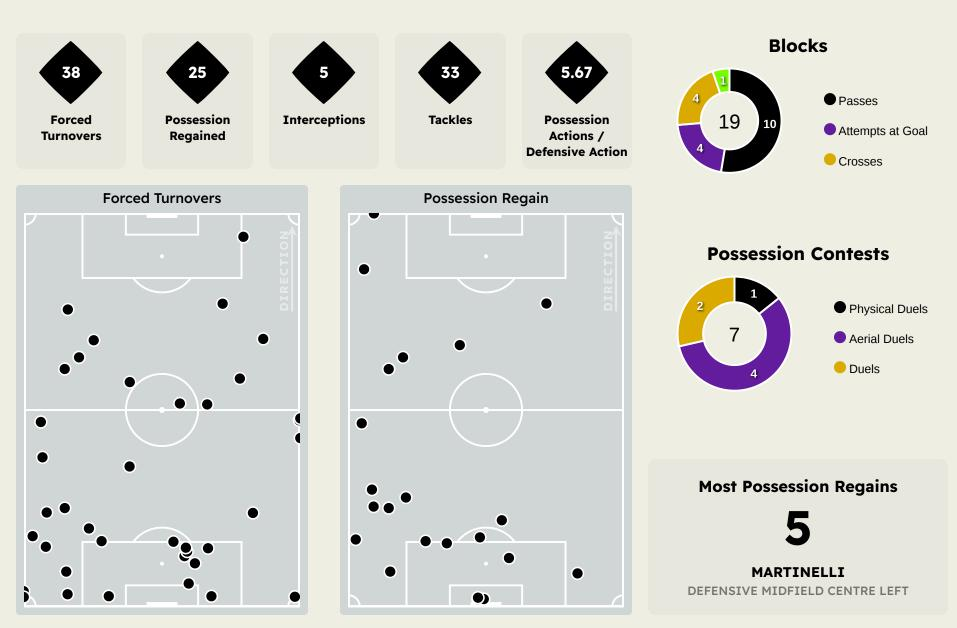
# Manchester City FC v Fluminense FC

#### **Defensive Actions**





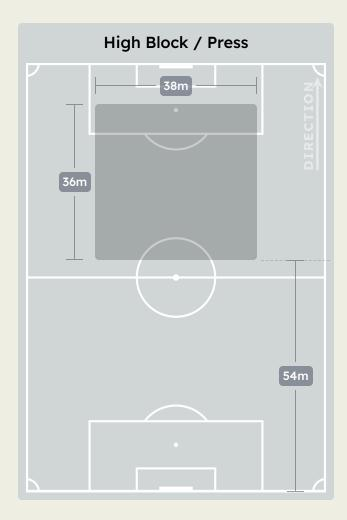
#### **Defensive Actions**

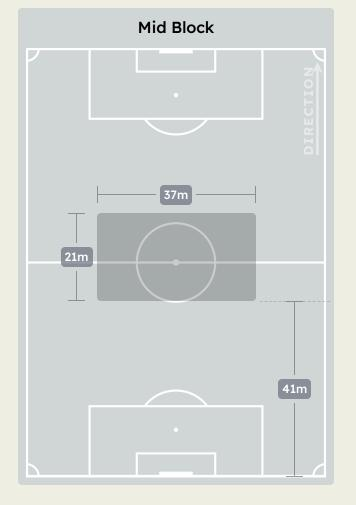


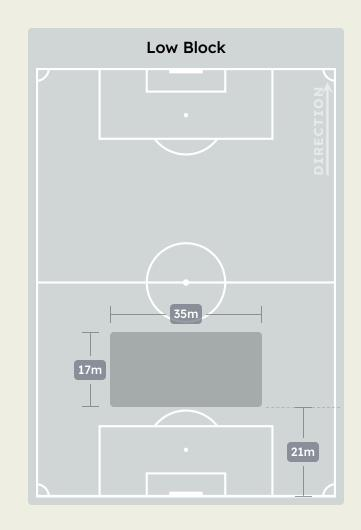
# Fluminense FC

#	Player	Total Possession Regains
1	FABIO	3
2	SAMUEL XAVIER	1
7	ANDRE	1
8	MARTINELLI	5
10	GANSO	1
11	KENO	2
12	MARCELO	3
14	CANO German	2
21	ARIAS Jhon	2
30	FELIPE MELO	3
33	NINO	
4	MARLON	
5	ALEXSANDER	1
9	JOHN KENNEDY	1
40	DIOGO BARBOSA	
45	LIMA	

#### **Defensive Line Height & Team Length**

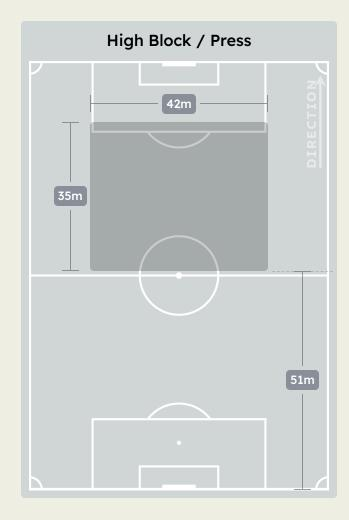


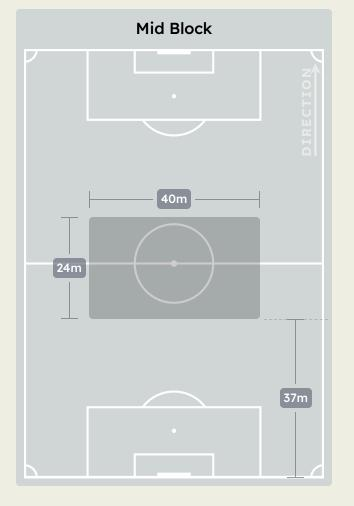


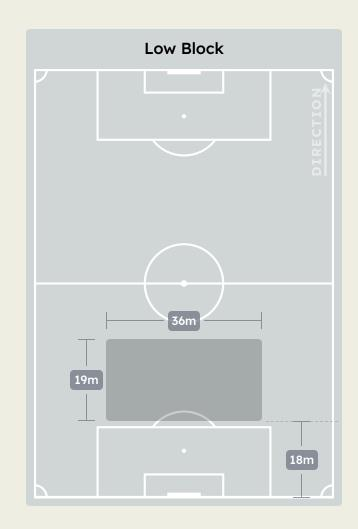


#### **Defensive Line Height & Team Length**



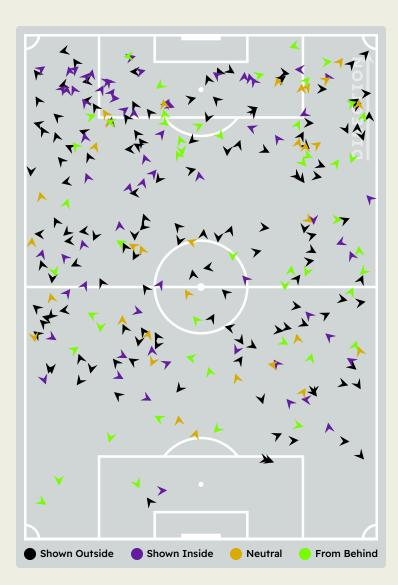






#### **Defensive Pressure**

# ) Manchester City FC





**Most Direct Pressures** 

BERNARDO SILVA ATTACKING MIDFIELD RIGHT

#### Most Direct Pressures

ARIAS Jhon ATTACKING MIDFIELD RIGHT







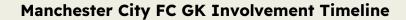


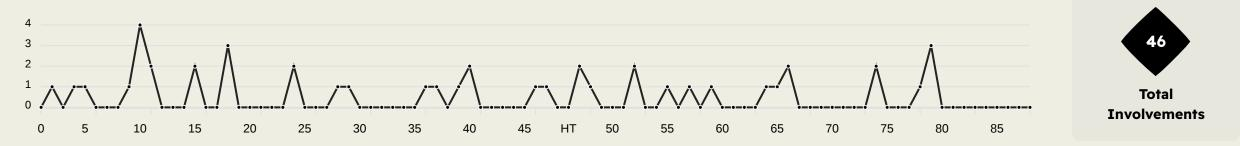


# GOALKEEPING

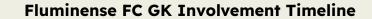
# Manchester City FC v Fluminense FC

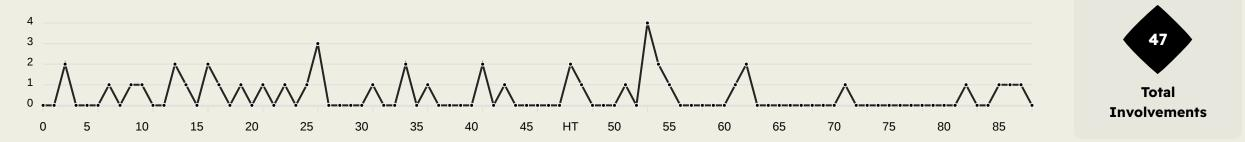
#### **Goalkeeping Involvement**



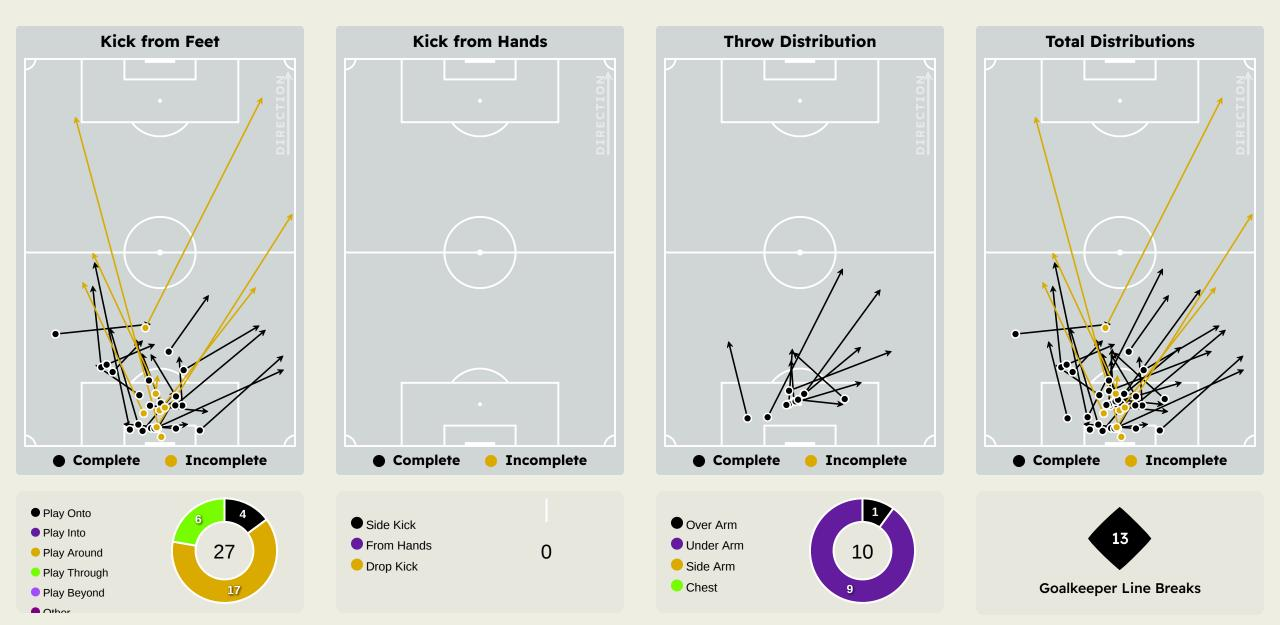








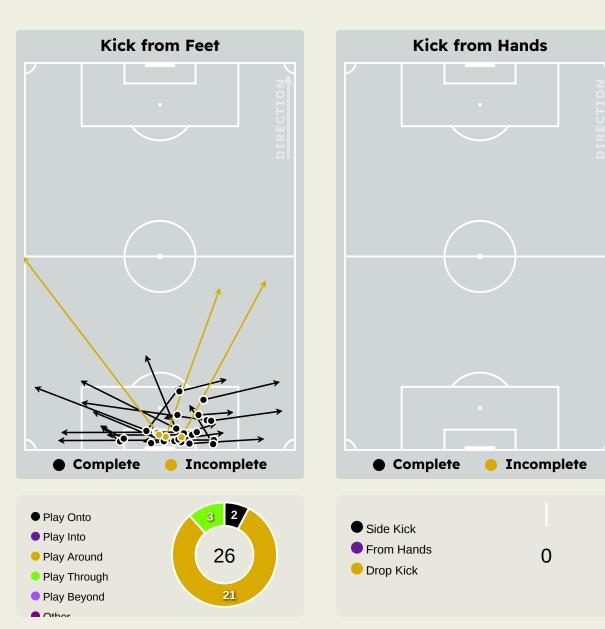
#### **Goalkeeping Distribution**

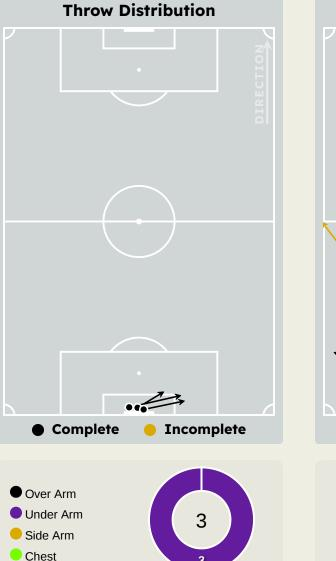


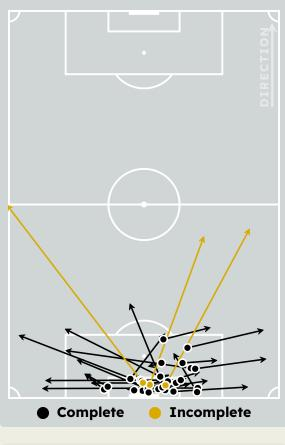
#### **Goalkeeping Distribution**

Fluminense FC

**Total Distributions** 

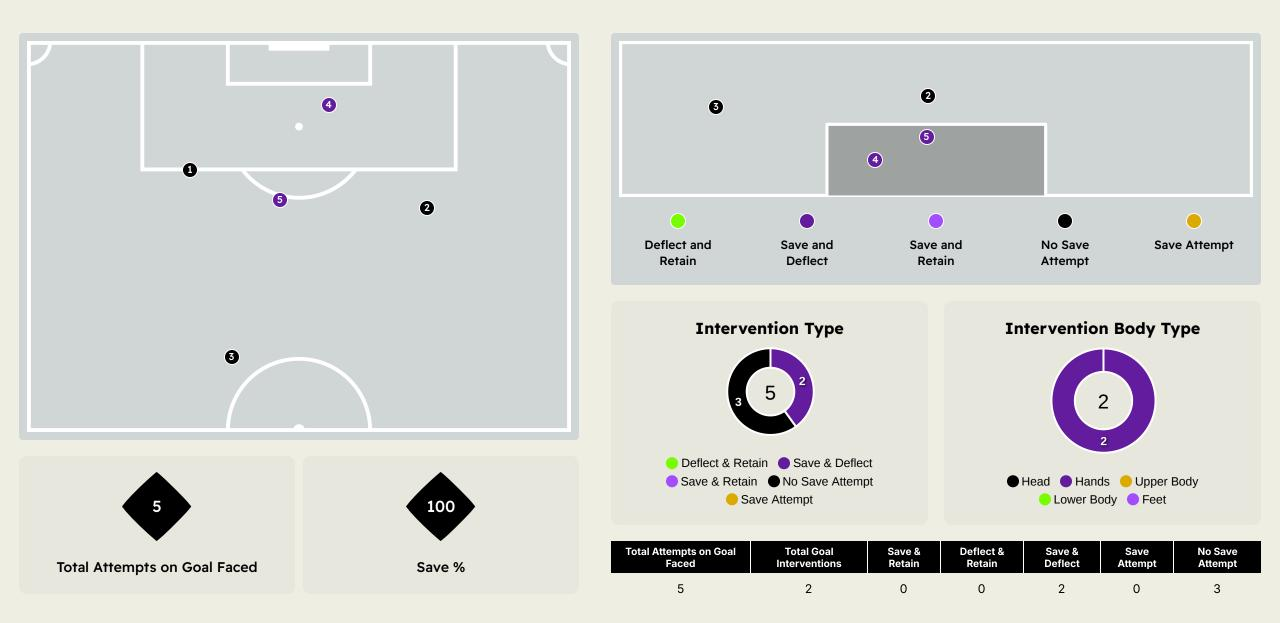






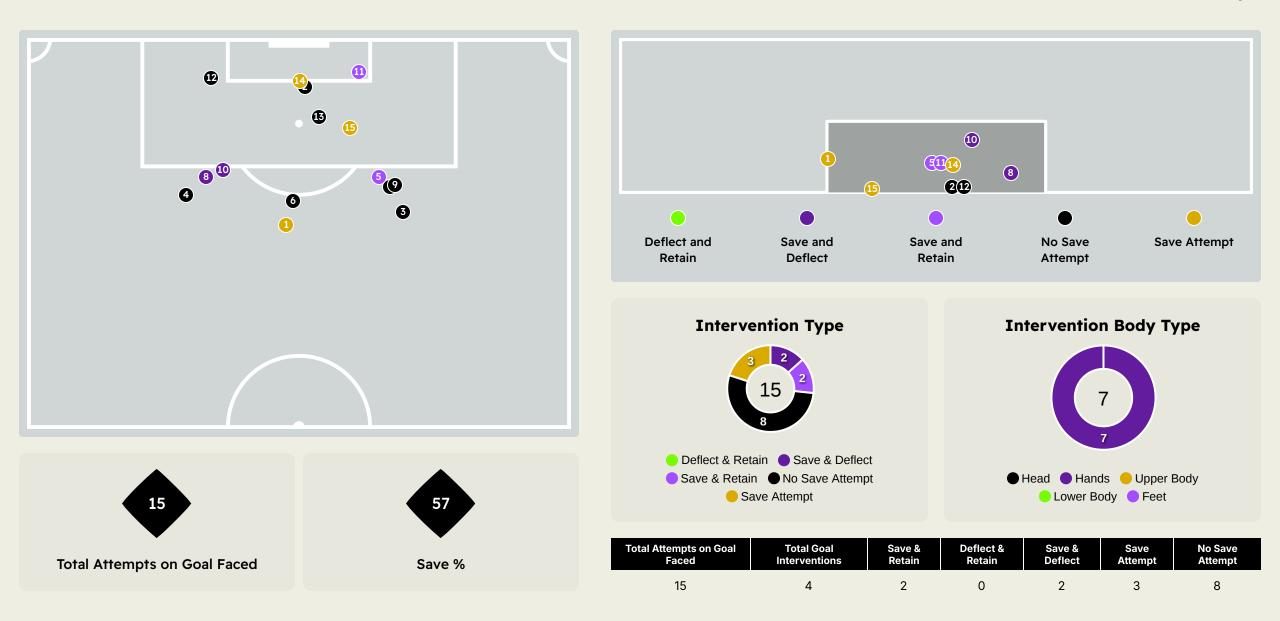


#### **Goal Prevention**



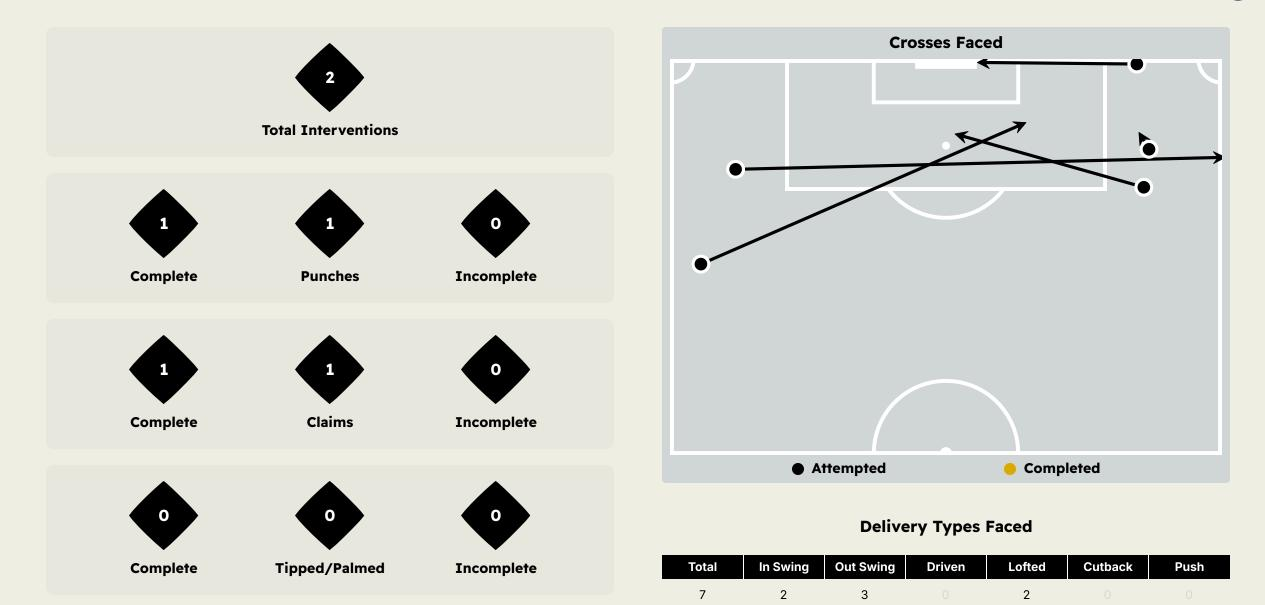
#### **Goal Prevention**





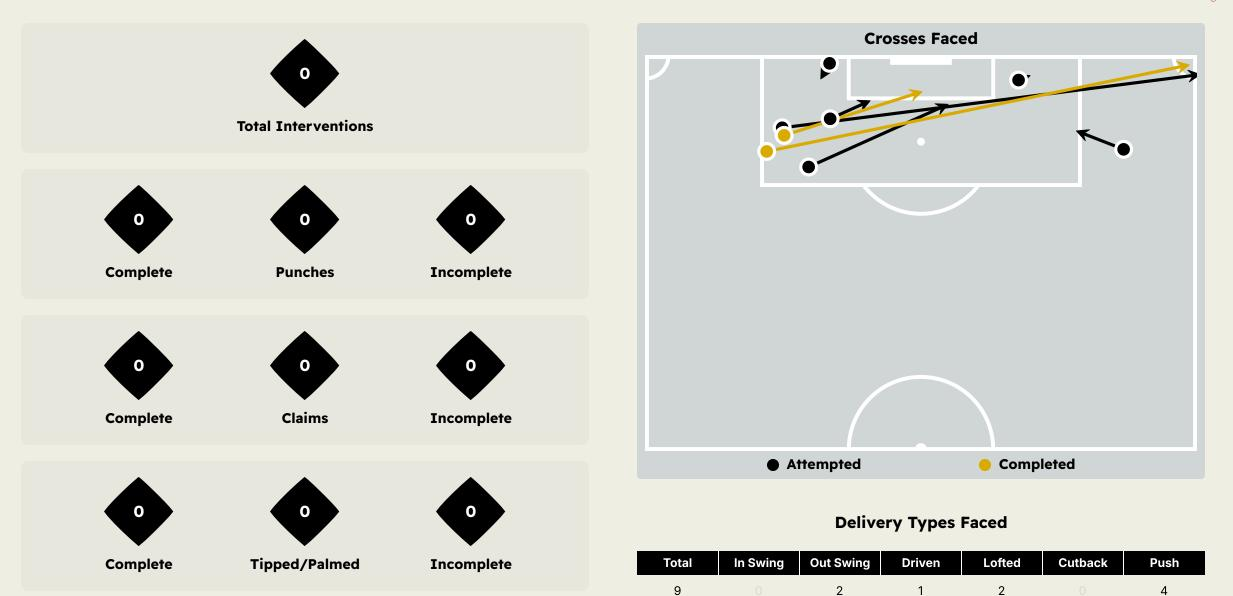
#### **Aerial Control**





#### **Aerial Control**











## **SET PLAYS**

#### **Set Plays - Corners**

Direct (on target)

Direct (off target)

Indirect

### Manchester City FC

Manchester City FC

Manchester City FC

Manchester City FC

2

1

1

ALVAREZ Julian

STONES John

FODEN Phil



		Corners - First Contact	Delivery Type	From Left Side	From Right Side	Total
30			Direct to Area	0	1	1
Total Se	t Plays	.8	Short		2	2
16	•		Edge of Penalty Area	1		1
Total Free Kicks	Total Penalties		Delivery Style			Total
			Inswing			0
			Outswing			1
4	10	Manchester City FC Fluminense FC	Driven			
Total Corners	Total Throw Ins					
Free K	licks					
Туре	Total	First Contacts on Manchester City FC Crosses	То	p 5 Player First	Contacts	
Direct	13		Player	Team		Total

4

By Manchester City FC

3

0

By Fluminense FC

#### **Set Plays - Corners**


Direct

Indirect

Direct (on target)

Direct (off target)



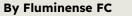


#### **First Contacts on Fluminense FC Crosses**



12

3



**By Manchester City FC** 

1

Top 5 Player First Contacts										
Player	Team	Total								
ARIAS Jhon	Fluminense FC	1								
EDERSON	Manchester City FC	1								







## INDIVIDUAL DATA IN POSSESSION

#### **In Possession - Distributions**

### Manchester City FC



# Player	Passes Attempted	Passes Completed	Pass Completion %	Switches of Play	Crosses Attempted	Crosses Completed	Line Breaks Attempted	Line Breaks Completed	Line Break Completion %	Ball Progressions	Take Ons	Step Ins	Attempts at Goal	Goals
31 EDERSON	38	31	82%	0	0	0	13	8	61%	0	0	0	0	0
2 WALKER Kyle	65	65	100%	1			22	22	100%	3	1	2	1	
3 RUBEN DIAS	59	54	92%				10	7	70%	3		3		
5 STONES John	37	36	97%				2	2	100%	1		1	1	
6 AKE Nathan	48	43	90%		1		17	16	94%				1	
10 GREALISH Jack	31	29	94%		1		4	3	75%	1		1	1	
16 RODRI	85	84	99%	1			24	23	95%	1		1		
19 ALVAREZ Julian	21	17	81%		3	2	2	1	50%				4	2
20 BERNARDO SILVA	53	46	87%				2	2	100%				1	
47 FODEN Phil	44	39	89%	1	2	1	8	5	62%	1	1		6	1
82 LEWIS Rico	20	16	80%		1		2	2	100%					
8 KOVACIC Mateo	19	17	89%		1		1	1	100%	2		2		
24 GVARDIOL Josko	8	8	100%				1	1	100%	1		1		
25 AKANJI Manuel	9	8	89%				1	1	100%					
27 MATHEUS NUNES	6	6	100%											
52 BOBB Oscar	2	1	50%				1	1	100%					

#### In Possession - Offers & Receptions



			Offer movement types									
# Player	Total Offers	In Front	In Between	Out to In	In to Out	In Behind	No Movement	Offers Received				
31 EDERSON	2	0	0	0	0	0	2	0				
2 WALKER Kyle	25	7	1			1	16	17				
3 RUBEN DIAS	20	2					18	6				
5 STONES John	40	15	8	2	1	8	6	13				
6 AKE Nathan	5	3					2	1				
10 GREALISH Jack	29	6	6			9	8	10				
16 RODRI	80	38	18	2	4		18	40				
19 ALVAREZ Julian	18		2		2	14		3				
20 BERNARDO SILVA	43	8	1	1	1	14	18	15				
47 FODEN Phil	49	8	21	1	3	13	3	13				
82 LEWIS Rico	50	15	19		5	11		15				
8 KOVACIC Mateo	12	7	4				1	8				
24 GVARDIOL Josko	2			1			1					
25 AKANJI Manuel	6	3	3					2				
27 MATHEUS NUNES	4	2				2		1				
52 BOBB Oscar	1					1						

#### **In Possession - Distributions**



#	Player	Passes Attempted	Passes Completed	Pass Completion %	Switches of Play	Crosses Attempted	Crosses Completed	Line Breaks Attempted	Line Breaks Completed	Line Break Completion %	Ball Progressions	Take Ons	Step Ins	Attempts at Goal	Goals
1	FABIO	29	26	90%	2	0	0	4	2	50%	0	0	0	0	0
2	SAMUEL XAVIER	45	39	87%	1	1		6	4	66%	1		1		
7	ANDRE	70	69	99%				10	9	90%					
8	MARTINELLI	50	48	96%	1			8	6	75%	4	1	3		
10	GANSO	38	33	87%				9	6	66%					
11	KENO	9	8	89%				2	2	100%	1	1		1	
12	MARCELO	26	18	69%	2	1	1	12	6	50%	4	4			
14	CANO German	15	13	87%	1			1						2	
21	ARIAS Jhon	34	31	91%		2		3	1	33%	6	3	3	1	
30	FELIPE MELO	40	33	82%	2			13	9	69%					
33	NINO	53	49	92%				7	4	57%	1		1		
4	MARLON	15	14	93%				3	2	66%					
5	ALEXSANDER	10	9	90%				2	1	50%					
9	JOHN KENNEDY	6	6	100%				2	2	100%	4	4		1	
40	DIOGO BARBOSA	12	9	75%		1		3	2	66%	1		1		
45	LIMA	11	10	91%		2		2	1	50%	2	2			

#### In Possession - Offers & Receptions



			Offer movement types										
# Player	Total Offers	In Front	In Between	Out to In	In to Out	In Behind	No Movement	Offers Received					
1 FABIO	9						9	6					
2 SAMUEL XAVIER	49	21	4	1	4	7	12	17					
7 ANDRE	36	17					19	24					
8 MARTINELLI	72	44	9				19	23					
10 GANSO	18	9	4				5	11					
11 KENO	23		7	2		10	4	6					
12 MARCELO	12	2	1	3		3	3	3					
14 CANO German	18			2	1	12	3	3					
21 ARIAS Jhon	26	6	3	1	1	11	4	8					
30 FELIPE MELO	7	4	1				2	4					
33 NINO	15	1					14	13					
4 MARLON	6	2					4	3					
5 ALEXSANDER	9	4	4				1	3					
9 JOHN KENNEDY	28	5	9	3		8	3	8					
40 DIOGO BARBOSA	16	6	1			3	6	5					
45 LIMA	8	4		1	1		2	3					



FIFA CLUB WORLD CUP Saudi Arabia 2023



## INDIVIDUAL DATA OUT OF POSSESSION

#### **Out of Possession**

### Manchester City FC



#	Player	Tackles Made / Won	Blocks	Interceptions	Pressing Direct	Pressing Indirect	Duels Won - Aerial	Duels Won - Physical	Possession Contests won	Clearances	Loose Ball Receptions	Pushing On	Pushing On into Pressing	Possession Regains	Possession Interrupted
31	EDERSON	0 / 0	0	0	0	0	0	0	0	1	7	0	0	11	0
2	WALKER Kyle	4 / 0			8	7					5	27	9		2
3	RUBEN DIAS					5	1		1		3	19	2	1	
5	STONES John	1/0		1	2	3				2	2	8		2	
6	AKE Nathan	3/0	2	1	2	5	1		1	1	2	17	5	2	3
10	GREALISH Jack	4 / 0	3		8	36					2	23	15	4	2
16	RODRI	4 / 0	4		6	10				1	8	25	3	5	3
19	ALVAREZ Julian	3 / 1	1		8	35			1		4	38	29	2	1
20	BERNARDO SILVA	8 / 1	2	1	17	50				1	4	37	22	4	1
47	FODEN Phil	3 / 0			6	43					4	35	23	1	1
82	LEWIS Rico	3 / 0			3	10					2	21	6	1	
8	KOVACIC Mateo	1/0			1	9					4	9	3		
24	GVARDIOL Josko			2	2	1						7	2	2	
25	AKANJI Manuel	2 / 0			2	2					1	8	1		1
27	MATHEUS NUNES				2	3					1	2			
52	BOBB Oscar	1/0	2	1		1						5	1	1	2

#### **Out of Possession**



#	Player	Tackles Made / Won	Blocks	Interceptions	Pressing Direct	Pressing Indirect	Duels Won - Aerial	Duels Won - Physical	Possession Contests won	Clearances	Loose Ball Receptions	Pushing On	Pushing On into Pressing	Possession Regains	Possession Interrupted
1	FABIO	0 / 0	0	0	0	0	0	0	0	0	0	0	0	3	0
2	SAMUEL XAVIER	3/0	1		8	15	1		1	2	7	25	17	1	2
7	ANDRE	3 / 0			6	11					4	20	7	1	
8	MARTINELLI	6 / 0	5		8	15				1	6	37	6	5	1
10	GANSO	1/0		1	1	37					4	24	13	1	
11	KENO	1/1	1		1	20						15	10	2	
12	MARCELO		3	2	1	14				1	3	17	7	3	2
14	CANO German		4		1	30					3	12	7	2	1
21	ARIAS Jhon	10 / 1		1	10	45		1	1	2	4	39	29	2	4
30	FELIPE MELO	3 / 2	1		2	1				2		19		3	
33	NINO		2			4				1	3	6			2
4	MARLON	1/0			1	1	1		1		2				
5	ALEXSANDER	2 / 0	1		5	7					3	12	4	1	
9	JOHN KENNEDY	2 / 0	2	1	3	19					3	16	9	1	2
40	DIOGO BARBOSA	1/0			1	4					2	9	4		
45	LIMA				1	5			1		2	5	2		







## INDIVIDUAL DATA PHYSICAL

#### **Physical Data**

### Manchester City FC



#	Player	Total Distance (m)	Zone 1: 0-7 km/h (m)	Zone 2: 7-15 km/h (m)	Zone 3: 15-20 km/h (m)	Zone 4: 20-25 km/h (m)	Zone 5: 25+ km/h (m)	High Speed Runs (Zone 4)	Sprints (Zone 5)	Top Speed (km/h)
31	EDERSON	3549.6	2831.8	570.4	99.0	36.9	11.4	9.0	5.0	26.6
2	WALKER Kyle	9111.2	4183.0	3104.2	1014.1	600.4	209.6	99.0	41.0	34.2
3	RUBEN DIAS	9948.8	3455.2	4634.2	1340.1	359.2	159.2	101.0	27.0	31.0
5	STONES John	7916.0	2964.5	3162.4	1091.6	521.7	175.7	95.0	37.0	28.2
6	AKE Nathan	8585.5	2866.7	4181.2	810.5	568.4	159.7	79.0	35.0	30.9
10	GREALISH Jack	9169.9	3668.0	3532.2	1487.4	409.9	72.4	113.0	38.0	28.3
16	RODRI	8926.0	2803.6	4272.9	1441.5	326.7	81.2	105.0	22.0	29.0
19	ALVAREZ Julian	10106.1	3609.9	4327.4	1382.5	541.7	244.6	122.0	42.0	32.9
20	BERNARDO SILVA	10138.5	3388.3	4232.8	1732.7	640.8	143.0	144.0	50.0	29.6
47	FODEN Phil	10723.3	3271.7	4739.7	1853.0	715.2	143.7	152.0	51.0	30.6
82	LEWIS Rico	7568.9	2196.5	3615.6	1301.1	367.1	88.6	104.0	26.0	29.3
8	KOVACIC Mateo	3342.0	969.5	1412.3	573.2	274.0	112.6	42.0	22.0	31.0
24	GVARDIOL Josko	1714.5	618.3	700.9	228.4	103.9	62.9	21.0	8.0	32.3
25	AKANJI Manuel	1748.3	600.7	722.9	301.6	109.3	13.8	28.0	9.0	27.5
27	MATHEUS NUNES	1265.5	268.2	549.0	289.8	117.3	41.3	15.0	7.0	29.5
52	BOBB Oscar	1145.9	302.9	469.3	184.5	95.7	93.4	17.0	9.0	32.3

#### **Physical Data**



#	Player	Total Distance (m)	Zone 1: 0-7 km/h (m)	Zone 2: 7-15 km/h (m)	Zone 3: 15-20 km/h (m)	Zone 4: 20-25 km/h (m)	Zone 5: 25+ km/h (m)	High Speed Runs (Zone 4)	Sprints (Zone 5)	Top Speed (km/h)
1	FABIO	3061.7	2561.1	477.3	16.5	6.7		3.0	1.0	20.4
2	SAMUEL XAVIER	9470.5	3160.3	4376.3	1276.6	550.2	107.0	105.0	37.0	29.5
7	ANDRE	9722.0	3247.1	4606.3	1283.3	516.2	68.1	109.0	44.0	30.5
8	MARTINELLI	10721.6	2982.7	5210.7	1807.7	649.7	70.8	151.0	43.0	28.4
10	GANSO	6992.1	2555.6	2582.9	1447.4	382.5	23.8	113.0	29.0	28.3
11	KENO	4828.4	1752.2	2129.3	657.1	240.9	48.3	52.0	18.0	30.0
12	MARCELO	5876.5	2253.1	2578.6	754.0	259.2	31.7	61.0	23.0	28.0
14	CANO German	9596.0	3822.1	3758.7	1506.6	427.0	81.6	117.0	29.0	30.2
21	ARIAS Jhon	9337.0	3845.9	3138.2	1278.2	620.9	453.8	127.0	61.0	34.0
30	FELIPE MELO	5852.7	2544.7	2444.1	656.7	184.9	22.2	59.0	17.0	26.4
33	NINO	6665.7	3158.9	2608.3	575.3	286.0	38.0	56.0	19.0	29.9
4	MARLON	1709.4	515.0	747.2	321.4	107.9	17.9	27.0	7.0	26.2
5	ALEXSANDER	3267.3	772.7	1401.3	755.1	241.8	96.4	54.0	20.0	31.9
9	JOHN KENNEDY	3913.1	1474.5	1514.4	540.8	286.8	96.7	42.0	21.0	32.8
40	DIOGO BARBOSA	2852.1	1135.7	1053.0	327.1	175.7	160.6	30.0	13.0	32.5
45	LIMA	3230.0	877.6	1369.5	744.8	204.8	33.6	49.0	13.0	31.2



FIFA CLUB WORLD CUP Saudi Arabia 2023

