

QAT

Botafogo 0 - 3 CF Pachuca

FIFA Derby of the Americas Qatar 2024 - Match 3 11 December 2024 20:00 Kick Off Stadium 974



Match Summary - Teams

Botafogo

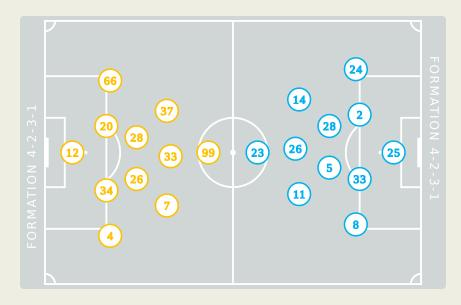
STARTING

- (A) 12 GK JOHN
- 4 DF PONTE Mateo 468'
- 7 FW LUIZ HENRIQUE
- 20 DF BARBOZA Alexander
- 26 MF GREGORE
- ② 28 MF ALLAN → 56¹
- 33 MF CARLOS EDUARDO + 56'
- 34 DF ADRYELSON
- 37 FW MATHEUS MARTINS 4 65'
- 66 DF CUIABANO 62'
- 99 FW IGOR JESUS 4 55'

SUBSTITUTES

- 2 1 GK FERNANDEZ Gatito
- 97 GK RAUL
- 3 DF LUCAS HALTER
- 5 MF DANILO BARBOSA
- 6 MF TCHE TCHE
- 9 FW SOARES 68'
- 2 10 MF SAVARINO Jefferson 🛧 65'
- 2 11 FW JUNIOR SANTOS 1 55'
- 13 DF ALEX TELLES
- 15 DF BASTOS
- 17 MF MARLON FREITAS 56'
- 21 DF MARCAL
- 23 MF ALMADA Thiago 👚 56'
- 47 FW JEFFINHO
- 70 MF ROMERO Oscar





Distribution in the Final Third



CF Pachuca

STARTING

- MORENO Carlos GK 25
- ♣ 45+4' BARRETO Sergio DF 2
- **↓ 90+1'** PEDRAZA Pedro MF 5 **② 28'** GONZALEZ Bryan DF 8 **③**
- **↓ 90+1' 90' ⊕ 50'** IDRISSI Oussama FW 11 (
 - **↓ 57' ☐ 47'** GONZALEZ Alfonso MF 14
 - - RODRIGUEZ Luis DF 24 (
 - **₹ 57'** BAUTISTA Alan MF 26
 - MONTIEL Elias MF 28 (
 - MICOLTA Andres DF 33

SUBSTITUTES

- SHREM David GK 12 🙁
- EULOGIO Jose GK 31
- ACEVES Alonso DF 3
- **⊙ 66'** ↑ **57'** DEOSSA Nelson MF 6
 - GIL Faber FW 7
 - BORJA BASTON FW 9
 - ↑ 57' MENA Angel MF 10
 - DOMINGUEZ Alexai FW 10
 - DOMINGUEZ Alexei FW 18
 - ↑ 45+4' CABRAL Gustavo DF 22
 - GONZALEZ Owen FW 27
 - AGUAYO Sergio FW 29
- ↑ 90+1' HERNANDEZ Sergio MF 30
 - SANCHEZ Carlos DF 32
 - BERLANGA Jorge DF 35 🙁
- ↑ 90+1' SALDIVAR Jose Pablo MF 40

Match Summary - Key Statistics

Botafogo



CF Pachuca

Possession

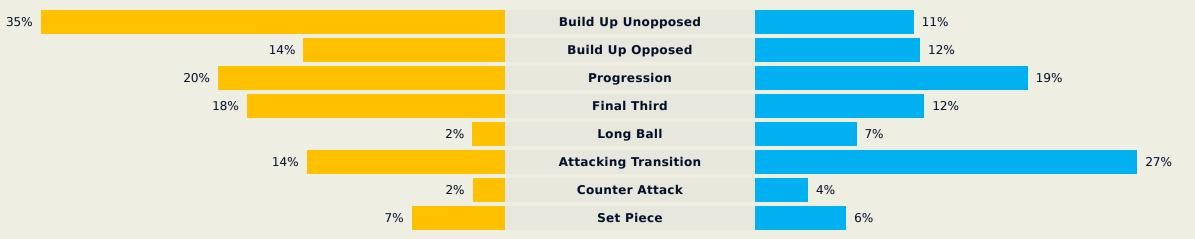


Botafogo

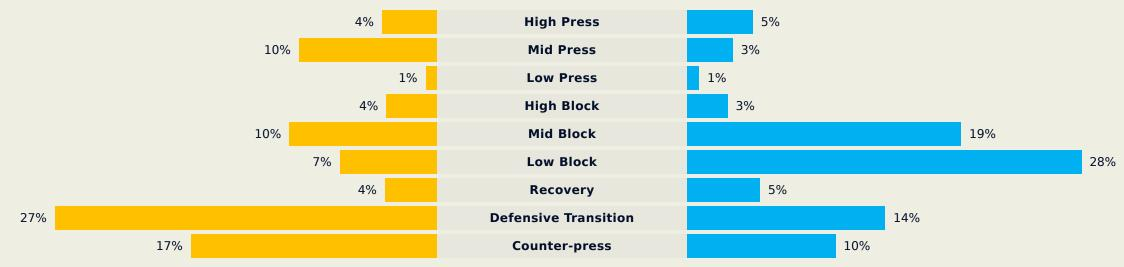
Phases of Play

CF Pachuca





OUT OF POSSESSION

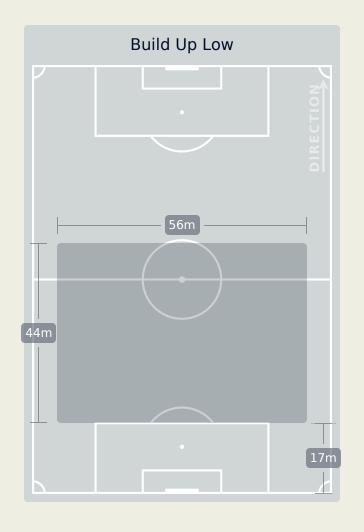


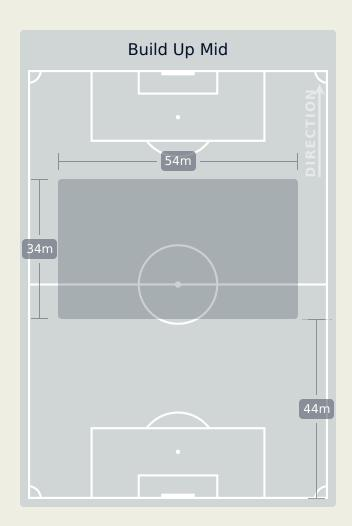


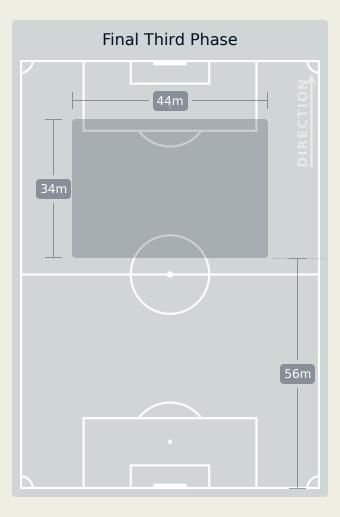
IN POSSESSION

Botafogo 0 - 3 CF Pachuca

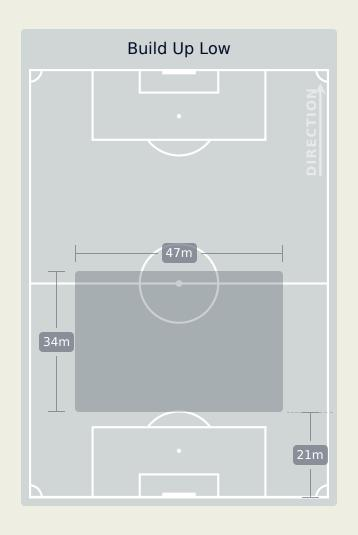
In Possession Line Height & Team Length

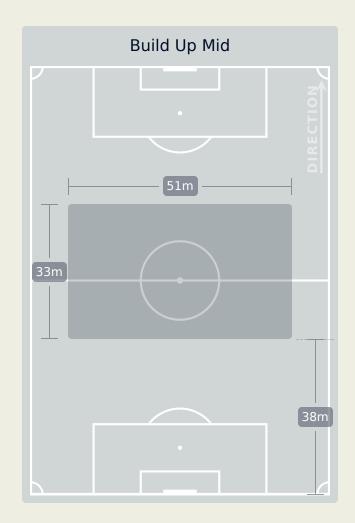


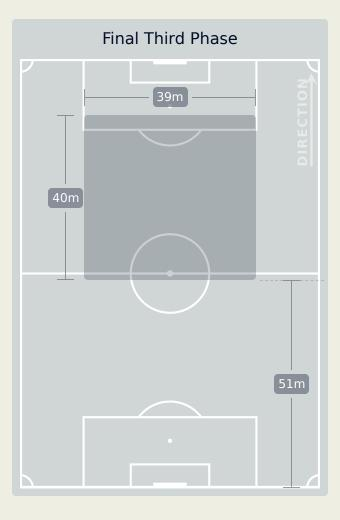




In Possession Line Height & Team Length





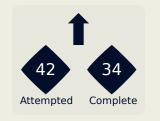


Botafogo

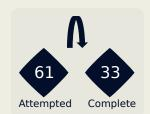
4 Units Complete Attempted DEFENSIVE MIDFIELD

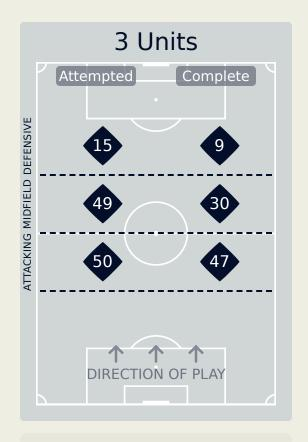
Attempted Line Breaks 11
Inside Shape 6
Outside Shape 5

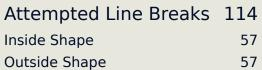
Attempted Line Breaks 167

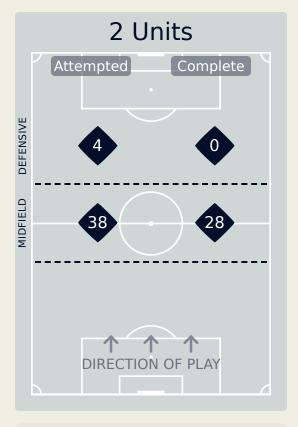












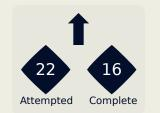
Attempted Line Breaks	42
Inside Shape	28
Outside Shape	14

CF Pachuca

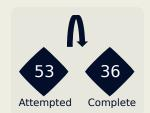
4 Units Complete Attempted DEFENSIVE

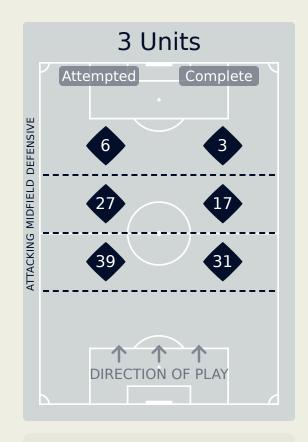
Attempted Line Breaks 7
Inside Shape 5
Outside Shape 2

Attempted Line Breaks 107

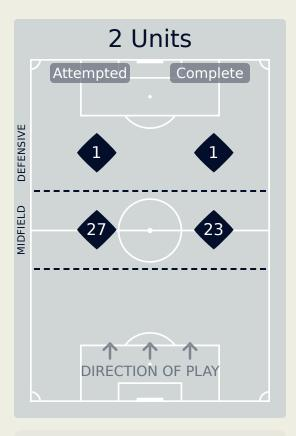








Attempted Line Breaks	72
Inside Shape	47
Outside Shape	25



Attempted Line Breaks	28
Inside Shape	14
Outside Shape	14

						4 U	nits			3 Units		2 U	nits		Direction		Di	stribution 1	уре
#	Player	Line Breaks Attempted	Line Breaks Completed	Line Break Completion %	Attacking Line	Attacking Midfield Line	Midfield Line	Defensive Line	Attacking Line	Midfield Line	Defensive Line	Midfield Line	Defensive Line	Through	Around	Over	Pass	Cross	Ball Progression
12	JOHN	3	3	100%	1				1	1				2		1	3		
4	PONTE Mateo	11	5	45%						7		4			3	8	10		1
7	LUIZ HENRIQUE	9	7	78%					1	5	2	1		1	7	1	8		1
20	BARBOZA Alexander	30	24	80%	1				15	7	2	5		6	16	8	30		
26	GREGORE	31	27	87%	1		1		11	10	1	7		14	11	6	30		1
28	ALLAN	10	7	70%			1		6	1		2		2	4	4	10		
33	CARLOS EDUARDO	7	3	43%						3	1	1	2	1	1	5	5	2	
34	ADRYELSON	14	12	86%	2	1			7	2		2		2	7	5	14		
37	MATHEUS MARTINS	7	4	57%			1	1	1	2	2			2	3	2	6		1
66	CUIABANO	13	8	62%		1			2	5	1	4		2	5	6	12	1	
99	IGOR JESUS	2	2	100%							1	1			1	1	1		1
9	SOARES																		
10	SAVARINO Jefferson	8	7	88%					1	2	3	2		1	1	6	6	2	
11	JUNIOR SANTOS	1									1				1				1
17	MARLON FREITAS	10	8	80%					4	1	1	4		4	3	3	10		
23	ALMADA Thiago	11	6	55%					1	3		5	2	5	1	5	9	2	

						4 U	nits			3 Units		2 U	Inits		Direction		Di	stribution 1	Гуре
#	Player	Line Breaks Attempted	Line Breaks Completed	Line Break Completion %	Attacking Line	Attacking Midfield Line	Midfield Line	Defensive Line	Attacking Line	Midfield Line	Defensive Line	Midfield Line	Defensive Line	Through	Around	Over	Pass	Cross	Ball Progression
25	MORENO Carlos	16	12	75%					6	6		4			1	15	16		
2	BARRETO Sergio	2	2	100%						1		1			1	1	2		
5	PEDRAZA Pedro	11	10	91%		1		1	5	1		3		4	5	2	11		
8	GONZALEZ Bryan	14	13	93%					9	1		4			8	6	14		
11	IDRISSI Oussama	7	5	71%		1		1		2		2	1	1	4	2	5	1	1
14	GONZALEZ Alfonso																		
23	RONDON Salomon	8	4	50%				1	1	4		2		5	1	2	7		1
24	RODRIGUEZ Luis	20	13	65%			1		9	3	2	5		4	6	10	20		
26	BAUTISTA Alan	3	2	67%						2	1				1	2	3		
28	MONTIEL Elias	14	11	79%					3	4	2	5		4	3	7	14		
33	MICOLTA Andres	6	4	67%		1			3	1	1			2	1	3	5		1
6	DEOSSA Nelson	2	2	100%					1	1				1	1		2		
10	MENA Angel	1	1	100%						1				1			1		
22	CABRAL Gustavo	2							2							2	2		
30	HERNANDEZ Sergio																		
40	SALDIVAR Jose Pablo	1	1	100%								1				1	1		

Passing Networks

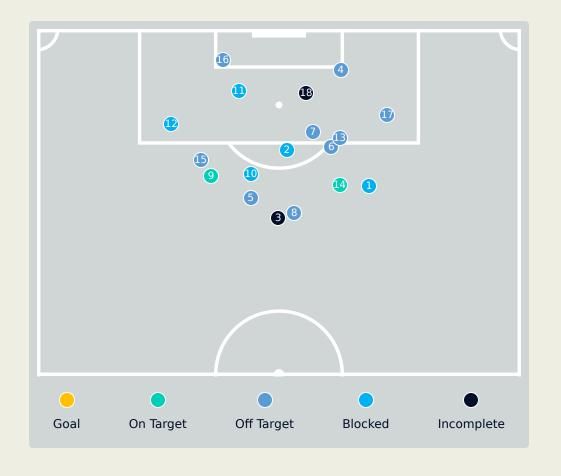
# Passes From \downarrow to \rightarrow	JOHN	PONTE Mateo	LUIZ HENRIQUE	BARBOZA Alexander	GREGORE	ALLAN	CARLOS EDUARDO	ADRYELSON	MATHEUS MARTINS	CUIABANO	IGOR JESUS	SOARES	SAVARINO Jefferson	JUNIOR SANTOS	MARLON FREITAS	ALMADA Thiago
12 JOHN		1	1	6	3			11		1					1	
4 PONTE Mateo			3	0	9	1	1	3		1	1				1	
7 LUIZ HENRIQUE	1	5		1	5		3	3		1			3		1	5
20 BARBOZA Alexander	4		1		2	5	3	17	1	16		2	1	2	4	8
26 GREGORE	3	5	13	7		4	3	13	3	1	2	2	2	1	7	4
28 ALLAN		1	1	2	2		5	5	1	2						
33 CARLOS EDUARDO		2	5	3	5	3		0	2	4						
34 ADRYELSON	5	8	2	18	16	4	3		0	1			3		5	5
37 MATHEUS MARTINS		1	2	3		2		0		2	3					
66 CUIABANO	1	1		10	1	1	2		4		0	2	1		1	3
99 IGOR JESUS		3	2	1	1				1	0		0	0			
9 SOARES			1	1	1					1			2	1	2	2
10 SAVARINO Jefferson			3	1	7			1				2		2	2	2
11 JUNIOR SANTOS					1							2	0		2	1
17 MARLON FREITAS		2	3	7	5			5	1	1			4			9
23 ALMADA Thiago	1		1	3	5			2		2		4	3		9	

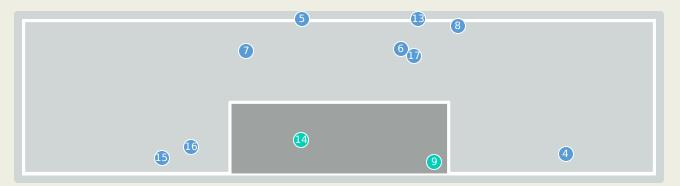
Top 5 Player to Player Passers									
Player	Passed To	% of Total Team Passes							
ADRYELSON	BARBOZA Alexander	3.8%							
BARBOZA Alexander	ADRYELSON	3.6%							
BARBOZA Alexander	CUIABANO	3.4%							
ADRYELSON	GREGORE	3.4%							
GREGORE	LUIZ HENRIQUE	2.7%							

Passing Networks

# Passes From \bigvee to \longrightarrow	MORENO Carlos	BARRETO Sergio	PEDRAZA Pedro	GONZALEZ Bryan	IDRISSI Oussama	GONZALEZ Alfonso	RONDON Salomon	RODRIGUEZ Luis	BAUTISTA Alan	MONTIEL Elias	MICOLTA Andres	DEOSSA Nelson	MENA Angel	CABRAL Gustavo	HERNANDEZ Sergio	SALDIVAR Jose Pablo
25 MORENO Carlos		1	0	2	3		2	3		3	1	1		1		
2 BARRETO Sergio	2		0	0				2		1	1					
5 PEDRAZA Pedro	1			6	3	1	1	3	3	6	2	1				
8 GONZALEZ Bryan	1		3		15	0	2			3						
11 IDRISSI Oussama		1	2	8		2	6	1		9	4	1				
14 GONZALEZ Alfonso				1	1		2	3	1	2						
23 RONDON Salomon			1	2	3	1		0	1	1		1				1
24 RODRIGUEZ Luis	1	2	2			2			4	9	1		1			
26 BAUTISTA Alan			2		1	2	1	1		0	0			1		
28 MONTIEL Elias				7	6	5	1	9	1		1	1	4			
33 MICOLTA Andres				4	1		1	1				0	0	1		
6 DEOSSA Nelson					1								3			
10 MENA Angel							1	3		1	1	3		1	0	
22 CABRAL Gustavo	2		1					2			2		0		0	
30 HERNANDEZ Sergio																0
40 SALDIVAR Jose Pablo															1	

Top 5 Player to Player Passers									
Player	Passed To	% of Total Team Passes							
GONZALEZ Bryan	IDRISSI Oussama	6.7%							
IDRISSI Oussama	MONTIEL Elias	4%							
RODRIGUEZ Luis	MONTIEL Elias	4%							
MONTIEL Elias	RODRIGUEZ Luis	4%							
IDRISSI Oussama	GONZALEZ Bryan	3.6%							

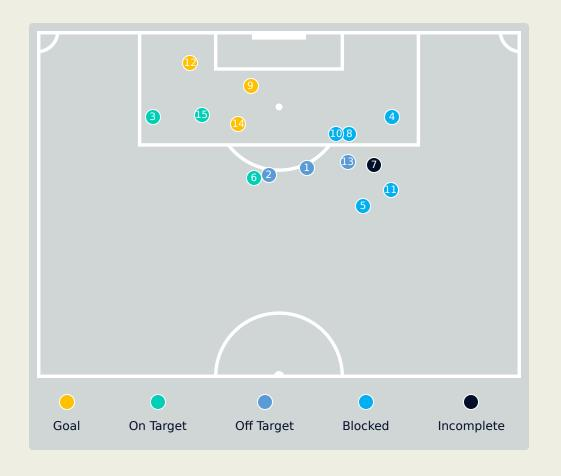


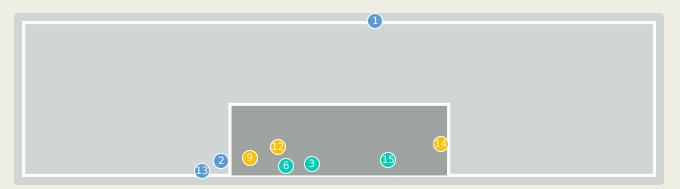


Key	Outcome	Shots
•	Goals	0
•	On Target	2
	Off Target	9
•	Blocked	5
•	Incomplete	2

Time	Player	Outcome	Body Part	Delivery Type
19	28 ALLAN	Incomplete - Blocked	Left Foot	Loose Ball
28	37 MATHEUS MARTINS	Incomplete - Blocked	Right Foot	Loose Ball
31	26 GREGORE	Incomplete - Defensive Event	Right Foot	Loose Ball
36	4 PONTE Mateo	Off Target	Right Foot	Cross
38	66 CUIABANO	Off Target	Left Foot	Loose Ball
45	7 LUIZ HENRIQUE	Off Target	Left Foot	Pass
49	37 MATHEUS MARTINS	Off Target	Right Foot	Loose Ball
47	33 CARLOS EDUARDO	Off Target	Right Foot	Freekick
53	66 CUIABANO	On Target - Saved	Left Foot	Other
61	66 CUIABANO	Incomplete - Blocked	Left Foot	Loose Ball
70	66 CUIABANO	Incomplete - Blocked	Right Foot	Loose Ball
70	7 LUIZ HENRIQUE	Incomplete - Blocked	Left Foot	Loose Ball
74	11 JUNIOR SANTOS	Off Target	Left Foot	Pass
75	10 SAVARINO Jefferson	On Target - Saved	Right Foot	Pass
84	23 ALMADA Thiago	Deflected Off Target - Defensive Event	Right Foot	Pass
84	17 MARLON FREITAS	Deflected Off Target - Defensive Event	Right Foot	Corner
85	10 SAVARINO Jefferson	Off Target	Right Foot	Loose Ball

Time	Player	Outcome	Body Part	Delivery Type
90	20 BARBOZA Alexander	Incomplete	Head	Corner

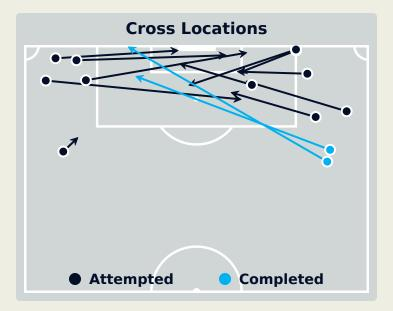


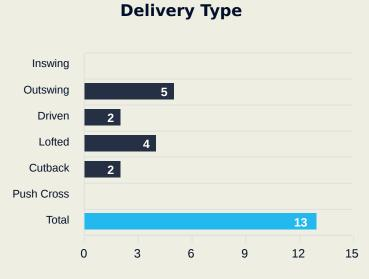


Key	Outcome	Shots
•	Goals	3
•	On Target	3
•	Off Target	3
•	Blocked	5
•	Incomplete	1

Time	Player	Outcome	Body Part	Delivery Type
1	5 PEDRAZA Pedro	Off Target	Right Foot	Pass
6	28 MONTIEL Elias	Off Target	Right Foot	Loose Ball
7	23 RONDON Salomon	On Target - Saved	Right Foot	Loose Ball
13	28 MONTIEL Elias	Incomplete - Blocked	Right Foot	Loose Ball
16	24RODRIGUEZ Luis	Incomplete - Blocked	Right Foot	Pass
20	8 GONZALEZ Bryan	On Target - Saved	Left Foot	Pass
33	14 GONZALEZ Alfonso	Incomplete - Player On Ball Error	Left Foot	Pass
41	14 GONZALEZ Alfonso	Incomplete - Blocked	Left Foot	Pass
49	11 IDRISSI Oussama	On Target - Goal	Right Foot	Pass
52	14 GONZALEZ Alfonso	Incomplete - Blocked	Left Foot	Loose Ball
58	6 DEOSSA Nelson	Incomplete - Blocked	Left Foot	Pass
65	6 DEOSSA Nelson	On Target - Goal	Right Foot	Pass
68	23 RONDON Salomon	Off Target	Right Foot	Other
79	23 RONDON Salomon	On Target - Goal	Left Foot	Pass
86	8 GONZALEZ Bryan	On Target - Saved	Left Foot	Pass

Crosses (Open Play)



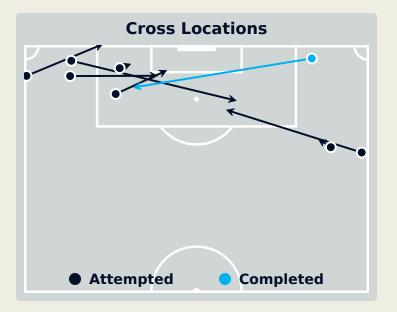


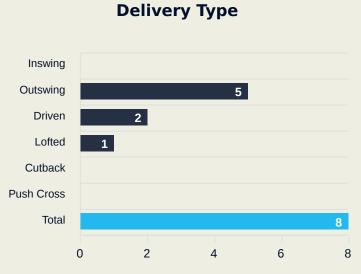




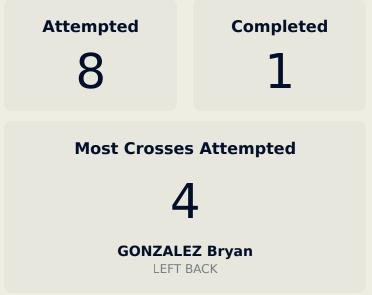
#	Player	Inswing	Outswing	Driven	Lofted	Cutback	Push Cross	Total Attempted
12	JOHN							
4	PONTE Mateo		2					2
7	LUIZ HENRIQUE			1		2		3
20	BARBOZA Alexander							
26	GREGORE							
28	ALLAN							
33	CARLOS EDUARDO			1				1
34	ADRYELSON							
37	MATHEUS MARTINS							
66	CUIABANO		3					3
99	IGOR JESUS							
9	SOARES							
10	SAVARINO Jefferson				2			2
11	JUNIOR SANTOS							
17	MARLON FREITAS							
23	ALMADA Thiago				2			2

Crosses (Open Play)





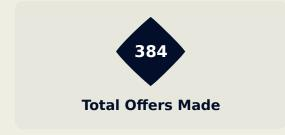




#	Player	Inswing	Outswing	Driven	Lofted	Cutback	Push Cross	Total Attempted
25	MORENO Carlos	0	0	0	0	0	0	0
2	BARRETO Sergio							
5	PEDRAZA Pedro							
8	GONZALEZ Bryan		2	1	1			4
11	IDRISSI Oussama			1				1
14	GONZALEZ Alfonso							
23	RONDON Salomon							
24	RODRIGUEZ Luis		2					2
26	BAUTISTA Alan							
28	MONTIEL Elias		1					1
33	MICOLTA Andres							
6	DEOSSA Nelson							
10	MENA Angel							
22	CABRAL Gustavo							
30	HERNANDEZ Sergio							
40	SALDIVAR Jose Pablo							

Offering to Receive

Botafogo

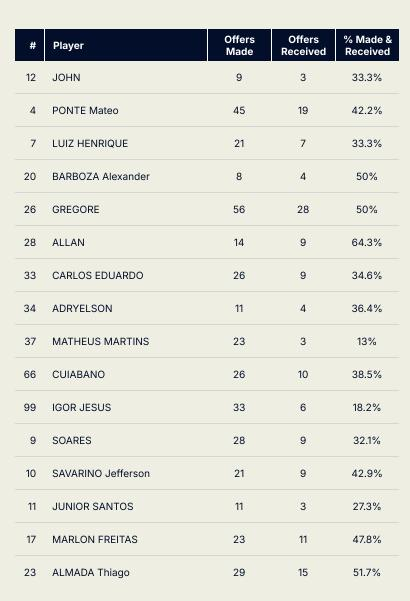




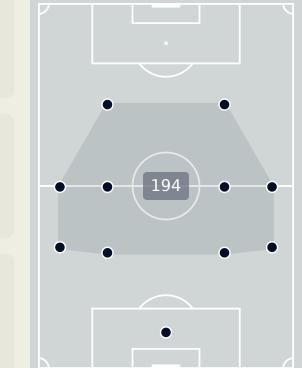


Offers Made Outside Shape

190











170

Offers Made in Middle Third

Offering to Receive







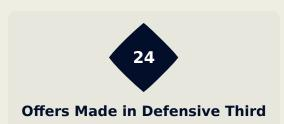








#	Player	Offers Made	Offers Received	% Made & Received
25	MORENO Carlos	6	3	50%
2	BARRETO Sergio	1	0	0%
5	PEDRAZA Pedro	17	6	35.3%
8	GONZALEZ Bryan	25	12	48%
11	IDRISSI Oussama	24	11	45.8%
14	GONZALEZ Alfonso	25	7	28%
23	RONDON Salomon	30	6	20%
24	RODRIGUEZ Luis	9	5	55.6%
26	BAUTISTA Alan	27	6	22.2%
28	MONTIEL Elias	27	9	33.3%
33	MICOLTA Andres	0	0	0%
6	DEOSSA Nelson	9	7	77.8%
10	MENA Angel	10	6	60%
22	CABRAL Gustavo	4	0	0%
30	HERNANDEZ Sergio	2	1	50%
40	SALDIVAR Jose Pablo	0	0	0%



100

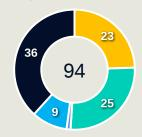
Offers Made in Middle Third

Movement to Receive

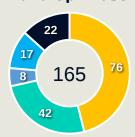
Movement Types by Phase

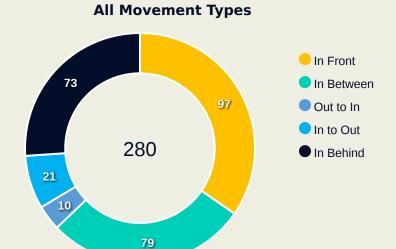


Progression Phase



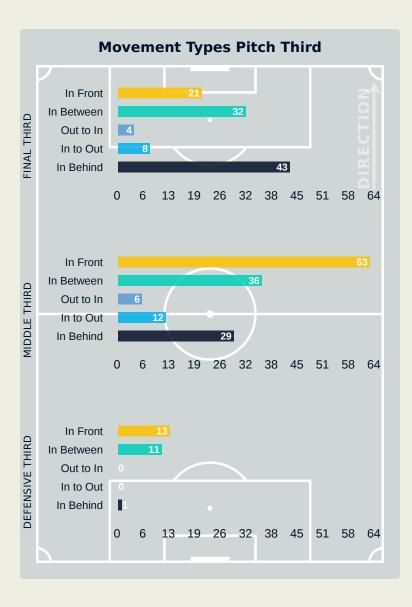
Build Up Phase





Top Ranked Players

Туре	Player	Movements
In Front	26 GREGORE	30
In Between	99IGOR JESUS	14
Out to In	23 ALMADA Thiago	4
In to Out	7 LUIZ HENRIQUE	4
In Behind	99IGOR JESUS	13

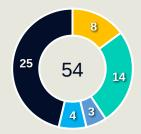


Movement to Receive

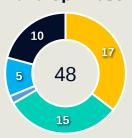
Movement Types by Phase



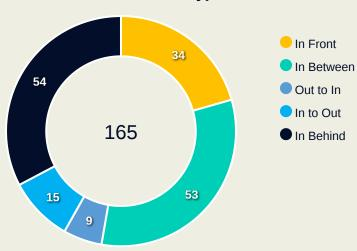
Progression Phase



Build Up Phase

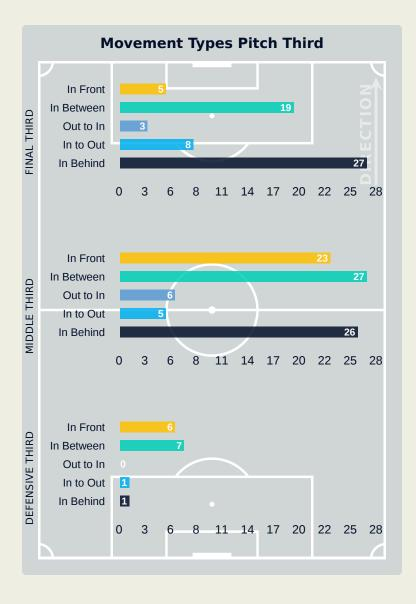


All Movement Types



Top Ranked Players

Туре	Player	Movements
In Front	28 MONTIEL Elias	12
In Between	26 BAUTISTA Alan	16
Out to In	14 GONZALEZ Alfonso	3
In to Out	23 RONDON Salomon	4
In Behind	23 RONDON Salomon	14





OUT OF POSSESSION

Botafogo 0 - 3 CF Pachuca

Defensive Actions

Forced Turnovers



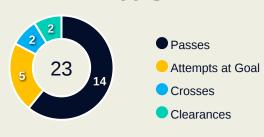
Possession Regained



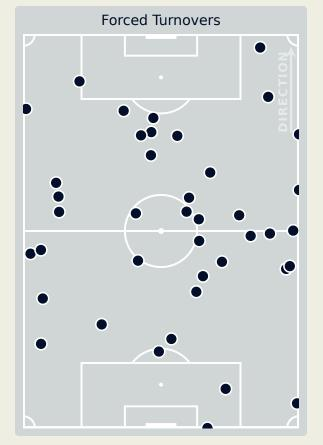


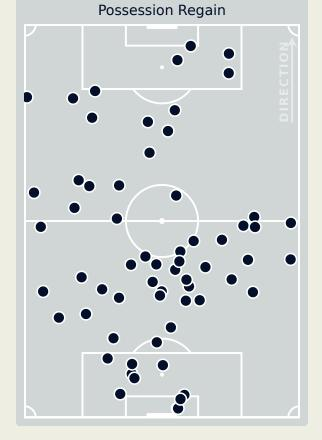


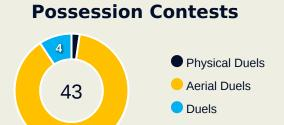




Blocks				
14	PassesAttempts at GoalCrossesClearances			







Most Possession Regains
9
BARBOZA Alexander LEFT CENTRE BACK

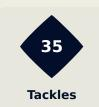
#	Player	Total Possession Regains
12	JOHN	4
4	PONTE Mateo	6
7	LUIZ HENRIQUE	3
20	BARBOZA Alexander	9
26	GREGORE	7
28	ALLAN	3
33	CARLOS EDUARDO	4
34	ADRYELSON	6
37	MATHEUS MARTINS	
66	CUIABANO	7
99	IGOR JESUS	1
9	SOARES	
10	SAVARINO Jefferson	1
11	JUNIOR SANTOS	1
17	MARLON FREITAS	
23	ALMADA Thiago	

Defensive Actions

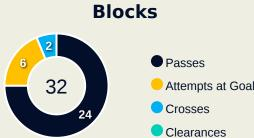


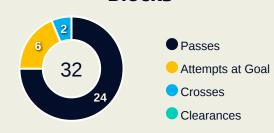


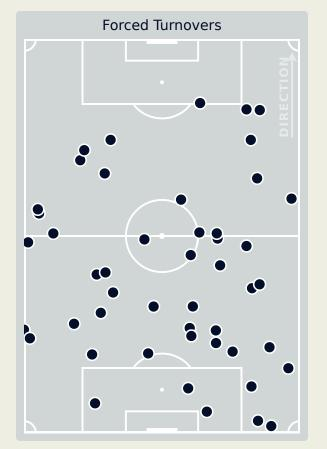


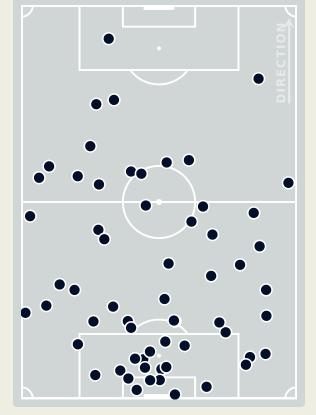






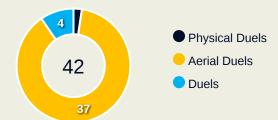






Possession Regain



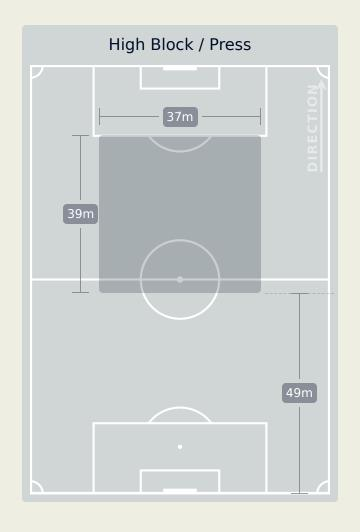


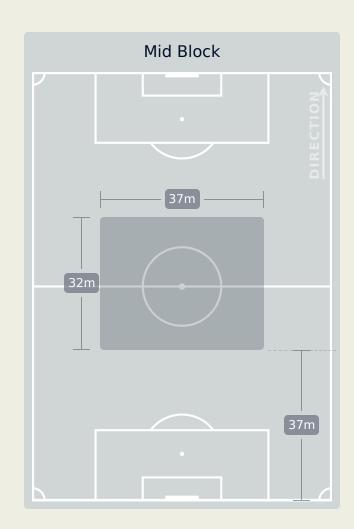
Most Possession Regains

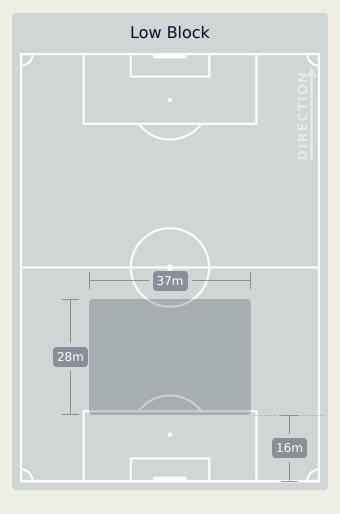
MICOLTA Andres LEFT CENTRE BACK

#	Player	Total Possession Regains
25	MORENO Carlos	8
2	BARRETO Sergio	7
5	PEDRAZA Pedro	7
8	GONZALEZ Bryan	3
11	IDRISSI Oussama	2
14	GONZALEZ Alfonso	2
23	RONDON Salomon	2
24	RODRIGUEZ Luis	2
26	BAUTISTA Alan	
28	MONTIEL Elias	5
33	MICOLTA Andres	10
6	DEOSSA Nelson	
10	MENA Angel	2
22	CABRAL Gustavo	1
30	HERNANDEZ Sergio	
40	SALDIVAR Jose Pablo	

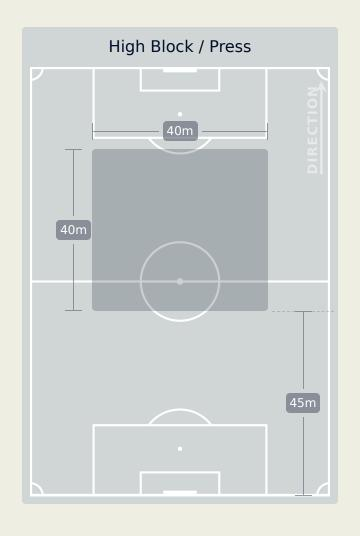
Defensive Line Height & Team Length

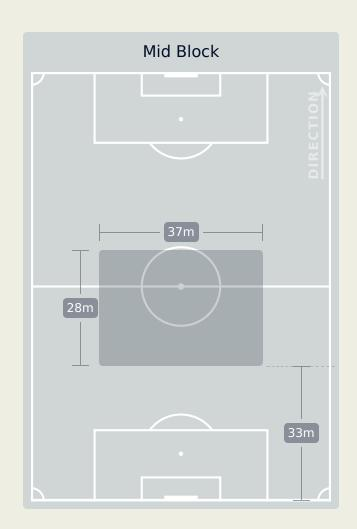


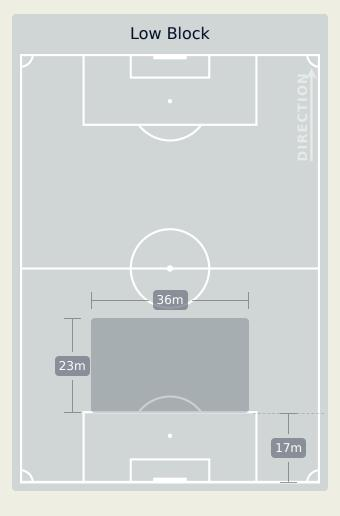




Defensive Line Height & Team Length







Defensive Pressure

Botafogo





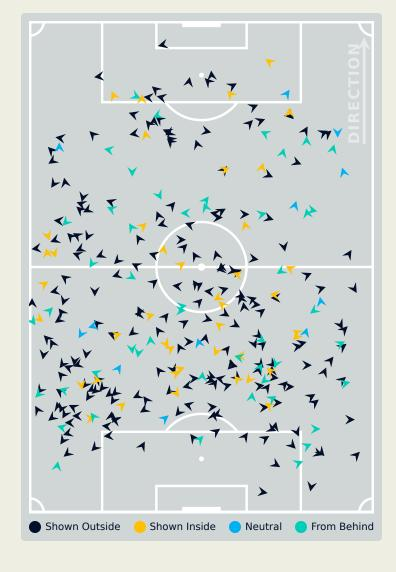
Most Direct Pressures

16
PONTE Mateo
RIGHT BACK

Most Direct Pressures

15

PEDRAZA Pedro
DEFENSIVE MIDFIELD CENTRE
LEFT





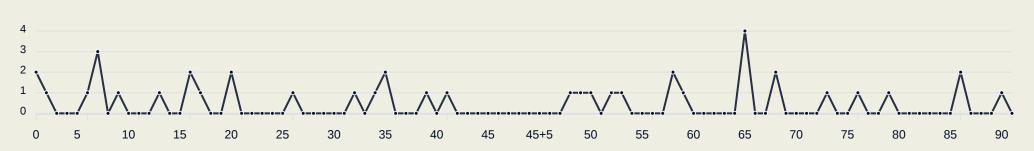
GOALKEEPING

Botafogo 0 - 3 CF Pachuca

Goalkeeping Involvement

Botafogo

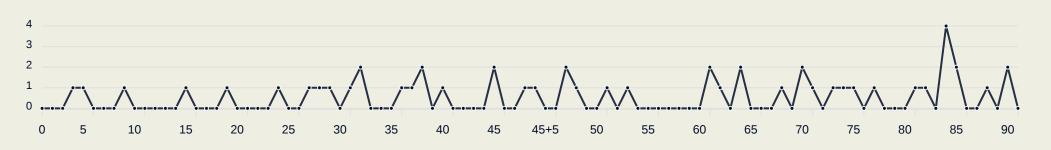
Botafogo GK Involvement Timeline





CF Pachuca

CF Pachuca GK Involvement Timeline



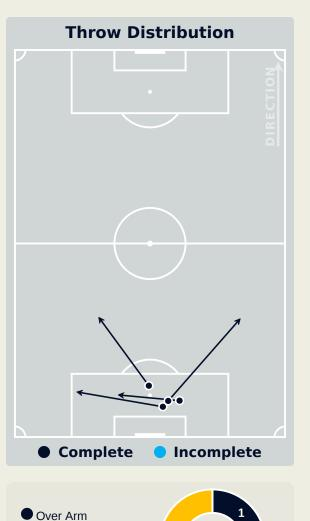


Goalkeeping Distribution

Kick from Feet

Complete Incomplete Play Onto Play Into Play Around Play Through Play Beyond Other



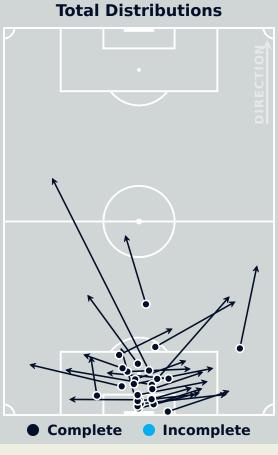


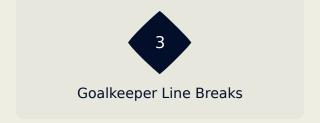
Under Arm

Side Arm

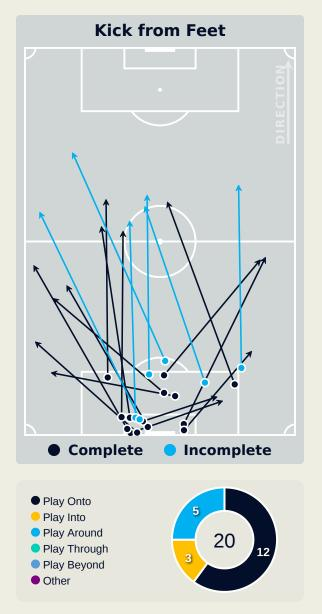
Chest

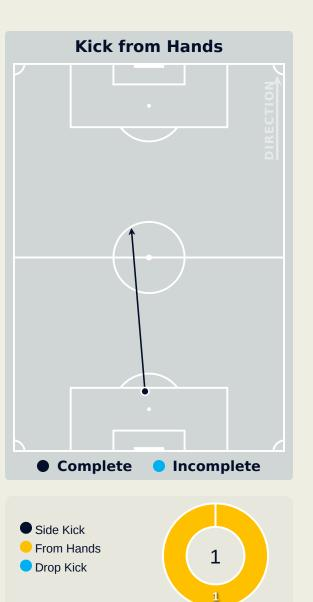


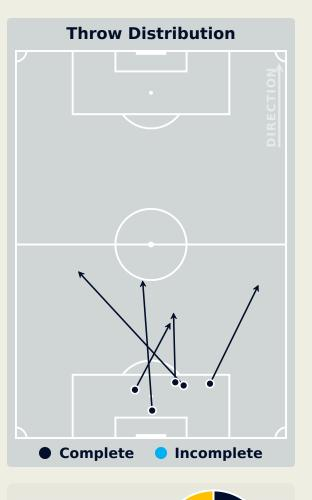




Goalkeeping Distribution





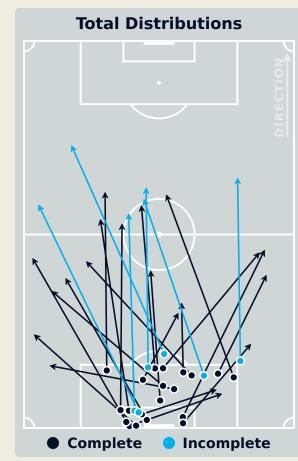


Over Arm

Under Arm

Side Arm

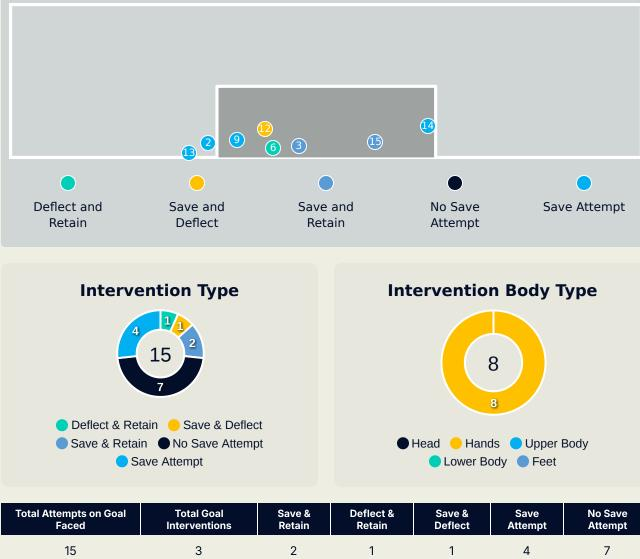
Chest



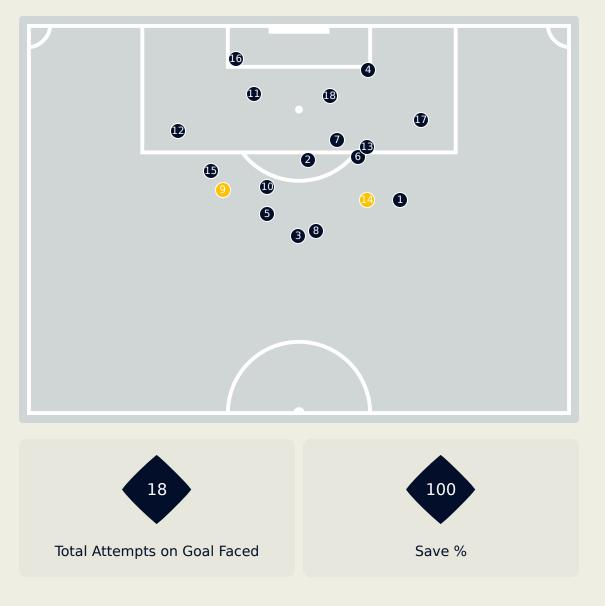


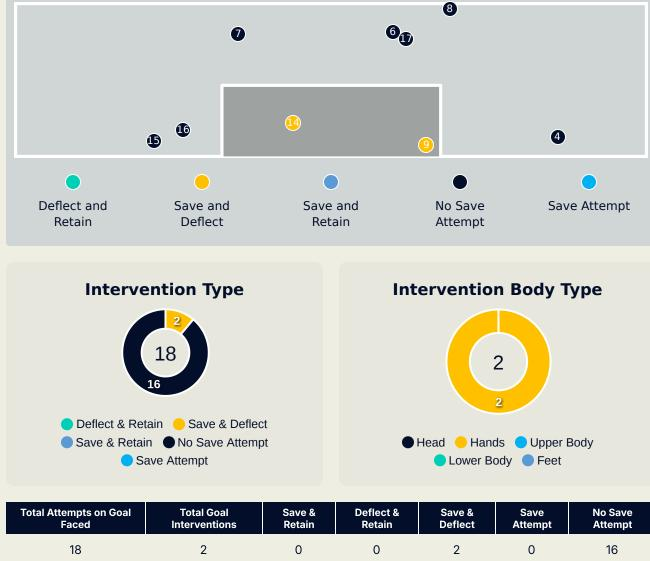
Goal Prevention





Goal Prevention

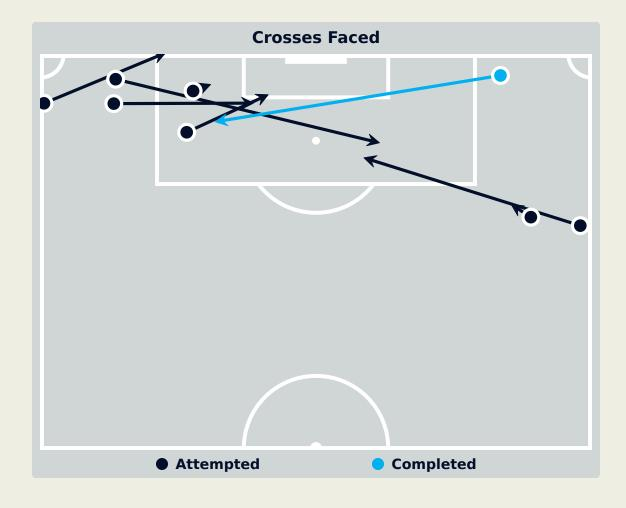




Aerial Control

Total Interventions Complete **Punches Incomplete** Complete **Claims** Incomplete **Complete** Tipped/Palmed **Incomplete**

Botafogo

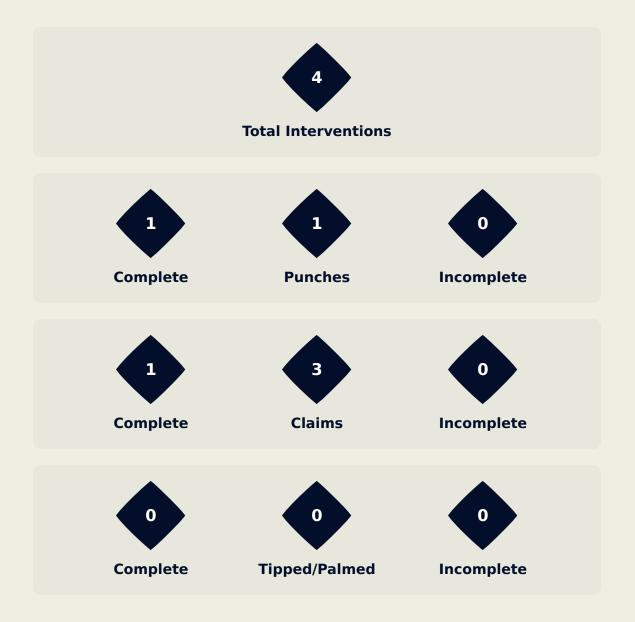


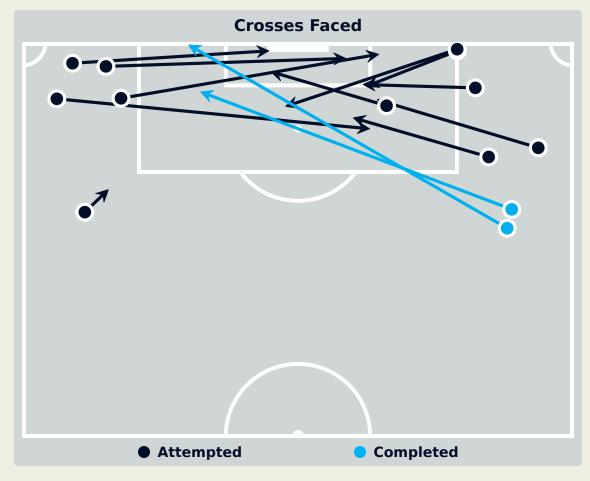
Delivery Types Faced

Total	In Swing	Out Swing	Driven	Lofted	Cutback	Push
8		5	2	1		

Aerial Control

CF Pachuca





Delivery Types Faced

Total	In Swing	Out Swing	Driven	Lofted	Cutback	Push
25	6	10	2	4	2	1



SET PLAYS

Set Plays



Free Kicks					
Туре	Total				
Direct	15				
Direct (on target)					
Direct (off target)	1				
Indirect	1				

Corne	ers		
Delivery Type	From Left Side	From Right Side	Total
Direct to Area	5	4	9
Short			
Edge of Penalty Area			

Cort	ners
Delivery Style	Total
Inswing	5
Outswing	3
Driven	
Lofted	

Set Plays



Free Kicks						
Туре	Total					
Direct	14					
Direct (on target)						
Direct (off target)						
Indirect	2					

Corne	rs		
Delivery Type	From Left Side	From Right Side	Total
Direct to Area			
Short		1	1
Edge of Penalty Area			

Corners					
Delivery Style	Total				
Inswing					
Outswing					
Driven					
Lofted					



INDIVIDUAL DATA IN POSSESSION

In Possession - Distributions

#	Player	Passes Attempted	Passes Completed	Pass Completion %	Switches of Play	Crosses Attempted	Crosses Completed	Line Breaks Attempted	Line Breaks Completed	Line Break Completion %	Ball Progressions	Take Ons	Step Ins	Attempts at Goal	Goals
12	JOHN	26	25	96%	0	0	0	3	3	100%	0	0	0	0	0
4	PONTE Mateo	37	28	76%		2		11	5	45%	4	3	1	1	
7	LUIZ HENRIQUE	37	30	81%		3	1	9	7	78%	7	3	4	2	
20	BARBOZA Alexander	79	68	86%	1			30	24	80%	1		1	1	
26	GREGORE	80	74	92%				31	27	87%	3	1	2	1	
28	ALLAN	23	19	83%	1			10	7	70%				1	
33	CARLOS EDUARDO	31	26	84%		6		7	3	43%	1	1		1	
34	ADRYELSON	75	70	93%				14	12	86%					
37	MATHEUS MARTINS	16	13	81%				7	4	57%	1		1	2	
66	CUIABANO	38	30	79%		4		13	8	62%	1	1		4	
99	IGOR JESUS	11	8	73%	1			2	2	100%	2	2			
9	SOARES	13	11	85%											
10	SAVARINO Jefferson	22	20	91%		4	4	8	7	88%				2	
11	JUNIOR SANTOS	8	6	75%				1			1	1		1	
17	MARLON FREITAS	42	38	90%				10	8	80%				1	
23	ALMADA Thiago	39	31	79%		6	2	11	6	55%				1	

In Possession - Offers & Receptions

			Offer movement types							
#	Player	Total Offers	In Front	In Between	Out to In	In to Out	In Behind	No Movement	Offers Received	
12	JOHN	9						9	3	
4	PONTE Mateo	45	13	4	1		9	18	19	
7	LUIZ HENRIQUE	21	2	2	2	4	5	6	7	
20	BARBOZA Alexander	8	1					7	4	
26	GREGORE	56	30	9				17	28	
28	ALLAN	14	5	6				3	9	
33	CARLOS EDUARDO	26	5	12		4	3	2	9	
34	ADRYELSON	11	1					10	4	
37	MATHEUS MARTINS	23	1	4	1	3	11	3	3	
66	CUIABANO	26	3	2			6	15	10	
99	IGOR JESUS	33	1	14	1	2	13	2	6	
9	SOARES	28	2	10	1	3	11	1	9	
10	SAVARINO Jefferson	21	4	3		4	6	4	9	
11	JUNIOR SANTOS	11	1	2		1	6	1	3	
17	MARLON FREITAS	23	16	3			1	3	11	
23	ALMADA Thiago	29	12	8	4		2	3	15	

In Possession - Distributions

#	Player	Passes Attempted	Passes Completed	Pass Completion %	Switches of Play	Crosses Attempted	Crosses Completed	Line Breaks Attempted	Line Breaks Completed	Line Break Completion %	Ball Progressions	Take Ons	Step Ins	Attempts at Goal	Goals
25	MORENO Carlos	26	20	77%	0	0	0	16	12	75%	0	0	0	0	0
2	BARRETO Sergio	7	7	100%				2	2	100%					
5	PEDRAZA Pedro	30	27	90%	1			11	10	91%	1		1	1	
8	GONZALEZ Bryan	30	29	97%		4		14	13	93%				2	
11	IDRISSI Oussama	40	35	88%	1	1		7	5	71%	5	3	2	1	1
14	GONZALEZ Alfonso	13	10	77%							1		1	3	
23	RONDON Salomon	18	12	67%				8	4	50%	1	1		3	1
24	RODRIGUEZ Luis	39	27	69%		2	1	20	13	65%				1	
26	BAUTISTA Alan	10	8	80%				3	2	67%	1		1		
28	MONTIEL Elias	39	35	90%	5	1		14	11	79%				2	
33	MICOLTA Andres	16	9	56%				6	4	67%	1		1		
6	DEOSSA Nelson	6	5	83%				2	2	100%				2	1
10	MENA Angel	11	10	91%				1	1	100%					
22	CABRAL Gustavo	9	7	78%				2							
30	HERNANDEZ Sergio														
40	SALDIVAR Jose Pablo	2	1	50%				1	1	100%					

In Possession - Offers & Receptions

		ment types	pes					
# Player	Total Offers	In Front	In Between	Out to In	In to Out	In Behind	No Movement	Offers Received
25 MORENO Carlos	6						6	3
2 BARRETO Sergio	1						1	
5 PEDRAZA Pedro	17	8	6		1	1	1	6
8 GONZALEZ Bryan	25	4	4		2	9	6	12
11 IDRISSI Oussama	24	3	3	2	2	8	6	11
14 GONZALEZ Alfonso	25	1	4	3	1	9	7	7
23 RONDON Salomon	30		8	2	4	14	2	6
24 RODRIGUEZ Luis	9	2				1	6	5
26 BAUTISTA Alan	27	1	16		1	8	1	6
28 MONTIEL Elias	27	12	10		2		3	9
33 MICOLTA Andres								
6 DEOSSA Nelson	9	1	2	1		3	2	7
10 MENA Angel	10	2			2		6	6
22 CABRAL Gustavo	4						4	
30 HERNANDEZ Sergio	2			1		1		1
40 SALDIVAR Jose Pablo								



INDIVIDUAL DATA OUT OF POSSESSION

Out of Possession

#	Player	Tackles Made / Won	Blocks	Interceptions	Pressing Direct	Pressing Indirect	Duels Won - Aerial	Duels Won - Physical	Possession Contests won	Clearances	Loose Ball Receptions	Pushing On	Pushing On into Pressing	Possession Regains	Possession Interrupted
12	JOHN	0 / 0	0	0	0	0	0	0	0	0	4	0	0	4	0
4	PONTE Mateo	5 / 3	1		16	7				2	3	25	12	6	1
7	LUIZ HENRIQUE		1		6	11	1		1		14	16	11	3	
20	BARBOZA Alexander	1/0	2	1	1	5	5		5	4	7	5		9	2
26	GREGORE	9/3			16	17	2		2	5	13	18	9	7	4
28	ALLAN	4 / 1	2		5	18	1		1	1	4	24	16	3	2
33	CARLOS EDUARDO	1/1		2	4	8	2		2		7	6	2	4	
34	ADRYELSON	4 / 0	2	1	4	5	3		3	5	7	8	2	6	2
37	MATHEUS MARTINS		1		2	15				2	6	16	10		2
66	CUIABANO	6 / 1	9	2	6	11	4		4	5	8	14	9	7	13
99	IGOR JESUS	1/0	1		1	10	4	1	5		2	16	8	1	
9	SOARES					2						1			
10	SAVARINO Jefferson		2								5	1		1	1
11	JUNIOR SANTOS	1/0	1		2	3					2	3	1	1	
17	MARLON FREITAS		1		2	3	1		1		2	6	3		
23	ALMADA Thiago				3	3					3	3	3		

Out of Possession

#	Player	Tackles Made / Won	Blocks	Interceptions	Pressing Direct	Pressing Indirect	Duels Won - Aerial	Duels Won - Physical	Possession Contests won	Clearances	Loose Ball Receptions	Pushing On	Pushing On into Pressing	Possession Regains	Possession Interrupted
25	MORENO Carlos	0 / 0	1	0	0	0	0	0	0	0	3	0	0	8	0
2	BARRETO Sergio	4 / 1	1	1	1		1		1	16	1	6		7	12
5	PEDRAZA Pedro	8/3	4	1	15	27				4	13	53	14	7	5
8	GONZALEZ Bryan	3 / 1	3		11	18				6	1	25	11	3	6
11	IDRISSI Oussama	5 / 1	4		3	35					7	27	18	2	1
14	GONZALEZ Alfonso	2 / 1	1		4	17			2		4	23	11	2	
23	RONDON Salomon	2 / 1	2	1	3	30	5		6	5	3	33	21	2	6
24	RODRIGUEZ Luis	1/0	4		3	12	1		1	4	4	18	6	2	7
26	BAUTISTA Alan	2 / 0			4	39					2	48	32		1
28	MONTIEL Elias	1/0	7		3	21	2		3	2	9	20	4	5	3
33	MICOLTA Andres	4 / 1	4	1	6	1	4		4	21	2	14	2	10	16
6	DEOSSA Nelson	1/0	1		3	43	1		1	1	2	34	28		3
10	MENA Angel	1/1	1		4	8				1	2	13	7	2	1
22	CABRAL Gustavo	1/1			2	1				4	2	6		1	2
30	HERNANDEZ Sergio					1						1			
40	SALDIVAR Jose Pablo					1						1			



INDIVIDUAL DATA PHYSICAL

Physical Data

#	Player	Total Distance (m)	Zone 1: 0-7 km/h (m)	Zone 2: 7-15 km/h (m)	Zone 3: 15-20 km/h (m)	Zone 4: 20-25 km/h (m)	Zone 5: 25+ km/h (m)	High Speed Runs (Zone 4)	Sprints (Zone 5)	Top Speed (km/h)
12	JOHN	4299.4	3575.6	600.7	102.4	20.7				22.8
4	PONTE Mateo	7289.8	2612.5	2901.1	1046.6	516.2	213.4	66.0	11.0	33.2
7	LUIZ HENRIQUE	9435.8	4229.7	3022.6	1216.8	590.2	376.5	72.0	20.0	35.2
20	BARBOZA Alexander	9595.4	4078.4	3763.6	1130.1	471.0	152.2	38.0	5.0	30.7
26	GREGORE	10090.5	3585.0	4143.1	1502.8	626.2	233.3	77.0	15.0	32.0
28	ALLAN	6583.9	2149.7	2527.1	1479.2	399.5	28.5	49.0	4.0	26.7
33	CARLOS EDUARDO	7231.0	2089.4	3349.9	1261.7	428.5	101.5	41.0	10.0	28.6
34	ADRYELSON	9563.9	4284.5	3376.1	1233.9	422.1	247.2	49.0	11.0	33.7
37	MATHEUS MARTINS	7262.9	2858.4	2398.8	1089.4	699.8	216.5	73.0	14.0	32.0
66	CUIABANO	10960.9	4104.4	4255.6	1782.6	649.7	168.4	83.0	15.0	32.1
99	IGOR JESUS	6152.2	2436.3	2289.6	783.3	478.2	164.8	60.0	14.0	32.0
9	SOARES	2728.4	1058.8	1186.6	413.4	65.8	3.7	11.0	1.0	26.7
10	SAVARINO Jefferson	3326.2	1271.7	1293.4	517.1	149.9	94.2	24.0	7.0	32.3
11	JUNIOR SANTOS	3708.8	1612.6	1377.7	456.1	138.7	123.7	27.0	7.0	33.5
17	MARLON FREITAS	4456.4	1404.6	2009.7	764.5	153.4	124.1	17.0	3.0	31.4
23	ALMADA Thiago	4445.5	1333.8	2165.5	648.9	242.7	54.7	30.0	7.0	28.0

Physical Data

#	Player	Total Distance (m)	Zone 1: 0-7 km/h (m)	Zone 2: 7-15 km/h (m)	Zone 3: 15-20 km/h (m)	Zone 4: 20-25 km/h (m)	Zone 5: 25+ km/h (m)	High Speed Runs (Zone 4)	Sprints (Zone 5)	Top Speed (km/h)
25	MORENO Carlos	4728.3	3986.9	640.7	76.9	23.8	0	4.0	0	24.0
2	BARRETO Sergio	4772.3	1774.9	2157.8	485.6	321.5	32.7	29.0	4.0	27.6
5	PEDRAZA Pedro	11314.2	3350.2	5370.5	1756.0	740.4	97.1	81.0	13.0	29.0
8	GONZALEZ Bryan	11003.2	3517.5	4767.8	1748.4	623.5	346.1	74.0	18.0	35.1
11	IDRISSI Oussama	10162.7	3569.6	4129.5	1586.0	634.3	243.2	75.0	13.0	33.1
14	GONZALEZ Alfonso	7321.6	1681.1	3213.4	1541.1	724.3	161.8	77.0	13.0	30.9
23	RONDON Salomon	10318.1	4348.0	4002.1	1208.3	506.0	253.7	62.0	15.0	34.0
24	RODRIGUEZ Luis	9810.0	3618.7	4064.6	1327.6	560.3	238.8	76.0	20.0	30.4
26	BAUTISTA Alan	7189.2	1775.9	3114.1	1619.2	625.6	54.5	66.0	9.0	27.9
28	MONTIEL Elias	12622.9	2986.1	6001.8	2653.5	805.4	176.1	86.0	10.0	31.6
33	MICOLTA Andres	9489.9	3410.7	4368.2	1106.4	379.5	225.1	57.0	16.0	29.7
6	DEOSSA Nelson	4800.5	1383.2	2119.4	819.9	312.7	165.3	42.0	10.0	31.7
10	MENA Angel	4454.1	1487.0	1841.8	823.1	287.9	14.3	30.0	3.0	26.4
22	CABRAL Gustavo	4878.6	2178.4	2014.6	517.9	156.9	10.9	19.0	1.0	26.1
30	HERNANDEZ Sergio	477.0	88.7	179.7	63.6	64.8	80.1	9.0	5.0	31.9
40	SALDIVAR Jose Pablo	446.6	79.5	204.4	105.7	46.5	10.5	3.0	1.0	25.4

