







France 1 - 0 Korea Republic

Group E - Match 21 15 November 2023 19:00 Kick Off Jakarta International Stadium

POST MATCH SUMMARY REPORT

Match Summary - Teams

France

STARTING

- 2 16 GK NIFLORE Mathys
- 2 DF TITI Yvann 86' 490'
- 4 DF MEUPIYOU Bastien
- 5 DF KAYI SANDA Joachim (C)
- 8 MF BOUABRE Saimon + 77'
- 9 FW LAMBOURDE Mathis 4 68'
- 2 10 MF BOUNEB Ismail + 68'
- 11 FW GOMIS Tidiam 68'
- 2 13 DF SADI Aymen
- 2 17 FW DIALLO Tidiane
- 20 MF AMOUGOU Mathis 3 2'

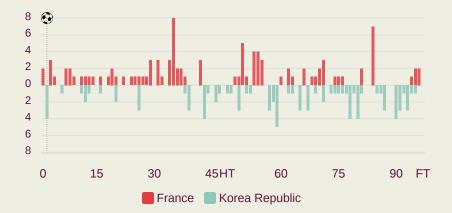
SUBSTITUTES

- 2 1 GK ARGNEY Paul
- 21 GK VIEL Thimothe
- 3 DF SANGUI Nhoa
- 6 MF FERRO Nolan + 77'
- 7 FW ISSOUFOU Yanis 68°
- 12 DF ZAGUE Yoram 90'
- 2 14 MF SYLLA Fode 68' 83'
- 2 15 DF TCHAPTCHET Arthur
- 2 18 FW BOUCHENNA Mohamed-Amine
- 2 19 FW TINCRES Joan 1 68'





Distribution in the Final Third



Korea Republic



STARTING

- HONG Seongmin GK 18
- 60' KANG Minwoo DF 4
- 🖊 **73'** 📙 **16'** YOU Minjun DF 5 🙁
 - **↓ 74'** YOON Doyong MF 7
 - BACK Inwoo MF 8
 - (C) KIM Myeongjun FW 9
 -
 - JIN Taeho MF 10 (2)
 YANG Minhyeok MF 11 (2)
 - 62' BAE Seongho DF 12
 - **↓ 46**' SEO Jeonghyeok DF 15
 - **↓ 62'** LIM Hyunsub MF 16
 - ____

SUBSTITUTES

- LEE Gyungjun GK 1
- WOO Gyujeong GK 21 (
- ↑ 46' LEE Suro DF 2
- ↑ 62' LEE Changwoo DF 3
 - 1 62' CHA Jehoon MF 6
 - BAEK Gaon FW 13
- ↑ 74' KIM Hyunmin MF 14
 - HAN Seokjin FW 17
 - HWANG Eunchong MF 19
 - 73' KIM Yugeon DF 20

Match Summary - Key Statistics









Possession

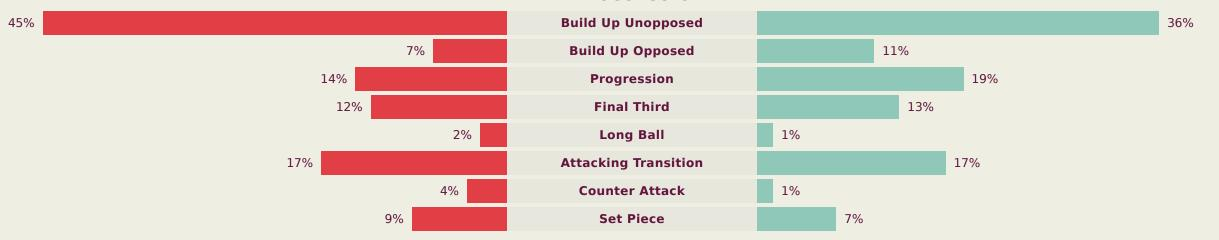
Total	42.5%	.5%	48%	Total
1		0		
12 (4)	Attempts	6 (3)		
348 (276)	Total Pa	asses (Complete)		395 (326)
79 %	Pass	83 %		
48	Comple	eted Line Breaks		72
2	Defens	11		
82	Reception	ns in the Final Third		68
15		Crosses		14
23	Ball	Progressions		41
231 (68)	Defensive Pressure	es Applied (Direct Pressures)		119 (54)
57	Forc	ced Turnovers		43
68	Se	econd Balls		72
104.4 km	Total Di	istance Covered		110.7 km
6.1 km	Zone 4 – Low Spe	eed Sprinting: 20-25 km/h		6.1 km



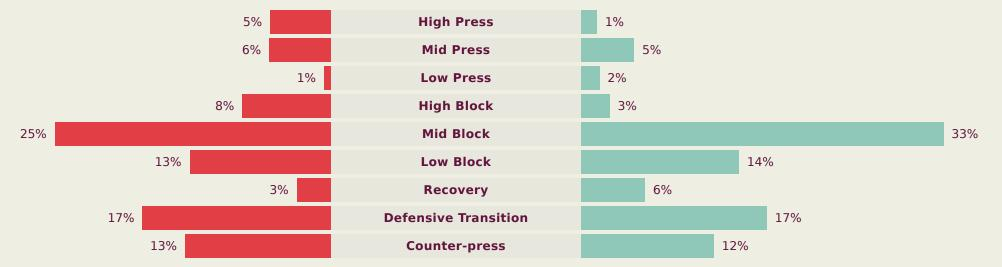
Phases of Play



IN POSSESSION



OUT OF POSSESSION





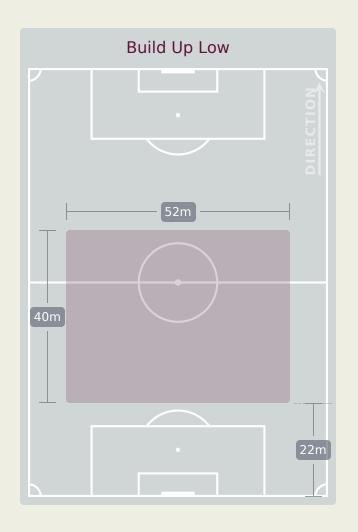
IN POSSESSION

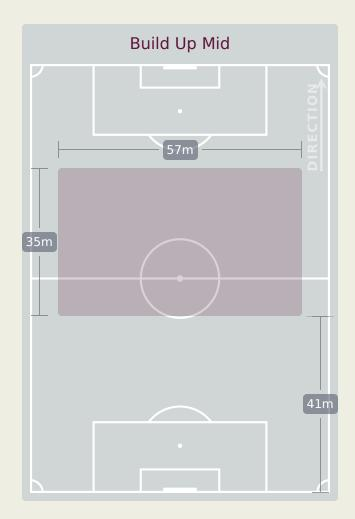


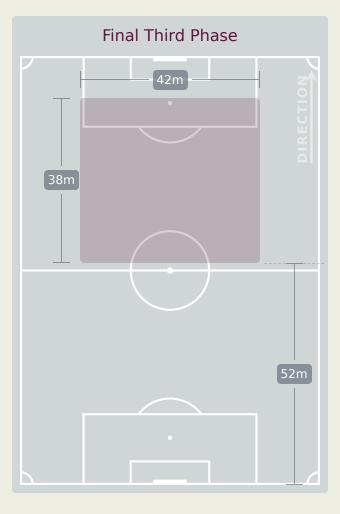


In Possession Line Height & Team Length



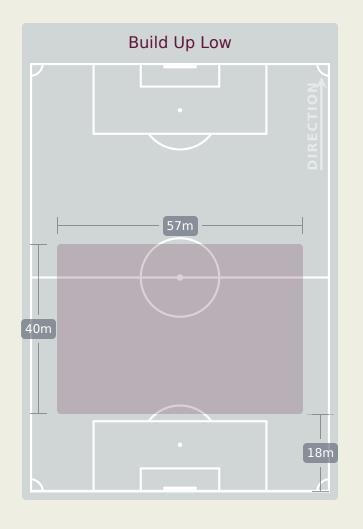


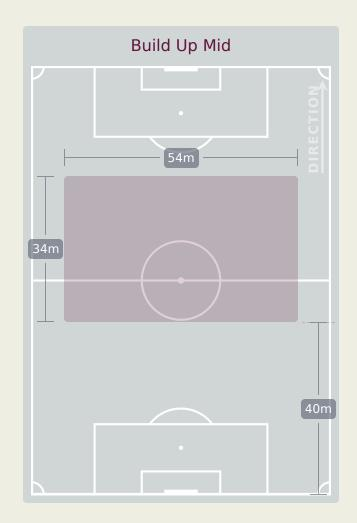




In Possession Line Height & Team Length











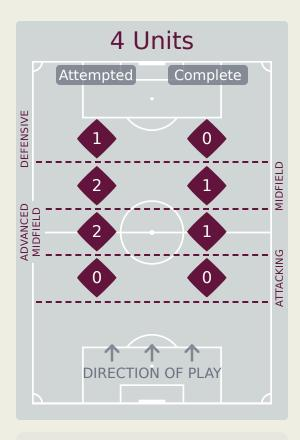
Attempted Line Breaks

87

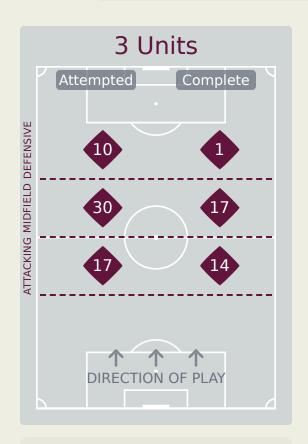




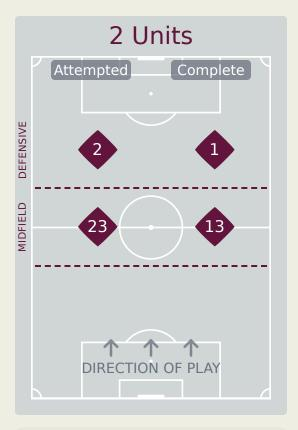




Attempted Line Breaks	5
Inside Shape	3
Outside Shape	2



Attempted Line Breaks	57
Inside Shape	33
Outside Shape	24



Attempted Line Breaks	25
Inside Shape	18
Outside Shape	7



4 Units Complete Attempted DEFENSIVE MIDFIELD ADVANCED MIDFIELD **DIRECTION OF PLAY**

Attempted Line Breaks 11
Inside Shape 8
Outside Shape 3

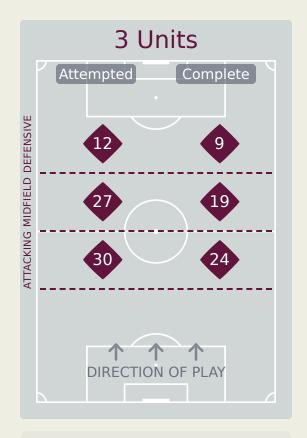
Attempted Line Breaks

104

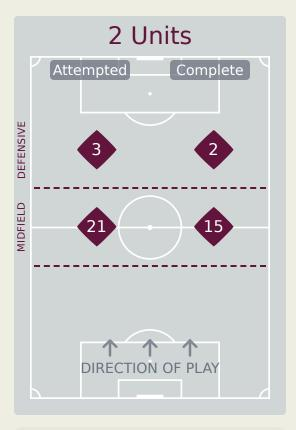








Attempted Line Breaks	69
Inside Shape	31
Outside Shape	38



Attempted Line Breaks	24
Inside Shape	13
Outside Shape	11



						4 U	nits			3 Units		2 U	nits		Direction		Distribution Type			
#	Player	Line Breaks Attempted	Line Breaks Completed	Line Break Completion %	Attacking Line	Attacking Midfield Line	Midfield Line	Defensive Line	Attacking Line	Midfield Line	Defensive Line	Midfield Line	Defensive Line	Through	Around	Over	Pass	Cross	Ball Progression	
16	NIFLORE Mathys	12	1	8%			1		1	4	1	5				12	12			
2	TITI Yvann	11	7	63%					1	5		5		4	3	4	9		2	
4	MEUPIYOU Bastien	7	3	42%					1	3	3			2		5	7			
5	KAYI SANDA Joachim	13	9	69%					7	4	2			4	2	7	13			
8	BOUABRE Saimon	8	5	62%		1		1		3	1	2		3	3	2	6		2	
9	LAMBOURDE Mathis	3	2	66%					1	1		1			2	1	2	1		
10	BOUNEB Ismail	7	5	71%			1			1		3	2	3	1	3	5	2		
11	GOMIS Tidiam	2	2	100%					1	1				1	1		1		1	
13	SADI Aymen	6	5	83%		1			3	2				2	1	3	6			
17	DIALLO Tidiane	4	1	25%						3	1			1	2	1	3	1		
20	AMOUGOU Mathis	11	7	63%					2	2	2	5		9		2	8		3	
6	FERRO Nolan	1										1				1	1			
7	ISSOUFOU Yanis	1										1				1	1			
12	ZAGUE Yoram	1	1	100%						1						1	1			
14	SYLLA Fode																			
19	TINCRES Joan																			





						4 Units				3 Units		2 Units			Direction		Distribution Type		
#	Player	Line Breaks Attempted	Line Breaks Completed	Line Break Completion %	Attacking Line	Attacking Midfield Line	Midfield Line	Defensive Line	Attacking Line	Midfield Line	Defensive Line	Midfield Line	Defensive Line	Through	Around	Over	Pass	Cross	Ball Progression
18	HONG Seongmin	12	3	25%		1	2		4	3		2				12	12		
4	KANG Minwoo	14	8	57%				2	6	3	2	1		3	5	6	11		3
5	YOU Minjun	8	6	75%	1			1	4	1		1		2	3	3	7		1
7	YOON Doyong	6	5	83%						1	1	3	1	3	1	2	4	1	1
8	BACK Inwoo	7	4	57%					1	3	1	1	1	3	3	1	4	1	2
9	KIM Myeongjun	7	5	71%			1			3	3			5	1	1	6		1
10	JIN Taeho	9	8	88%			1			3	2	3			7	2	9		
11	YANG Minhyeok	3	2	66%		1				1		1		2	1		2		1
12	BAE Seongho	6	4	66%			1		2	1	1	1			4	2	6		
15	SEO Jeonghyeok	7	5	71%					4	2			1		3	4	6		1
16	LIM Hyunsub	3	3	100%					2			1		2	1		3		
2	LEE Suro	9	9	100%					2	4		3		2	6	1	9		
3	LEE Changwoo	5	4	80%					1	1	1	2		1	3	1	4		1
6	CHA Jehoon	5	4	80%					3		1	1		4		1	5		
14	KIM Hyunmin	1								1					1				1
20	KIM Yugeon	2	2	100%					1			1			2		2		

Passing Networks



#	Passes From \bigvee to \longrightarrow	NIFLORE Mathys	TITI Yvann	MEUPIYOU Bastien	KAYI SANDA Joachim	BOUABRE Saimon	LAMBOURDE Mathis	BOUNEB Ismail	GOMIS Tidiam	SADI Aymen	DIALLO Tidiane	AMOUGOU Mathis	FERRO Nolan	ISSOUFOU Yanis	ZAGUE Yoram	SYLLA Fode	TINCRES Joan
16	NIFLORE Mathys		0	4	2		1										
2	TITI Yvann	1		5	10	1	1		3			3					
4	MEUPIYOU Bastien	2	2		33	3			1	4	1	4				1	
5	KAYI SANDA Joachim	1	13	24		0	1	5	2	2	1	4					
8	BOUABRE Saimon		1	3	1		2			3	6	2					
9	LAMBOURDE Mathis			1		3		2	1		3						
10	BOUNEB Ismail		3	2	1	3	2		4		1	3					
11	GOMIS Tidiam		4			1	1	2		0							
13	SADI Aymen	1		3	1	2	1	1	2		3	2					
17	DIALLO Tidiane			1		1		2		2		1				1	2
20	AMOUGOU Mathis		2	6	5	4		2	2	1	2		0	0		1	1
6	FERRO Nolan			1								1		0			
7	ISSOUFOU Yanis														0		1
12	ZAGUE Yoram													1		0	
14	SYLLA Fode		1		1					1					0		0
19	TINCRES Joan					1					2		1	1			

Top 5 Player to Player Passers										
Player	Passed To	% of Total Team Passes								
MEUPIYOU Bastien	KAYI SANDA Joachim	13%								
KAYI SANDA Joachim	MEUPIYOU Bastien	9.4%								
KAYI SANDA Joachim	TITI Yvann	5.1%								
TITI Yvann	KAYI SANDA Joachim	3.9%								
BOUABRE Saimon	DIALLO Tidiane	2.4%								

Passing Networks

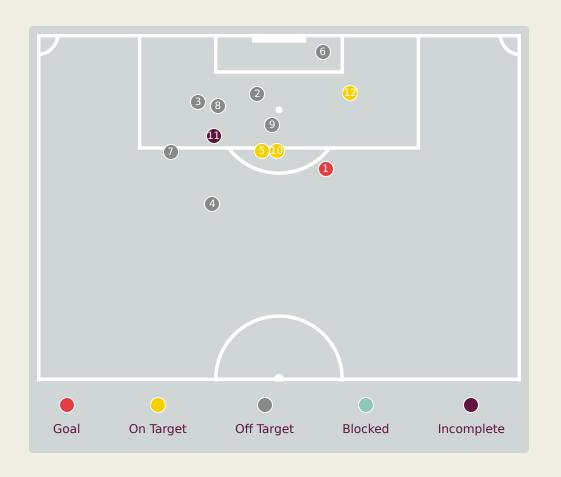


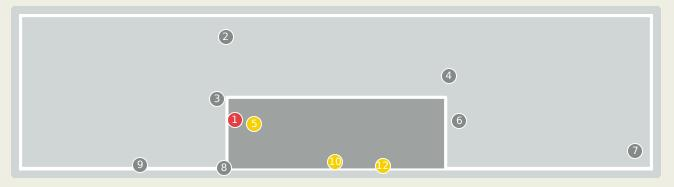


#	Passes From \downarrow to \rightarrow	HONG Seongmin	KANG Minwoo	YOU Minjun	YOON Doyong	BACK Inwoo	KIM Myeongjun	JIN Taeho	YANG Minhyeok	BAE Seongho	SEO Jeonghyeok	LIM Hyunsub	LEE Suro	LEE Changwoo	CHA Jehoon	KIM Hyunmin	KIM Yugeon
18	HONG Seongmin		13	16			1	2		3		1					4
4	KANG Minwoo	6		10	2	1	1	3	2	6	1	5		2			4
5	YOU Minjun	9	6		0	1	1	3	1	2	11	1	6				
7	YOON Doyong		1	1		4	2			1							
8	BACK Inwoo				1		2	1	4	1				1		1	
9	KIM Myeongjun				2	1		5	2	2		2					
10	JIN Taeho	1	1	1			1		9		2	1	1		2	2	4
11	YANG Minhyeok			1	1	2	2	1		0			2	1			
12	BAE Seongho	2	4	1	4	1	1		0		0	1					
15	SEO Jeonghyeok	1	2	5			1	2				2					
16	LIM Hyunsub		5	3			1	1		3	0		2				
2	LEE Suro	3		5	1		1	2	3			0		0	4	3	2
3	LEE Changwoo		2			1		2	2				0		2	0	
6	CHA Jehoon	1				2		2	2				2	4		1	4
14	KIM Hyunmin												2		1		0
20	KIM Yugeon	1	6					3					3	1	2	2	

Top 5	Player to Player Pass	ers
Player	Passed To	% of Total Team Passes
HONG Seongmin	YOU Minjun	5.2%
HONG Seongmin	KANG Minwoo	4.2%
YOU Minjun	SEO Jeonghyeok	3.6%
KANG Minwoo	YOU Minjun	3.3%
YOU Minjun	HONG Seongmin	2.9%







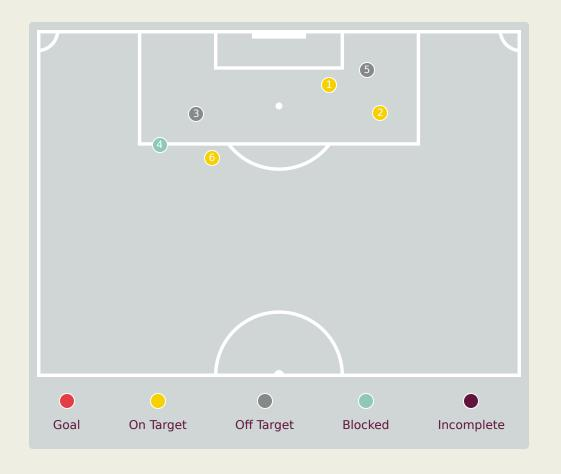
Key	Outcome	Shots
•	Goals	1
•	On Target	3
•	Off Target	7
	Blocked	0
•	Incomplete	1




Time	Player	Outcome	Body Part	Delivery Type
1	20 AMOUGOU Mathis	On Target - Goal	Right Foot	Corner
4	2 TITI Yvann	Off Target	Head	Corner
22	9 LAMBOURDE Mathis	Off Target	Left Foot	Pass
25	10 BOUNEB Ismail	Off Target	Right Foot	Pass
28	8 BOUABRE Saimon	On Target - Saved	Right Foot	Pass
37	10 BOUNEB Ismail	Off Target	Right Foot	Cross
57	9 LAMBOURDE Mathis	Off Target	Left Foot	Loose Ball
69	19 TINCRES Joan	Off Target	Left Foot	Interception
70	8 BOUABRE Saimon	Off Target	Right Foot	Pass
84	19 TINCRES Joan	On Target - Saved	Left Foot	Pass
84	17 DIALLO Tidiane	Incomplete	Left Foot	Pass
95	19 TINCRES Joan	On Target - Saved	Left Foot	Loose Ball









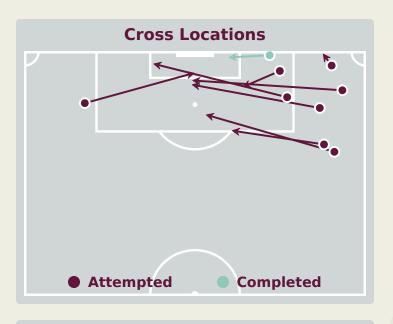
Key	Outcome	Shots
•	Goals	0
•	On Target	3
•	Off Target	2
•	Blocked	1
•	Incomplete	0

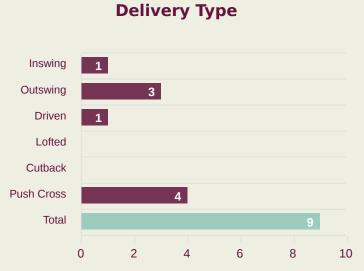


Time	Player	Outcome	Body Part	Delivery Type
40	9 KIM Myeongjun	On Target - Saved	Right Foot	Pass
47	7 YOON Doyong	On Target - Saved	Right Foot	Ball Progression
57	10 JIN Taeho	Off Target	Left Foot	Cross
59	11 YANG Minhyeok	Incomplete - Blocked	Right Foot	Pass
65	11 YANG Minhyeok	Off Target	Right Foot	Pass
67	6 CHA Jehoon	On Target - Saved	Left Foot	Loose Ball

Crosses (Open Play)





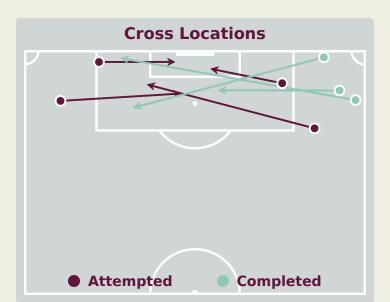


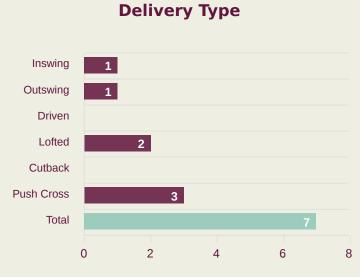
	C	ross Zone	S	
	0	•	3	
1				5



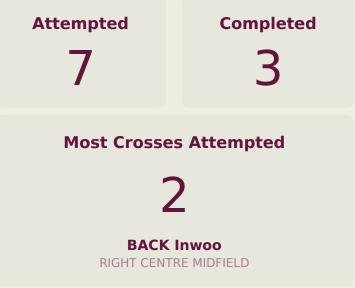
#	Player	Inswing	Outswing	Driven	Lofted	Cutback	Push Cross	Total Attempted
16	NIFLORE Mathys	0	0	0	0	0	0	0
2	TITI Yvann		1					1
4	MEUPIYOU Bastien							
5	KAYI SANDA Joachim							
8	BOUABRE Saimon						1	1
9	LAMBOURDE Mathis						1	1
10	BOUNEB Ismail							
11	GOMIS Tidiam		2	1			1	4
13	SADI Aymen							
17	DIALLO Tidiane	1					1	2
20	AMOUGOU Mathis							
6	FERRO Nolan							
7	ISSOUFOU Yanis							
12	ZAGUE Yoram							
14	SYLLA Fode							
19	TINCRES Joan							

Crosses (Open Play)













#	Player	Inswing	Outswing	Driven	Lofted	Cutback	Push Cross	Total Attempted
18	HONG Seongmin							
4	KANG Minwoo							
5	YOU Minjun							
7	YOON Doyong							
8	BACK Inwoo				1		1	2
9	KIM Myeongjun							
10	JIN Taeho							
11	YANG Minhyeok				1		1	2
12	BAE Seongho							
15	SEO Jeonghyeok	1						1
16	LIM Hyunsub							
2	LEE Suro							
3	LEE Changwoo		1				1	2
6	CHA Jehoon							
14	KIM Hyunmin							
20	KIM Yugeon							

Offering to Receive



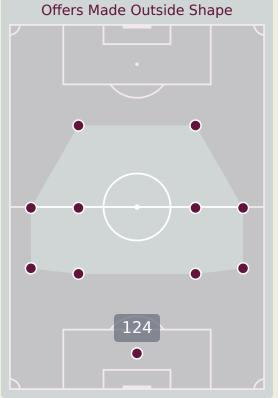












#	Player	Offers Made	Offers Received	% Made & Received
16	NIFLORE Mathys	2	1	50%
2	TITI Yvann	5	2	40%
4	MEUPIYOU Bastien	1	1	100%
5	KAYI SANDA Joachim	6	2	33.3%
8	BOUABRE Saimon	33	7	21.2%
9	LAMBOURDE Mathis	32	4	12.5%
10	BOUNEB Ismail	36	9	25%
11	GOMIS Tidiam	40	8	20%
13	SADI Aymen	12	6	50%
17	DIALLO Tidiane	43	13	30.2%
20	AMOUGOU Mathis	51	12	23.5%
6	FERRO Nolan	4	0	0%
7	ISSOUFOU Yanis	7	1	14.3%
12	ZAGUE Yoram	0	0	0%
14	SYLLA Fode	10	3	30%
19	TINCRES Joan	16	4	25%



161

Offers Made in Middle Third

Offering to Receive







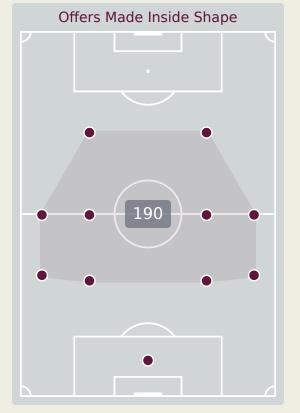


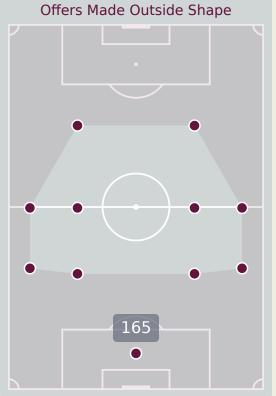
355
Total Offers Made











#	Player	Offers Made	Offers Received	% Made & Received
18	HONG Seongmin	20	11	55%
4	KANG Minwoo	5	1	20%
5	YOU Minjun	3	3	100%
7	YOON Doyong	20	5	25%
8	BACK Inwoo	27	10	37%
9	KIM Myeongjun	61	13	21.3%
10	JIN Taeho	36	15	41.7%
11	YANG Minhyeok	55	14	25.5%
12	BAE Seongho	26	11	42.3%
15	SEO Jeonghyeok	18	7	38.9%
16	LIM Hyunsub	29	8	27.6%
2	LEE Suro	22	10	45.5%
3	LEE Changwoo	15	5	33.3%
6	CHA Jehoon	15	3	20%
14	KIM Hyunmin	3	0	0%
20	KIM Yugeon	0	0	0%

73
Offers Made in Defensive Third

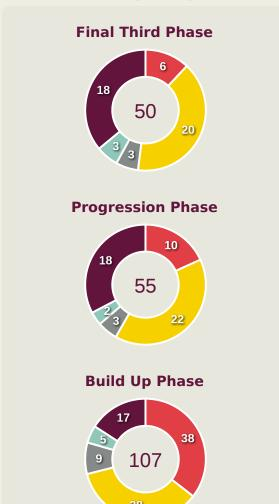
166

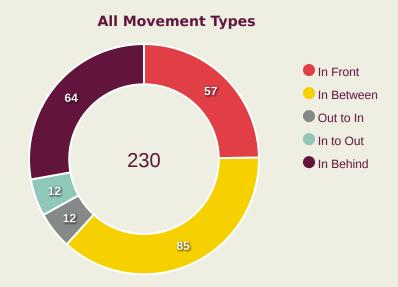
Offers Made in Middle Third

Movement to Receive



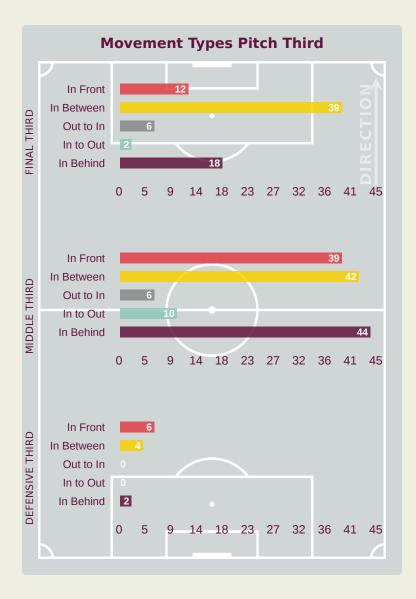
Movement Types by Phase





Top Ranked Players

Туре	Player	Movements
In Front	20 AMOUGOU Mathis	22
In Between	9 LAMBOURDE Mathis	21
Out to In	17 DIALLO Tidiane	5
In to Out	8 BOUABRE Saimon	4
In Behind	17 DIALLO Tidiane	13



Movement to Receive

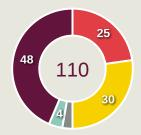
Korea Republic



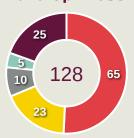
Movement Types by Phase

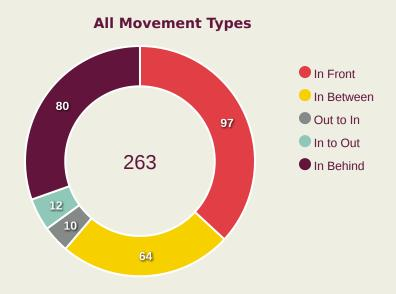


Progression Phase



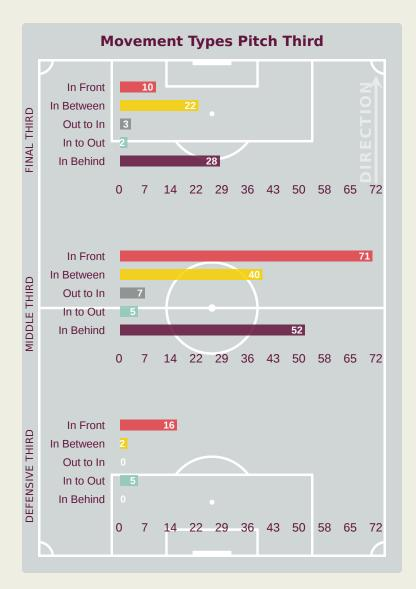
Build Up Phase





Top Ranked Players

Туре	Player	Movements
In Front	16 LIM Hyunsub	23
In Between	9 KIM Myeongjun	39
Out to In	11 YANG Minhyeok	5
In to Out	10 JIN Taeho	3
In Behind	11 YANG Minhyeok	19





OUT OF POSSESSION





Defensive Actions



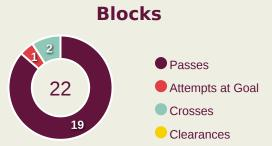


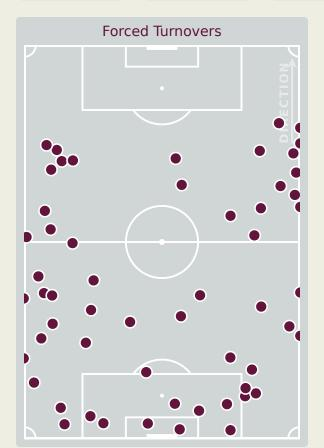


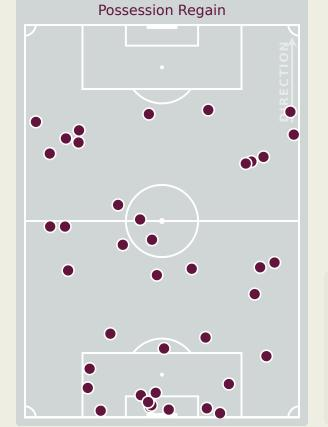














Most Possession Regains 9 NIFLORE Mathys GOALKEEPER

#	Player	Total Possession Regains
16	NIFLORE Mathys	9
2	TITI Yvann	2
4	MEUPIYOU Bastien	4
5	KAYI SANDA Joachim	3
8	BOUABRE Saimon	3
9	LAMBOURDE Mathis	1
10	BOUNEB Ismail	1
11	GOMIS Tidiam	1
13	SADI Aymen	5
17	DIALLO Tidiane	3
20	AMOUGOU Mathis	7
6	FERRO Nolan	1
7	ISSOUFOU Yanis	1
12	ZAGUE Yoram	
14	SYLLA Fode	1
19	TINCRES Joan	1

Defensive Actions











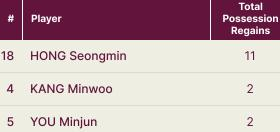


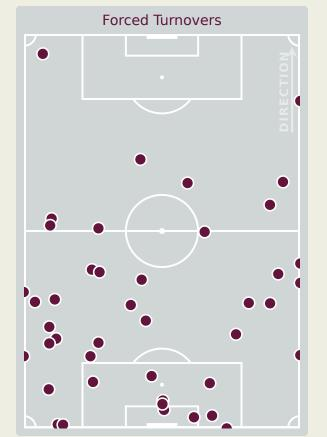


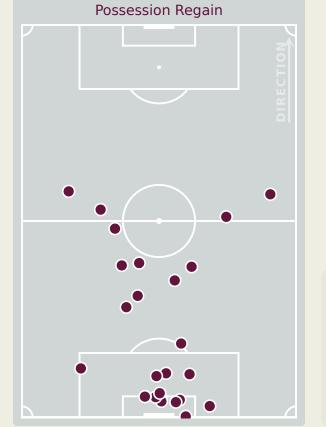


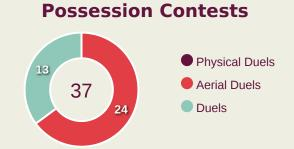
Crosses

Clearances









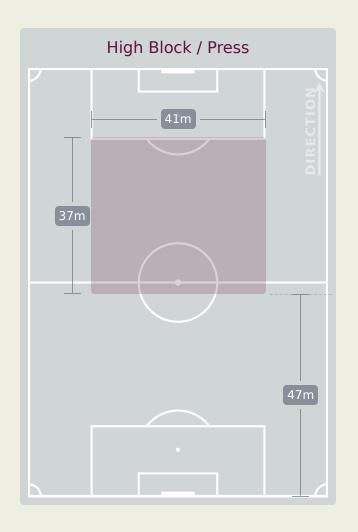
#	Player	Regains
18	HONG Seongmin	11
4	KANG Minwoo	2
5	YOU Minjun	2
7	YOON Doyong	1
8	BACK Inwoo	2
9	KIM Myeongjun	1
10	JIN Taeho	1
11	YANG Minhyeok	1
12	BAE Seongho	1
15	SEO Jeonghyeok	
16	LIM Hyunsub	1
2	LEE Suro	4
3	LEE Changwoo	1
6	CHA Jehoon	2
14	KIM Hyunmin	
20	KIM Yugeon	2

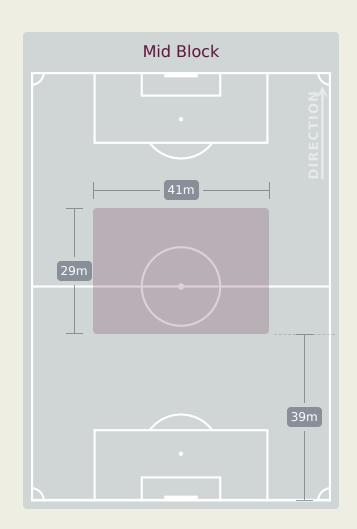
Most Possession Regains

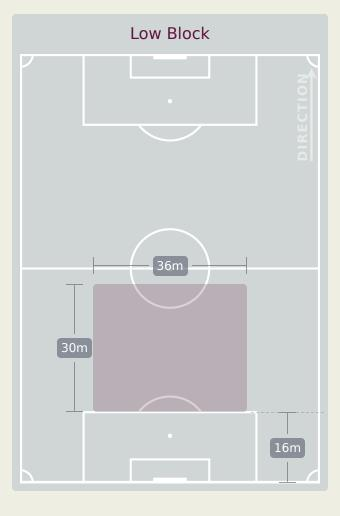
HONG Seongmin GOALKEEPER

Defensive Line Height & Team Length



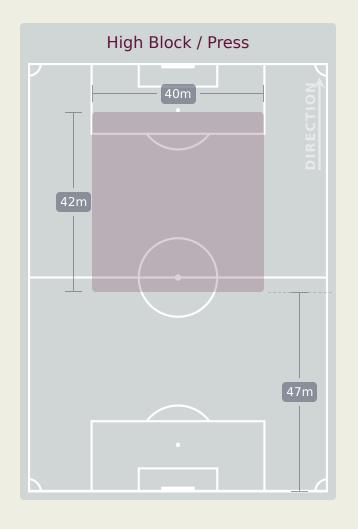


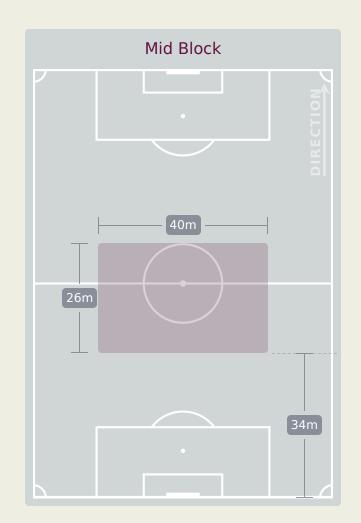


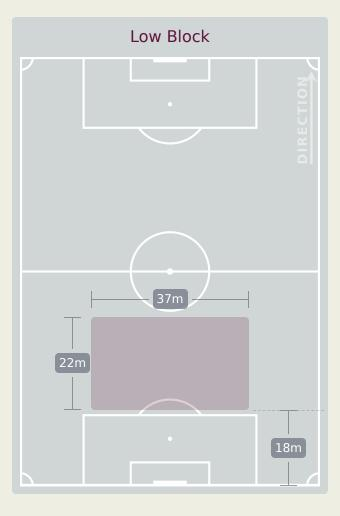


Defensive Line Height & Team Length









Defensive Pressure











Korea Republic







GOALKEEPING

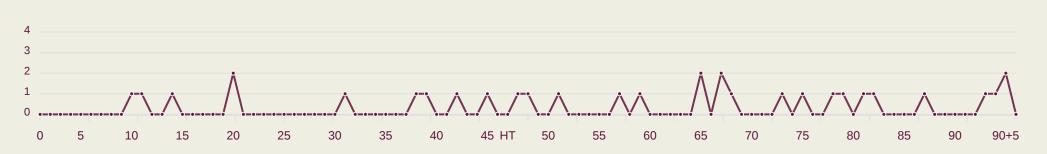




Goalkeeping Involvement



France GK Involvement Timeline







Korea Republic

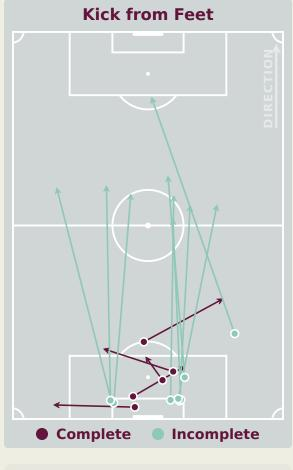
Korea Republic GK Involvement Timeline

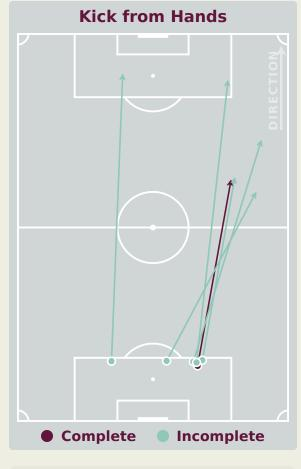


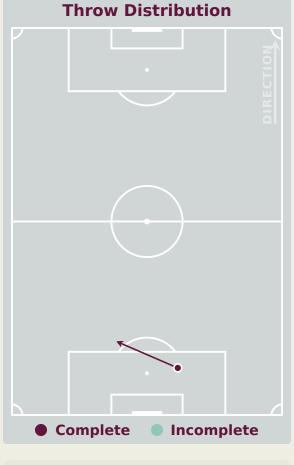


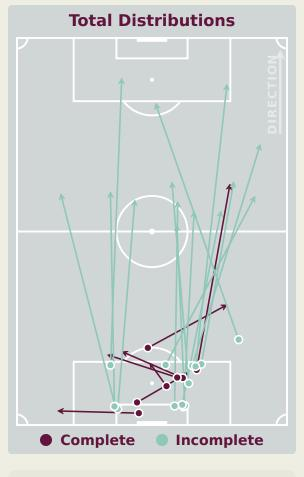
Goalkeeping Distribution















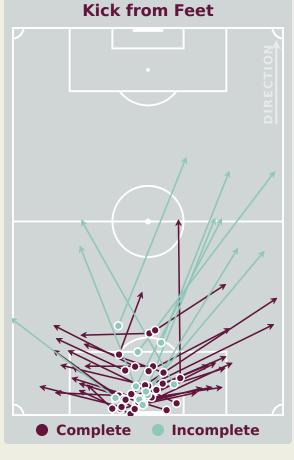


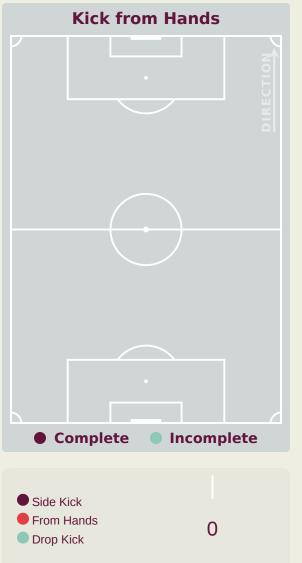


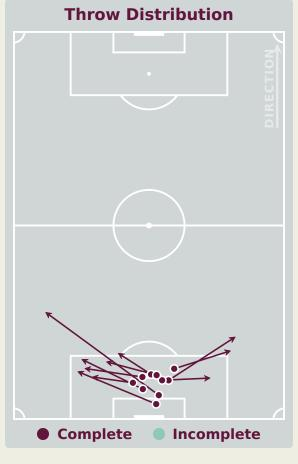
Goalkeeping Distribution

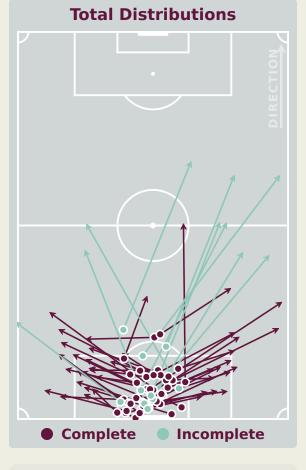















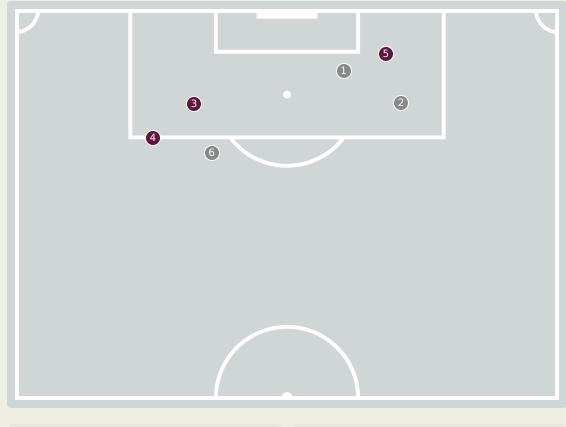




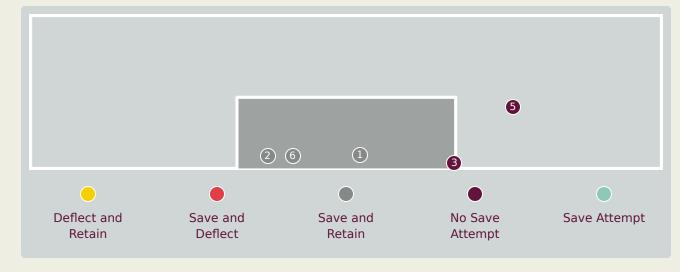


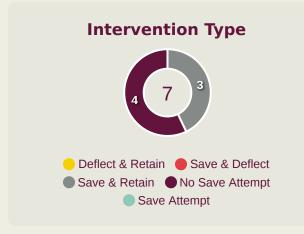
Goal Prevention

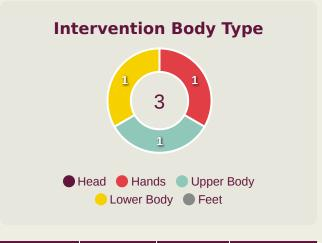










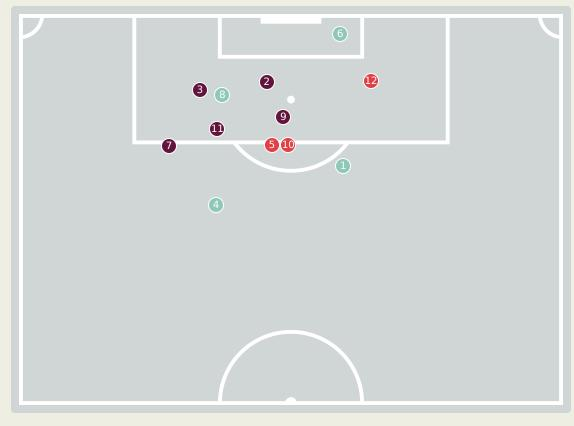


Total Attempts on Goal	Total Goal	Save &	Deflect &	Save &	Save	No Save
Faced	Interventions	Retain	Retain	Deflect	Attempt	Attempt
7	3	3	0	0	0	4

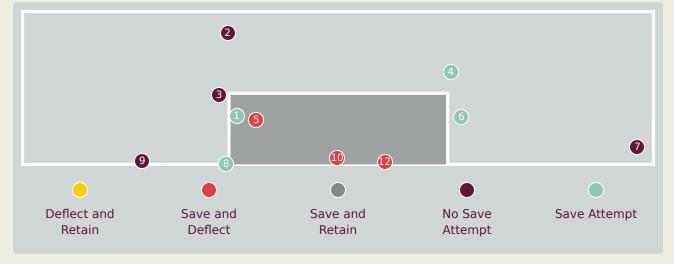
Goal Prevention

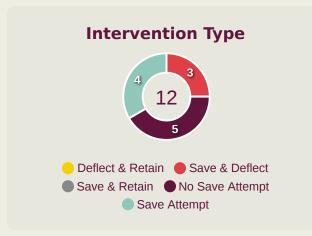













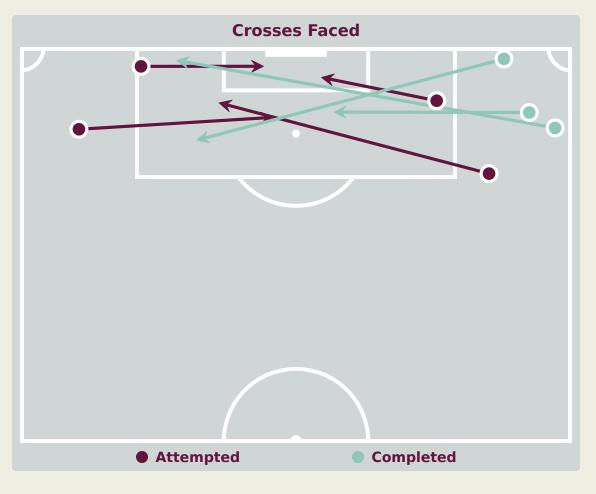


Total Attempts on Goal	Total Goal	Save &	Deflect &	Save &	Save	No Save
Faced	Interventions	Retain	Retain	Deflect	Attempt	Attempt
12	3	0	0	3	4	5

Aerial Control








Delivery Types Faced

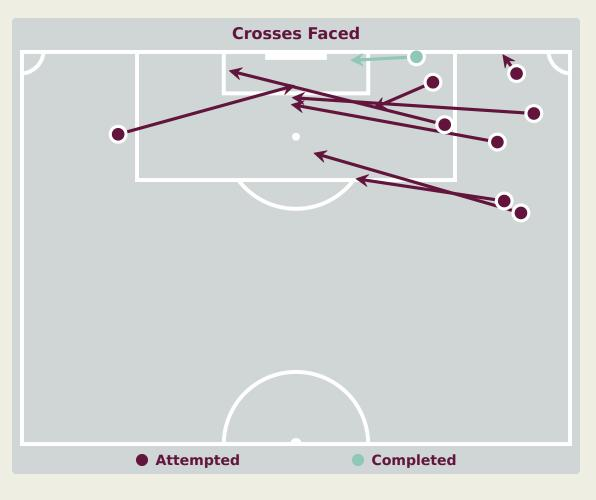
Total	In Swing	Out Swing	Driven	Lofted	Cutback	Push
14	5	3		3		3

Aerial Control









Delivery Types Faced

Total	In Swing	Out Swing	Driven	Lofted	Cutback	Push
15	1	8	1	1		4



SET PLAYS





Set Plays - Corners



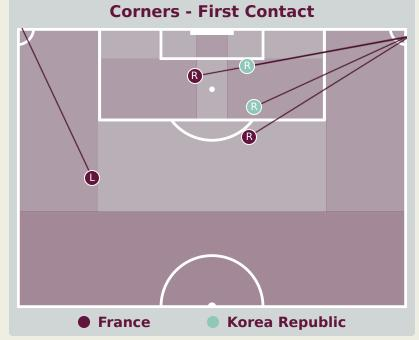












Delivery Type	From Left Side	From Right Side	Total
Direct to Area		3	3
Short	1		1
Edge of Penalty Area		1	1

Delivery Style	Total
Inswing	
Outswing	3
Driven	

Free Kicks								
Туре	Total							
Direct	13							
Direct (on target)								
Direct (off target)								
Indirect								

First Contacts on France Crosses





Top 5 Player First Contacts										
Player	Team	Total								
AMOUGOU Mathis	France	2								
TITI Yvann	France	1								
YOON Doyong	Korea Republic	1								
KIM Myeongjun	Korea Republic	1								

Set Plays - Corners



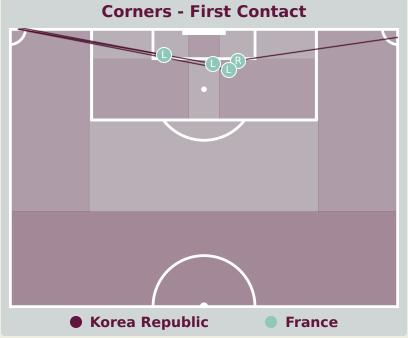






Indirect





Korea Republic



Delivery Type	From Left Side	From Right Side	Total
Direct to Area	3	1	4
Short			
Edge of Penalty Area			

Delivery Style	Total
Inswing	3
Outswing	1
Driven	

Туре	Total
Direct	18
Direct (on target)	
Direct (off target)	

Free Kicks

First Contacts on Korea Republic Crosses





Top 5 Player First Contacts										
Player	Team	Total								
NIFLORE Mathys	France	1								
MEUPIYOU Bastien	France	1								
SADI Aymen	France	1								
AMOUGOU Mathis	France	1								

INDIVIDUAL DATA IN POSSESSION





In Possession - Distributions



#	Player	Passes Attempted	Passes Completed	Pass Completion %	Switches of Play	Crosses Attempted	Crosses Completed	Line Breaks Attempted	Line Breaks Completed	Line Break Completion %	Ball Progressions	Take Ons	Step Ins	Attempts at Goal	Goals
16	NIFLORE Mathys	21	7	33%	0	0	0	12	1	8%	0	0	0	0	0
2	TITI Yvann	46	38	83%		1		11	7	63%	4	1	3	1	
4	MEUPIYOU Bastien	57	52	91%				7	3	42%	4	1	3		
5	KAYI SANDA Joachim	57	53	93%				13	9	69%					
8	BOUABRE Saimon	27	18	67%		1	1	8	5	62%	2	1	1	2	
9	LAMBOURDE Mathis	11	10	91%		2		3	2	66%				2	
10	BOUNEB Ismail	22	19	86%		5	2	7	5	71%	2	1	1	2	
11	GOMIS Tidiam	11	8	73%		4		2	2	100%	5	2	3		
13	SADI Aymen	28	22	79%				6	5	83%					
17	DIALLO Tidiane	17	10	59%		2		4	1	25%				1	
20	AMOUGOU Mathis	30	26	87%				11	7	63%	6		6	1	1
6	FERRO Nolan	4	2	50%				1							
7	ISSOUFOU Yanis	5	1	20%				1							
12	ZAGUE Yoram	2	2	100%				1	1	100%					
14	SYLLA Fode	4	3	75%											
19	TINCRES Joan	6	5	83%										3	

In Possession - Offers & Receptions



				Offer move	ement types			
# Player	Total Offers	In Front	In Between	Out to In	In to Out	In Behind	No Movement	Offers Received
16 NIFLORE Mathys	2						2	1
2 TITI Yvann	5						5	2
4 MEUPIYOU Bastien	1						1	1
5 KAYI SANDA Joachim	6	1					5	2
8 BOUABRE Saimon	33	10	7		4	3	9	7
9 LAMBOURDE Mathis	32	1	21			10		4
10 BOUNEB Ismail	36	8	11	2	4	6	5	9
11 GOMIS Tidiam	40	4	9	3	2	12	10	8
13 SADI Aymen	12	1				3	8	6
17 DIALLO Tidiane	43	7	10	5		13	8	13
20 AMOUGOU Mathis	51	22	14			2	13	12
6 FERRO Nolan	4	1	3					
7 ISSOUFOU Yanis	7				1	5	1	1
12 ZAGUE Yoram								
14 SYLLA Fode	10	2	5	1		1	1	3
19 TINCRES Joan	16		5	1	1	9		4

In Possession - Distributions





#	Player	Passes Attempted	Passes Completed	Pass Completion %	Switches of Play	Crosses Attempted	Crosses Completed	Line Breaks Attempted	Line Breaks Completed	Line Break Completion %	Ball Progressions	Take Ons	Step Ins	Attempts at Goal	Goals
18	HONG Seongmin	50	40	80%	0	0	0	12	3	25%	0	0	0	0	0
4	KANG Minwoo	51	44	86%				14	8	57%	14	2	12		
5	YOU Minjun	45	41	91%				8	6	75%	3		3		
7	YOON Doyong	11	9	82%		1		6	5	83%	5	2	3	1	
8	BACK Inwoo	14	11	79%		8	2	7	4	57%	5	5			
9	KIM Myeongjun	21	14	67%				7	5	71%	1		1	1	
10	JIN Taeho	30	25	83%				9	8	88%	1	1		1	
11	YANG Minhyeok	19	10	53%		2	1	3	2	66%	4	2	2	2	
12	BAE Seongho	27	21	78%				6	4	66%	1		1		
15	SEO Jeonghyeok	21	19	90%		1		7	5	71%	2	1	1		
16	LIM Hyunsub	18	15	83%				3	3	100%					
2	LEE Suro	27	25	93%				9	9	100%					
3	LEE Changwoo	17	13	76%		2		5	4	80%	1		1		
6	CHA Jehoon	20	18	90%				5	4	80%				1	
14	KIM Hyunmin	4	3	75%				1			4	2	2		
20	KIM Yugeon	20	18	90%				2	2	100%					

In Possession - Offers & Receptions





			Offer movement types										
#	Player	Total Offers	In Front	In Between	Out to In	In to Out	In Behind	No Movement	Offers Received				
18	HONG Seongmin	20						20	11				
4	KANG Minwoo	5	1					4	1				
5	YOU Minjun	3				1		2	3				
7	YOON Doyong	20	4				13	3	5				
8	BACK Inwoo	27	6	6		2	13		10				
9	KIM Myeongjun	61	3	39		2	15	2	13				
10	JIN Taeho	36	9	5	3	3	8	8	15				
11	YANG Minhyeok	55	3	5	5	3	19	20	14				
12	BAE Seongho	26	10	1			2	13	11				
15	SEO Jeonghyeok	18	6	2		1	4	5	7				
16	LIM Hyunsub	29	23	2				4	8				
2	LEE Suro	22	13		1		2	6	10				
3	LEE Changwoo	15	7	1	1		3	3	5				
6	CHA Jehoon	15	12	3					3				
14	KIM Hyunmin	3					1	2					
20	KIM Yugeon												

INDIVIDUAL DATA OUT OF POSSESSION





Out of Possession



#	Player	Tackles Made / Won	Blocks	Interceptions	Pressing Direct	Pressing Indirect	Duels Won - Aerial	Duels Won - Physical	Possession Contests won	Clearances	Loose Ball Receptions	Pushing On	Pushing On into Pressing	Possession Regains	Possession Interrupted
16	NIFLORE Mathys	0 / 0	0	0	0	0	0	0	0	0	3	0	0	9	0
2	TITI Yvann	5 / 0	5	2	4	13	1		1	1	3	36	9	2	5
4	MEUPIYOU Bastien	3 / 0	2	1	6	1	1		2	4	4	7	2	4	5
5	KAYI SANDA Joachim	4 / 0	1		7		1		1	5	1	14	1	3	6
8	BOUABRE Saimon	10 / 0			9	18					10	27	7	3	2
9	LAMBOURDE Mathis	3 / 0			5	30	1		1		2	19	14	1	
10	BOUNEB Ismail	2 / 0	2		2	8				2	3	9	2	1	3
11	GOMIS Tidiam	1 / 0	1		1	10	2		2		5	25	10	1	2
13	SADI Aymen	9 / 0	2	2	8	7	4		6	4	5	27	7	5	4
17	DIALLO Tidiane	2 / 0	2		5	27	1		2	1	7	32	16	3	
20	AMOUGOU Mathis	7 / 0	4		9	17			3	3	6	23	8	7	6
6	FERRO Nolan	2 / 0	1		3	8					1	10	4	1	
7	ISSOUFOU Yanis	3 / 0	1		4	4	2		2	1	2	15	5	1	2
12	ZAGUE Yoram	2 / 0			2	1				1	1	1	1		1
14	SYLLA Fode	3 / 0	1		2	3					1	7	2	1	2
19	TINCRES Joan	1 / 0		1	1	16					2	7	4	1	

Out of Possession





#	Player	Tackles Made / Won	Blocks	Interceptions	Pressing Direct	Pressing Indirect	Duels Won - Aerial	Duels Won - Physical	Possession Contests won	Clearances	Loose Ball Receptions	Pushing On	Pushing On into Pressing	Possession Regains	Possession Interrupted
18	HONG Seongmin	0 / 0	0	0	0	0	0	0	0	0	5	0	0	11	0
4	KANG Minwoo	2 / 0	2	3	4	1	1		2	5	5	4	1	2	6
5	YOU Minjun	2 / 0	2	1	2	2	3		3	2		2	1	2	2
7	YOON Doyong	2 / 0			7	5			1	1	1	7	1	1	1
8	BACK Inwoo	1/0	1		3	4	2		2		4	10	1	2	
9	KIM Myeongjun	2 / 0			3	9	1		2	3	6	11	5	1	1
10	JIN Taeho	9 / 0			6	4					5	2	1	1	1
11	YANG Minhyeok	2 / 0		3	6	11					3	13	8	1	
12	BAE Seongho	2 / 0	2	1	5	4			1	2	6	13	4	1	
15	SEO Jeonghyeok	1 / 0	1			3				1	2	10	2		
16	LIM Hyunsub	3 / 0		1	6	8					4	11	4	1	
2	LEE Suro	1 / 0			3	4	2		3	1	5	7	3	4	
3	LEE Changwoo		1		3	5				2	6	3	3	1	1
6	CHA Jehoon		1		2	3	1		2	3	8	4	1	2	2
14	KIM Hyunmin	1 / 0			1	1					1	1	1		
20	KIM Yugeon	2 / 0	2		3	1					2	1		2	1

INDIVIDUAL DATA PHYSICAL





Physical Data



#	Player	Total Distance (m)	Zone 1: 0-7 km/h (m)	Zone 2: 7-15 km/h (m)	Zone 3: 15-20 km/h (m)	Zone 4: 20-25 km/h (m)	Zone 5: 25+ km/h (m)	High Speed Runs (Zone 4)	Sprints (Zone 5)	Top Speed (km/h)
16	NIFLORE Mathys	3633.9	2972.9	615.2	27.6	18.2		3.0	2.0	21.5
2	TITI Yvann	8288.0	3686.5	3100.6	970.5	377.1	153.3	90.0	43.0	32.3
4	MEUPIYOU Bastien	8938.9	4081.5	3327.1	954.7	345.9	228.8	87.0	31.0	33.7
5	KAYI SANDA Joachim	8667.4	3816.3	3747.8	751.5	331.1	20.8	81.0	23.0	27.6
8	BOUABRE Saimon	8485.2	3109.8	3335.5	1283.0	610.9	146.8	97.0	43.0	29.0
9	LAMBOURDE Mathis	7212.0	2530.7	3234.6	866.2	403.9	177.4	77.0	34.0	31.3
10	BOUNEB Ismail	8323.8	2161.7	4501.5	1182.8	420.4	58.3	104.0	30.0	29.0
11	GOMIS Tidiam	6698.0	3083.1	2308.8	657.1	393.8	254.5	71.0	39.0	32.0
13	SADI Aymen	9456.7	3677.7	3952.0	1107.4	503.1	216.6	101.0	43.0	30.0
17	DIALLO Tidiane	10589.7	3635.5	4704.0	1346.0	653.4	251.0	114.0	50.0	34.6
20	AMOUGOU Mathis	10312.7	3479.5	4480.9	1464.4	712.6	175.3	124.0	48.0	31.1
6	FERRO Nolan	2567.0	617.1	1362.3	346.0	226.9	14.6	31.0	12.0	28.8
7	ISSOUFOU Yanis	3519.3	1164.5	1271.2	508.5	390.6	184.8	50.0	28.0	30.8
12	ZAGUE Yoram	791.0	258.0	427.3	77.7	28.0		12.0	2.0	25.6
14	SYLLA Fode	3605.3	1028.9	1539.5	712.4	262.5	62.0	57.0	19.0	32.3
19	TINCRES Joan	3274.2	1148.3	1267.1	420.7	382.1	56.3	41.0	25.0	28.8

Physical Data





#	Player	Total Distance (m)	Zone 1: 0-7 km/h (m)	Zone 2: 7-15 km/h (m)	Zone 3: 15-20 km/h (m)	Zone 4: 20-25 km/h (m)	Zone 5: 25+ km/h (m)	High Speed Runs (Zone 4)	Sprints (Zone 5)	Top Speed (km/h)
18	HONG Seongmin	4124.2	3152.5	811.6	136.5	23.1		16.0	2.0	23.9
4	KANG Minwoo	9096.9	4161.8	3658.8	821.5	297.5	157.4	72.0	27.0	33.9
5	YOU Minjun	7278.0	2737.3	3375.5	826.1	284.6	53.9	66.0	24.0	31.4
7	YOON Doyong	8315.9	2969.6	3128.5	1308.9	735.1	174.6	116.0	53.0	30.1
8	BACK Inwoo	11461.0	3311.1	5586.1	1666.4	673.9	223.5	139.0	50.0	31.1
9	KIM Myeongjun	11144.2	3533.8	5471.8	1622.6	453.6	62.4	132.0	41.0	28.5
10	JIN Taeho	10742.2	3280.7	4956.5	1770.3	644.5	90.2	153.0	45.0	28.7
11	YANG Minhyeok	10484.0	3913.7	4435.8	1316.8	616.5	201.3	110.0	51.0	29.9
12	BAE Seongho	6811.4	2343.8	2937.7	747.9	581.0	200.9	68.0	37.0	31.0
15	SEO Jeonghyeok	4616.6	1680.9	2019.3	510.1	320.4	85.9	44.0	25.0	29.6
16	LIM Hyunsub	7351.5	2082.7	4046.3	871.9	302.9	47.8	80.0	19.0	28.7
2	LEE Suro	5686.5	2133.0	2419.0	688.1	346.3	100.1	60.0	29.0	30.2
3	LEE Changwoo	3978.1	1203.0	1742.4	637.3	241.1	154.4	58.0	23.0	29.6
6	CHA Jehoon	4190.5	1161.2	2009.3	793.7	207.8	18.4	62.0	14.0	28.0
14	KIM Hyunmin	2595.1	903.9	1198.7	288.3	172.6	31.4	26.0	14.0	28.6
20	KIM Yugeon	2786.9	1053.5	1065.7	382.6	212.4	73.0	33.0	15.0	29.9



