







Ecuador 1 - 3 Brazil

Round of 16 - Match 37 20 November 2023 15:30 Kick Off Manahan Stadium

POST MATCH SUMMARY REPORT

Match Summary - Teams



Ecuador

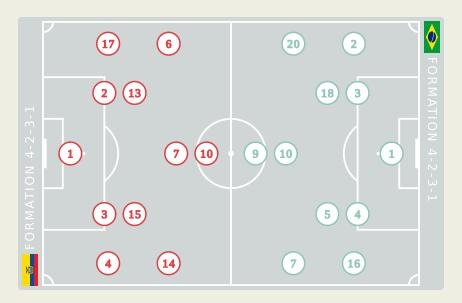
STARTING

- 1 GK LOOR Cristhian
- 2 DF COLLAHUAZO Jair
- 3 DF DAVIS Ivis
- 4 DF POLO Jesus + 82'
- 6 DF RUIZ Elkin 98'
- 7 FW ARROYO Keny 488'
- 10 FW BERMUDEZ Michael (C) 45+4'
- 13 MF TROYA Rooney + 88'
- 14 FW SANCHEZ Isaac
- 15 MF RODRIGUEZ Juan
- 2 17 DF CAICEDO Yorkaeff + 72'

SUBSTITUTES

- 12 GK BAO Ariel
- 20 GK MENDEZ Josue
-) 5 MF REYES Jairo
- 8 MF DE JESUS Geremy 172'
- 9 FW ZAMBRANO Erick
- 11 FW OBANDO Allen ** 88*
- 16 FW VASQUEZ Yandri * 88'
- 2 18 DF DEMERA Snaider
- 2 19 DF GOMEZ Anibal





Distribution in the Final Third





STARTING

(2)

- PHILLIPE GABRIEL GK 1
 - PEDRO LIMA DF 2
 - (C) VITOR REIS DF 3
 - DA MATA DF 4
- **↓ 45'** GUILHERME BATISTA MF 5
 - **♣82'** RAYAN FW 7
 - **↓ 65'** KAUA ELIAS FW 9 ⊗
 - DUDU MF 10
 - JOAO HENRIQUE DF 16
 - SIDNEY MF 18
- **♣ 82' ⊙ 71' ⊙ 14'** ESTEVAO FW 20

SUBSTITUTES

- MATHEUS CORREA GK 12
 - PEDRO COBRA GK 21
 - SOUZA DF 6
 - LUCAS CAMILO MF 8
- EUCAS CAMILO IMI U
- 99' 1 82' LORRAN FW 11 (
 - VITOR GABRIEL DF 13 (
 - JOAO VICTOR DF 14
- 61' 145' MATHEUS FERREIRA MF 15
 - 82' RIQUELME FILLIPI FW 17
 - 90' ↑ 65' LUIGHI FW 19 ②

Match Summary - Key Statistics







Possession

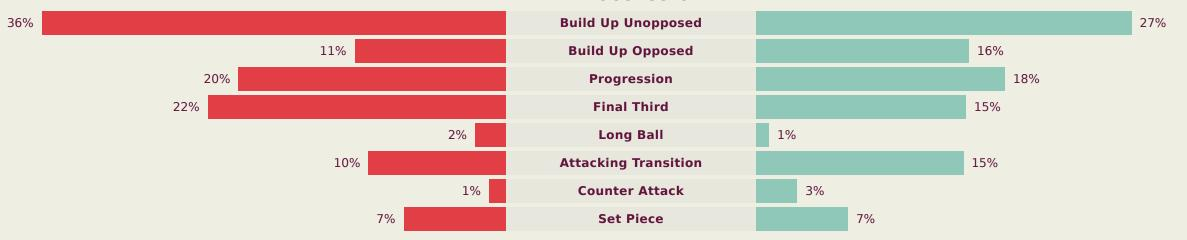
Total	47.7%	11.7%	40.5%		Total			
1			3					
15 (2)	Attemp	ots at Goal (On Target)			20 (11)			
443 (371)	Total	Passes (Complete)			350 (297)			
84 %	Pa	ss Completion %			85 %			
80	Com	pleted Line Breaks			94			
12	Def	ensive Line Breaks			11			
130	Recept	ions in the Final Third			98			
27		Crosses			20			
15	E	Ball Progressions			25			
204 (63)	Defensive Press	ures Applied (Direct Pressure	es)		188 (39)			
54	F	Forced Turnovers						
67			68					
100 km	Tota		108.2 km					
6 km	Zone 4 - Low		5.7 km					



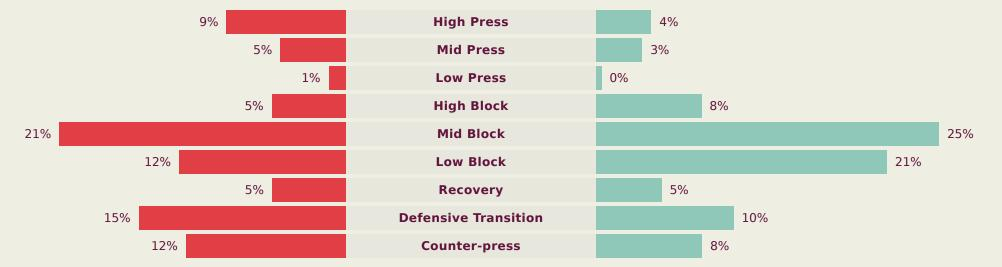
Phases of Play



IN POSSESSION



OUT OF POSSESSION





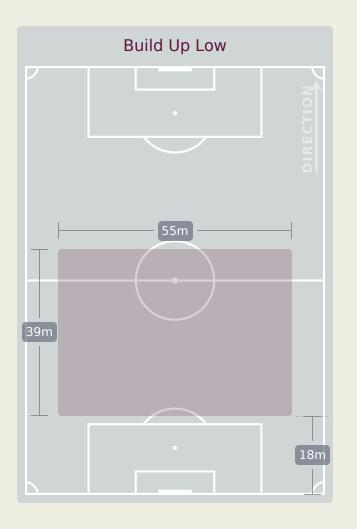
IN POSSESSION

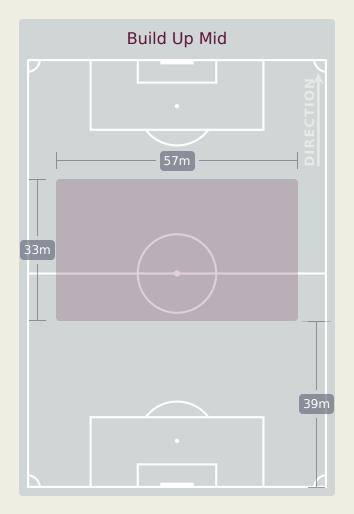


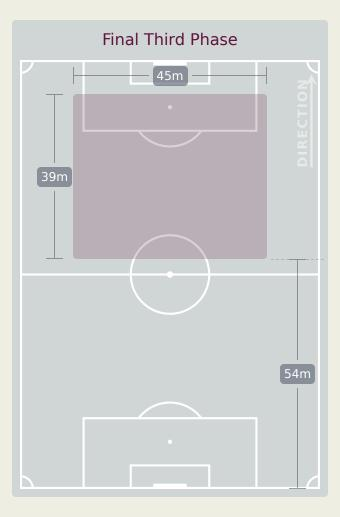


In Possession Line Height & Team Length



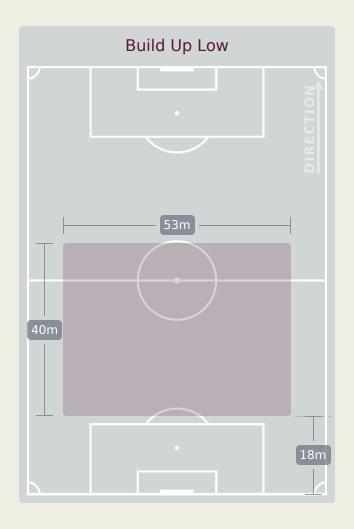


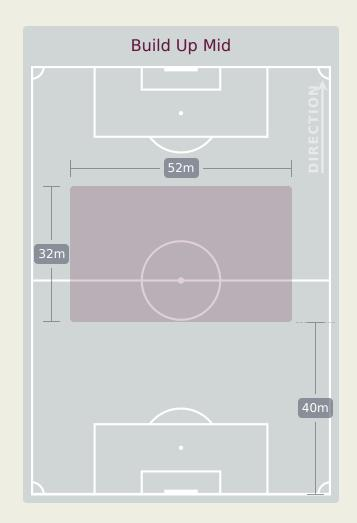


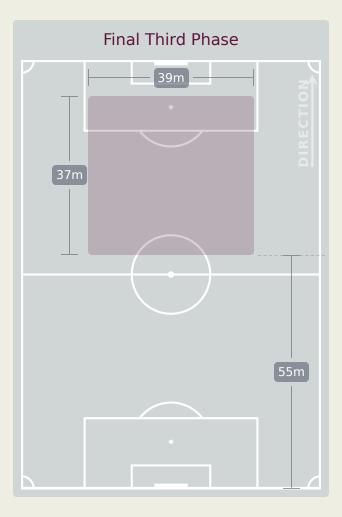


In Possession Line Height & Team Length

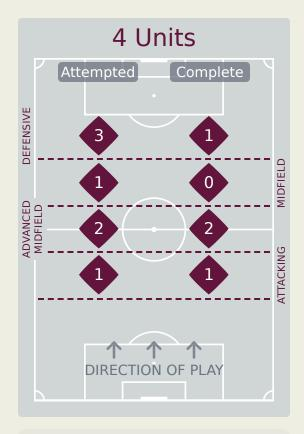












Attempted Line Breaks 7
Inside Shape 4
Outside Shape 3

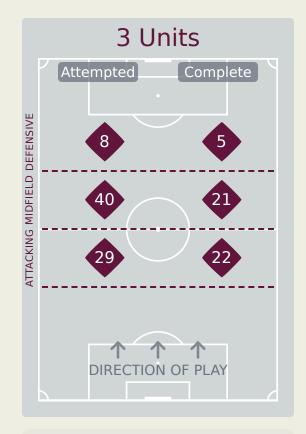
Attempted Line Breaks

118

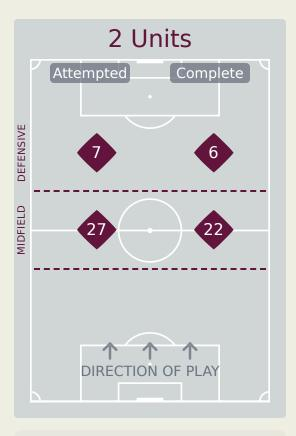






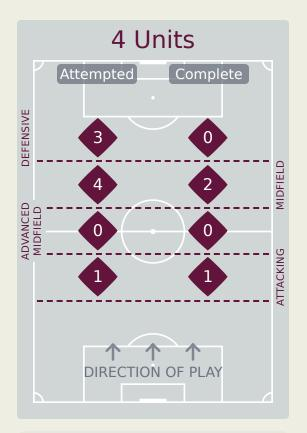


Attempted Line Breaks	77
Inside Shape	45
Outside Shape	32




Attempted Line Breaks	34
Inside Shape	14
Outside Shape	20





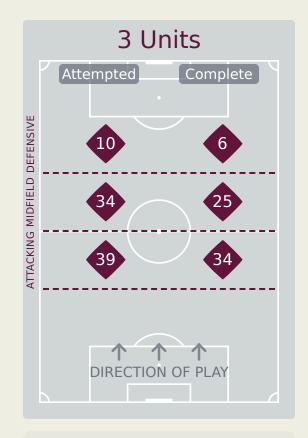
Attempted Line Breaks 8
Inside Shape 6
Outside Shape 2

Attempted Line Breaks 123

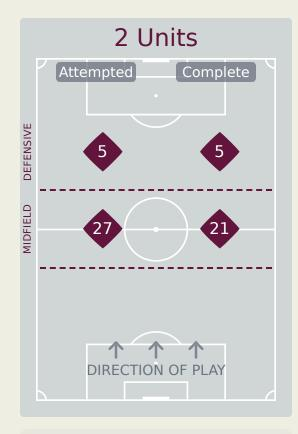








Attempted Line Breaks	83
Inside Shape	41
Outside Shape	42



Attempted Line Breaks	32
Inside Shape	12
Outside Shape	20





		<u> </u>				4 U	nits			3 Units		2 L	Inits		Direction		Di	stribution 1	Гуре
#	Player	Line Breaks Attempted	Line Breaks Completed	Line Break Completion %	Attacking Line	Attacking Midfield Line	Midfield Line	Defensive Line	Attacking Line	Midfield Line	Defensive Line	Midfield Line	Defensive Line	Through	Around	Over	Pass	Cross	Ball Progression
1	LOOR Cristhian	12	7	58%		1			5	6					1	11	12		
2	COLLAHUAZO Jair	12	6	50%	1		1		1	6		3		1	2	9	12		
3	DAVIS Ivis	15	11	73%		1			6	4		4		4	6	5	15		
4	POLO Jesus	18	9	50%					6	8	1	3		1	9	8	17	1	
6	RUIZ Elkin	6	4	66%					1	2	1	1	1	1	4	1	6		
7	ARROYO Keny	10	7	70%				1	1	1	2	2	3	3	5	2	9		1
10	BERMUDEZ Michael	2	2	100%				1			1				2		2		
13	TROYA Rooney	5	4	80%						1	1	2	1	2	2	1	5		
14	SANCHEZ Isaac	13	10	76%					2	3	2	4	2	2	6	5	12	1	
15	RODRIGUEZ Juan	14	12	85%				1	6	3		4		4	6	4	13		1
17	CAICEDO Yorkaeff	5	3	60%						3		2		1	2	2	5		
8	DE JESUS Geremy	6	5	83%					1	3		2		1	3	2	6		
11	OBANDO Allen																		
16	VASQUEZ Yandri																		
21	SANCHEZ Santiago																		



						4 Uı	nits			3 Units		2 U	nits		Direction		Di	stribution [•]	Туре
#	Player	Line Breaks Attempted	Line Breaks Completed	Line Break Completion %	Attacking Line	Attacking Midfield Line	Midfield Line	Defensive Line	Attacking Line	Midfield Line	Defensive Line	Midfield Line	Defensive Line	Through	Around	Over	Pass	Cross	Ball Progression
1	PHILLIPE GABRIEL	8	4	50%	0	0	0	0	4	3	0	1	0	0	0	8	8	0	0
2	PEDRO LIMA	21	15	71%	1				5	6	2	6	1	3	13	5	18		3
3	VITOR REIS	15	13	86%					8	1	1	5		3	10	2	14		1
4	DA MATA	14	14	100%					7	4		3		4	8	2	14		
5	GUILHERME BATISTA	7	6	85%				1	3	1		2		3	2	2	7		
7	RAYAN	7	5	71%			1	1		3	1	1		4	2	1	7		
9	KAUA ELIAS	3	2	66%						2	1			1	2		1		2
10	DUDU	3	3	100%			1			1			1	2	1		2		1
16	JOAO HENRIQUE	18	13	72%			1	1	7	3	3	2	1	2	5	11	16	2	
18	SIDNEY	13	10	76%					3	5		5		3	7	3	13		
20	ESTEVAO	9	5	55%			1			3	2	2	1	4	2	3	7	1	1
11	LORRAN	1	1	100%									1		1		1		
15	MATHEUS FERREIRA	4	3	75%					2	2				3	1		3		1
17	RIQUELME FILLIPI																		
19	LUIGHI																		

Passing Networks





#	Passes From ↓ to →	LOOR Cristhian	COLLAHUAZO Jair	DAVIS Ivis	POLO Jesus	RUIZ Elkin	ARROYO Keny	BERMUDEZ Michael	TROYA Rooney	SANCHEZ Isaac	RODRIGUEZ Juan	CAICEDO Yorkaeff	DE JESUS Geremy	OBANDO Allen	VASQUEZ Yandri	SANCHEZ Santiago
1	LOOR Cristhian		6	11	3		1	1	1	1	5		1			
2	COLLAHUAZO Jair	5		6	1	1	2	1	1	3	6	2	1	1		
3	DAVIS Ivis	5	6		12		3	1	3	4	4		3			
4	POLO Jesus	1	2	8		0	5	1	2	5	3	1	1			
6	RUIZ Elkin		2	1	0		4	1	7		1	3	1			
7	ARROYO Keny		2		7	5		2	7	10	3	1				
10	BERMUDEZ Michael					4	5		2	1	4	1	2			
13	TROYA Rooney	2	4	2	1	8	4	1		3	8	2				
14	SANCHEZ Isaac			1	4		14	3	3		2		1			2
15	RODRIGUEZ Juan	3	5	8	7	4	3	2	2	4		8	1			1
17	CAICEDO Yorkaeff		4			3			4		3		0			
8	DE JESUS Geremy				2	1	1	2		1	2	0		0	1	2
11	OBANDO Allen		1								1				1	0
16	VASQUEZ Yandri															0
21	SANCHEZ Santiago									1			1		1	

Top 5 Player to Player Passers								
Player	Passed To	% of Total Team Passes						
SANCHEZ Isaac	ARROYO Keny	4%						
DAVIS Ivis	POLO Jesus	3.4%						
LOOR Cristhian	DAVIS Ivis	3.1%						
ARROYO Keny	SANCHEZ Isaac	2.8%						
POLO Jesus	DAVIS Ivis	2.3%						

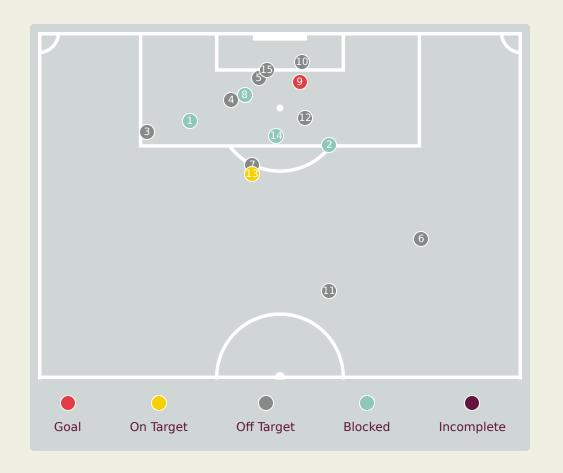
Passing Networks

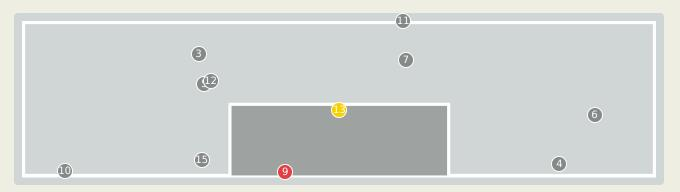


#	Passes From ↓ to →	PHILLIPE GABRIEL	PEDRO LIMA	VITOR REIS	DA MATA	GUILHERME BATISTA	RAYAN	KAUA ELIAS	DUDU	JOAO HENRIQUE	SIDNEY	ESTEVAO	LORRAN	MATHEUS FERREIRA	RIQUELME FILLIPI	LUIGHI
1	PHILLIPE GABRIEL		1	8	8		1	1						1		
2	PEDRO LIMA	6		4	4	1		1	2		4	7		1		1
3	VITOR REIS	1	15		6	2				2	2	5		2		
4	DA MATA	2	2	9		5	4	1	3	10	2			3		
5	GUILHERME BATISTA	1	1		6		1	1	2	4		1				
7	RAYAN			1		0		3	2	2	1	3		1		2
9	KAUA ELIAS			1			2		3	0	1	1				
10	DUDU		1	3		1	1	1		4	1	3		1	1	
16	JOAO HENRIQUE			1	6	4	8	3	1		0	0		2		1
18	SIDNEY		7	2	4	2	2	1	3	2		6		1		
20	ESTEVAO		5	1			1	1	1	3	7		0	1		1
11	LORRAN		2									0		0		1
15	MATHEUS FERREIRA	1	4	3	1				2	3	1				1	
17	RIQUELME FILLIPI								1					0		0
19	LUIGHI						1					1	1		0	

Top 5 Player to Player Passers									
Player	Passed To	% of Total Team Passes							
VITOR REIS	PEDRO LIMA	5.3%							
DA MATA	JOAO HENRIQUE	3.5%							
DA MATA	VITOR REIS	3.2%							
PHILLIPE GABRIEL	DA MATA	2.8%							
PHILLIPE GABRIEL	VITOR REIS	2.8%							





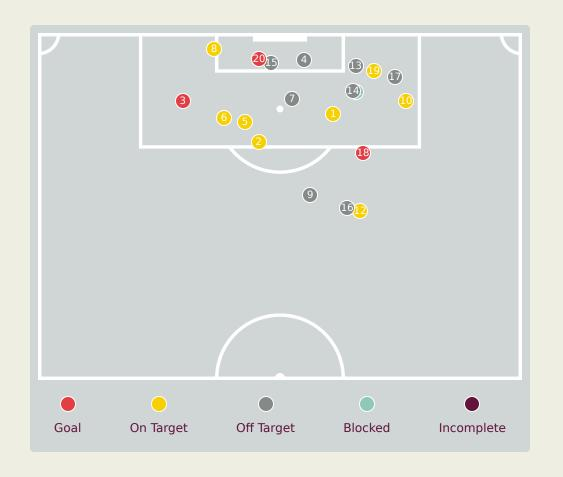


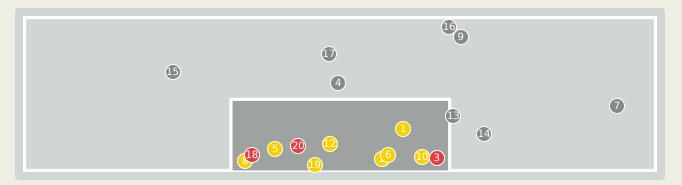
Key	Outcome	Shots
•	Goals	1
•	On Target	1
•	Off Target	9
	Blocked	4
•	Incomplete	0



Time	Player	Outcome	Body Part	Delivery Type
8	6 RUIZ Elkin	Incomplete - Blocked	Left Foot	Pass
16	14 SANCHEZ Isaac	Incomplete - Blocked	Right Foot	Pass
19	17 CAICEDO Yorkaeff	Off Target	Left Foot	Ball Progression
20	6 RUIZ Elkin	Deflected Off Target - Defensive Event	Left Foot	Pass
21	10 BERMUDEZ Michael	Off Target	Right Foot	Loose Ball
23	4 POLO Jesus	Off Target	Right Foot	Pass
45	2 COLLAHUAZO Jair	Off Target	Left Foot	Loose Ball
48	17 CAICEDO Yorkaeff	Incomplete - Blocked	Left Foot	Pass
48	10 BERMUDEZ Michael	On Target - Goal	Right Foot	Loose Ball
48	10 BERMUDEZ Michael	Off Target	Right Foot	Cross
61	7 ARROYO Keny	Off Target	Left Foot	Freekick
65	6 RUIZ Elkin	Off Target	Left Foot	Loose Ball
71	10 BERMUDEZ Michael	On Target - Saved	Right Foot	Pass
87	16 VASQUEZ Yandri	Incomplete - Blocked	Right Foot	Pass
94	2 COLLAHUAZO Jair	Deflected Off Target - Defensive Event	Right Foot	Pass







Key	Outcome	Shots
•	Goals	3
•	On Target	8
•	Off Target	8
	Blocked	1
•	Incomplete	0



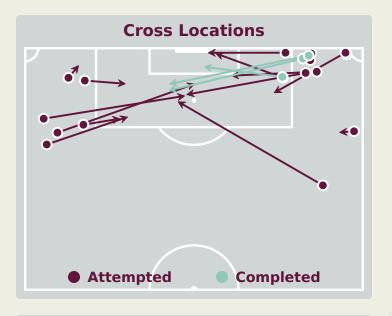
Time	Player	Outcome	Body Part	Delivery Type
11	9 KAUA ELIAS	On Target	Head	Cross
12	10 DUDU	On Target - Saved	Left Foot	Pass
13	20 ESTEVAO	On Target - Goal	Left Foot	Pass
26	3 VITOR REIS	Off Target	Head	Corner
32	20 ESTEVAO	On Target - Saved	Left Foot	Cross
34	7 RAYAN	On Target	Right Foot	Other
34	9 KAUA ELIAS	Off Target	Right Foot	Cross
38	20 ESTEVAO	Deflected On Target - Saved	Left Foot	Other
39	2 PEDRO LIMA	Off Target	Right Foot	Loose Ball
40	2 PEDRO LIMA	On Target - Saved	Right Foot	Ball Progression
41	10 DUDU	Incomplete - Blocked	Right Foot	Pass
44	2 PEDRO LIMA	On Target - Saved	Right Foot	Ball Progression
52	20 ESTEVAO	Off Target	Right Foot	Pass
57	2 PEDRO LIMA	Deflected Off Target - Defensive Event	Right Foot	Loose Ball
63	7 RAYAN	Deflected Off Target - Defensive Event	Head	Corner
65	2 PEDRO LIMA	Off Target	Right Foot	Pass
66	19 LUIGHI	Off Target	Right Foot	Pass

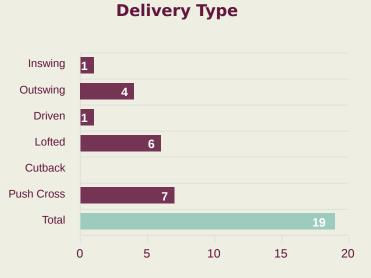


Time	Player	Outcome	Body Part	Delivery Type
70	20 ESTEVAO	Deflected On Target - Goal	Left Foot	Freekick
84	17 RIQUELME FILLIPI	On Target - Saved	Right Foot	Other
89	19 LUIGHI	On Target - Goal	Right Foot	Cross

Crosses (Open Play)







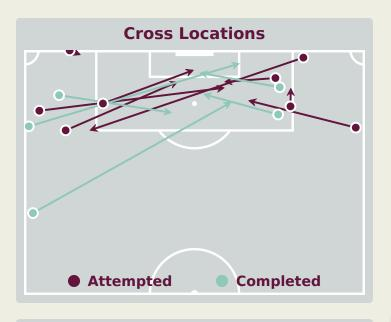


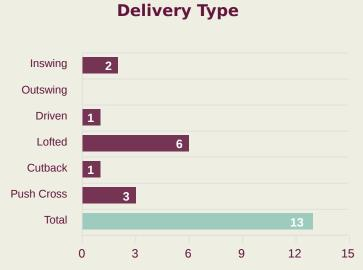


#	Player	Inswing	Outswing	Drivon	Lofted	Cuthack	Push	Total
								Attempted
1	LOOR Cristhian							
2	COLLAHUAZO Jair							
3	DAVIS Ivis							
4	POLO Jesus		1		1			2
6	RUIZ Elkin				2		1	3
7	ARROYO Keny		2	1	2		1	6
10	BERMUDEZ Michael						1	1
13	TROYA Rooney				1			1
14	SANCHEZ Isaac						3	3
15	RODRIGUEZ Juan							
17	CAICEDO Yorkaeff							
8	DE JESUS Geremy	1						1
11	OBANDO Allen							
16	VASQUEZ Yandri							
21	SANCHEZ Santiago		1				1	2

Crosses (Open Play)











#	Player	Incluing	Outswing	Drivon	Lefted	Cuthook	Push	Total
#	Player	mswing	Outswing	Dilveii	Loitea	Culback	Cross	Attempted
1	PHILLIPE GABRIEL							
2	PEDRO LIMA			1	1			2
3	VITOR REIS							
4	DA MATA							
5	GUILHERME BATISTA							
7	RAYAN				1		1	2
9	KAUA ELIAS	1			1			2
10	DUDU				1			1
16	JOAO HENRIQUE				2		1	3
18	SIDNEY						1	1
20	ESTEVAO	1				1		2
11	LORRAN							
15	MATHEUS FERREIRA							
17	RIQUELME FILLIPI							
19	LUIGHI							

Offering to Receive



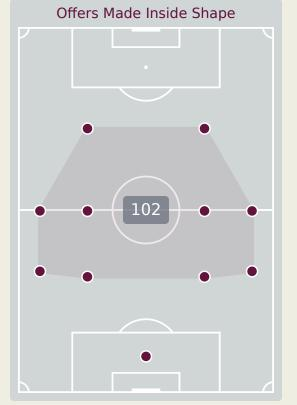


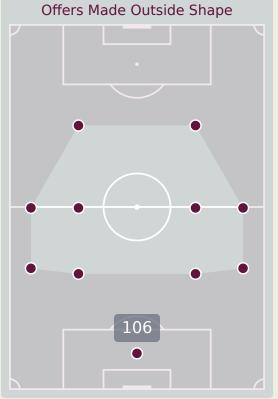












#	Player	Offers Made	Offers Received	% Made & Received
1	LOOR Cristhian	4	1	25%
2	COLLAHUAZO Jair	4	1	25%
3	DAVIS Ivis	0	0	0%
4	POLO Jesus	3	2	66.7%
6	RUIZ Elkin	35	11	31.4%
7	ARROYO Keny	48	13	27.1%
10	BERMUDEZ Michael	33	11	33.3%
13	TROYA Rooney	36	9	25%
14	SANCHEZ Isaac	4	2	50%
15	RODRIGUEZ Juan	18	9	50%
17	CAICEDO Yorkaeff	6	3	50%
8	DE JESUS Geremy	5	3	60%
11	OBANDO Allen	2	1	50%
16	VASQUEZ Yandri	4	1	25%
21	SANCHEZ Santiago	6	4	66.7%

25
Offers Made in Defensive Third

72

Offers Made in Middle Third

Offering to Receive

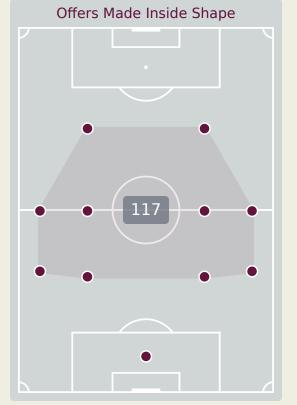


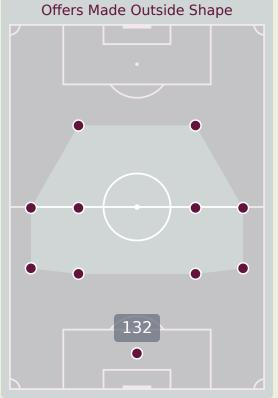












#	Player	Offers Made	Offers Received	% Made & Received
1	PHILLIPE GABRIEL	3	1	33.3%
2	PEDRO LIMA	16	9	56.2%
3	VITOR REIS	20	9	45%
4	DA MATA	4	2	50%
5	GUILHERME BATISTA	3	1	33.3%
7	RAYAN	15	6	40%
9	KAUA ELIAS	32	8	25%
10	DUDU	51	12	23.5%
16	JOAO HENRIQUE	31	14	45.2%
18	SIDNEY	15	5	33.3%
20	ESTEVAO	40	18	45%
11	LORRAN	0	0	0%
15	MATHEUS FERREIRA	2	1	50%
17	RIQUELME FILLIPI	1	0	0%
19	LUIGHI	16	6	37.5%

39
Offers Made in Defensive Third

88

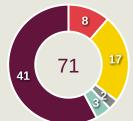
Offers Made in Middle Third

Movement to Receive



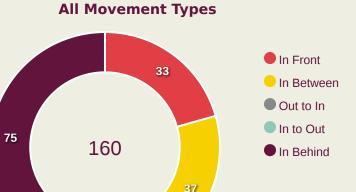
Movement Types by Phase





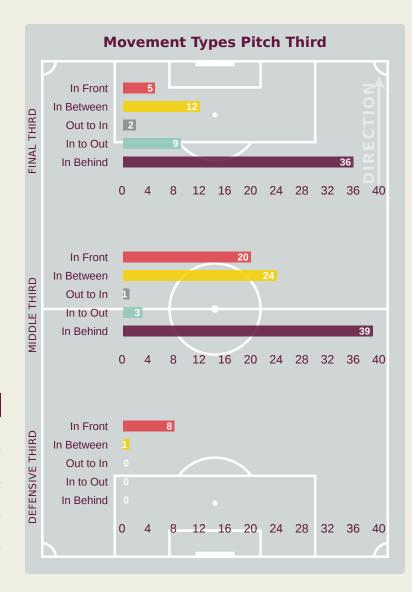
Build Up Phase





Top Ranked Players

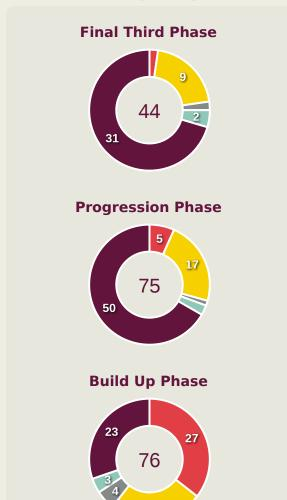
Туре	Player	Movements
In Front	15 RODRIGUEZ Juan	12
In Between	13 TROYA Rooney	10
Out to In	13 TROYA Rooney	2
In to Out	13 TROYA Rooney	5
In Behind	6 RUIZ Elkin	20



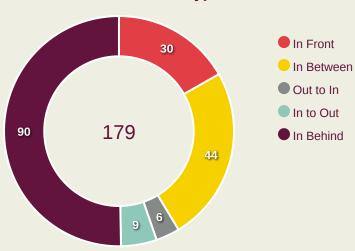
Movement to Receive



Movement Types by Phase

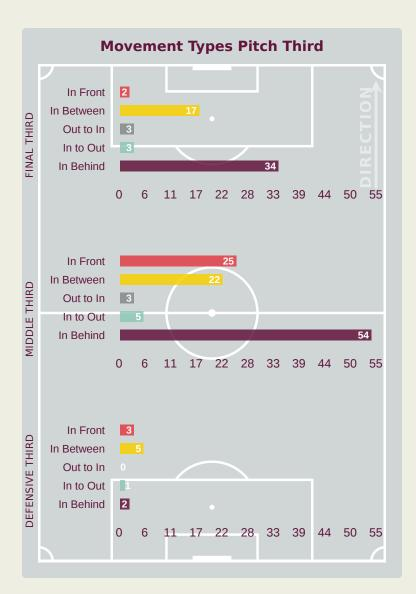






Top Ranked Players

Туре	Player	Movements
In Front	18 SIDNEY	10
In Between	10 DUDU	18
Out to In	10 DUDU	3
In to Out	10 DUDU	6
In Behind	9 KAUA ELIAS	24





OUT OF POSSESSION PROPERTY OF THE POSSESSION PRO





Defensive Actions



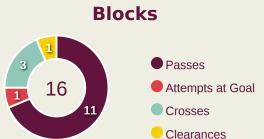


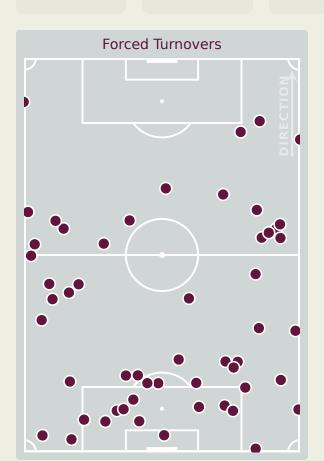


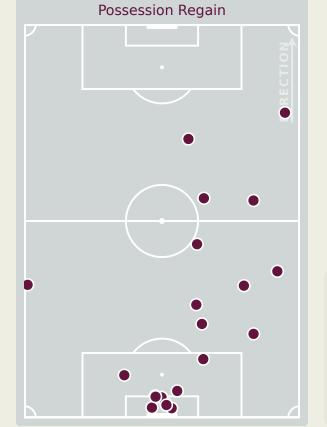


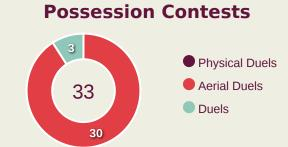














#	Player	Total Possession Regains
1	LOOR Cristhian	8
2	COLLAHUAZO Jair	1
3	DAVIS Ivis	2
4	POLO Jesus	3
6	RUIZ Elkin	
7	ARROYO Keny	4
10	BERMUDEZ Michael	
13	TROYA Rooney	
14	SANCHEZ Isaac	5
15	RODRIGUEZ Juan	1
17	CAICEDO Yorkaeff	1
8	DE JESUS Geremy	
11	OBANDO Allen	
16	VASQUEZ Yandri	
21	SANCHEZ Santiago	

Defensive Actions



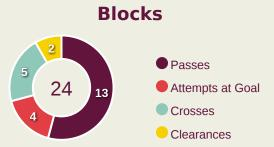


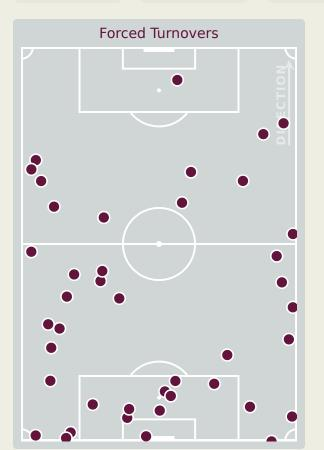


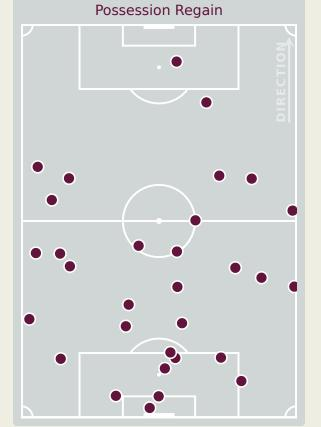


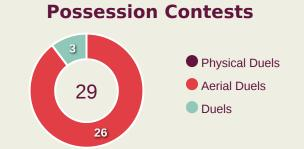










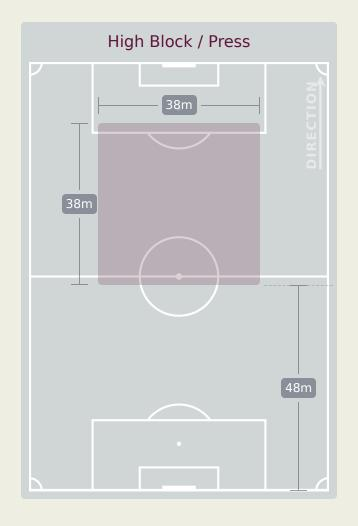


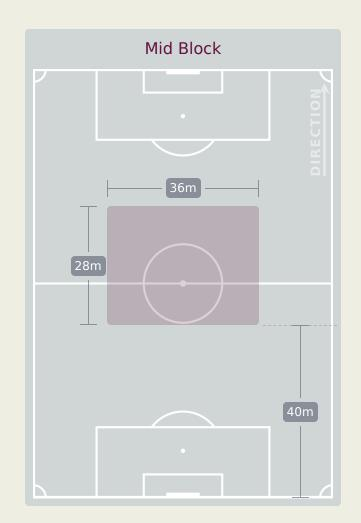


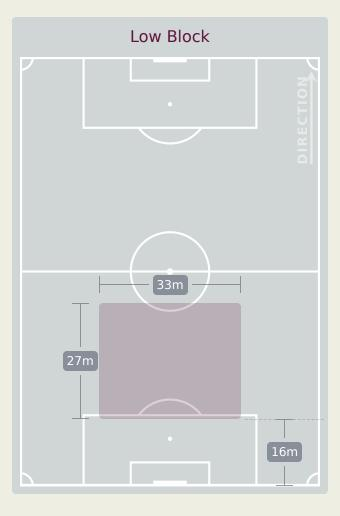
#	Player	Total Possession Regains
1	PHILLIPE GABRIEL	5
2	PEDRO LIMA	2
3	VITOR REIS	7
4	DA MATA	4
5	GUILHERME BATISTA	1
7	RAYAN	1
9	KAUA ELIAS	
10	DUDU	1
16	JOAO HENRIQUE	5
18	SIDNEY	2
20	ESTEVAO	2
11	LORRAN	
15	MATHEUS FERREIRA	2
17	RIQUELME FILLIPI	
19	LUIGHI	

Defensive Line Height & Team Length





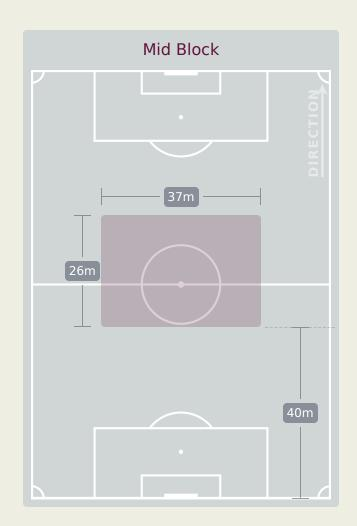


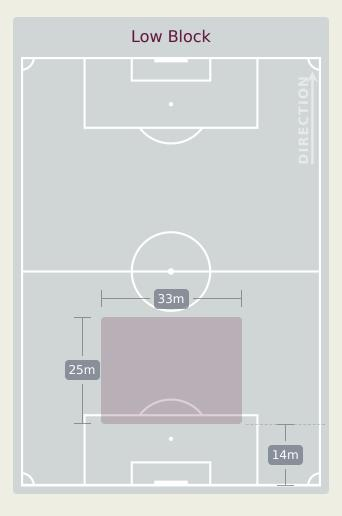


Defensive Line Height & Team Length





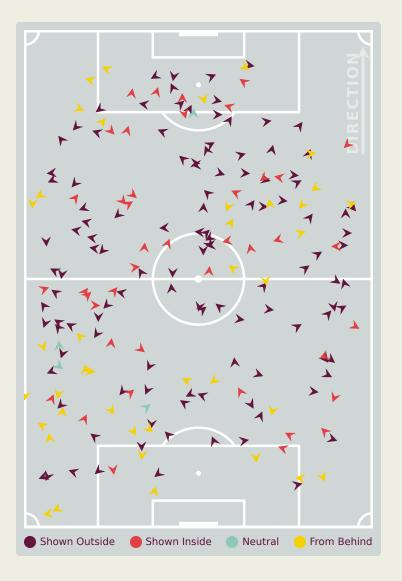




Defensive Pressure







2	204	Total Pressures	188
	63	Direct Pressures	39
1.	49s	Avg Pressure Duration	1.63s
	54	Forced Turnovers	42
9.	.97s	Ball Recovery Time	11.84s
	89	Pushing on into Pressing	89
1	.75	Pushing on	156
	42	Pressing Direction Inside	22
1	18	Pressing Direction Outside	129

Most Direct
Pressures

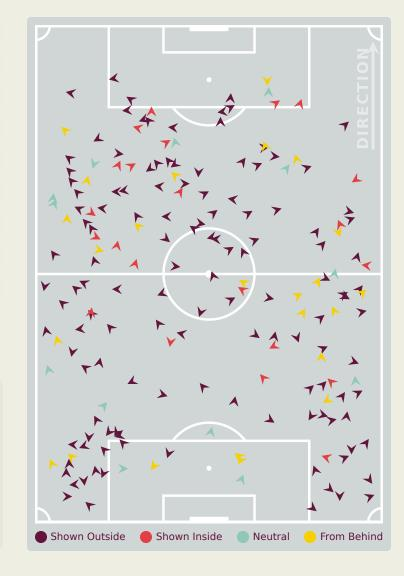
12

CAICEDO Yorkaeff
LEFT BACK

Most Direct
Pressures

11

JOAO HENRIQUE
LEFT BACK





GOALKEEPING





Goalkeeping Involvement



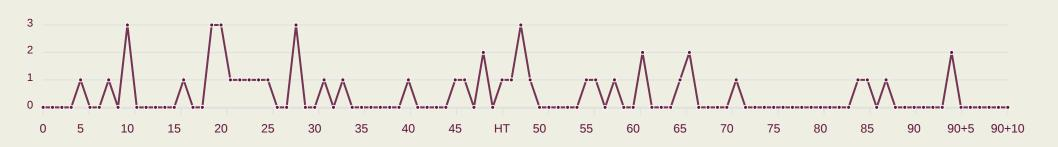
Ecuador GK Involvement Timeline







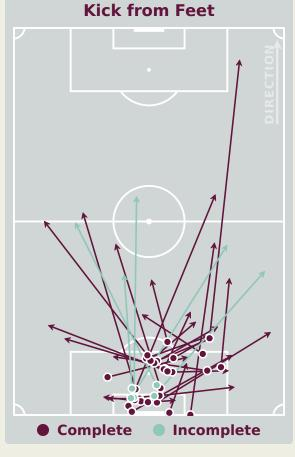
Brazil GK Involvement Timeline

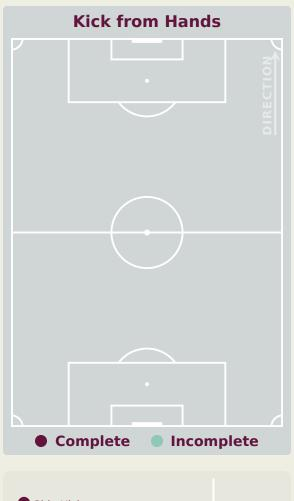


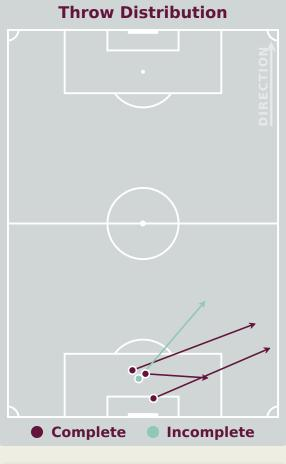


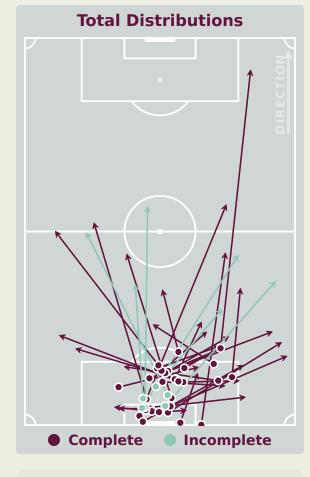
Goalkeeping Distribution













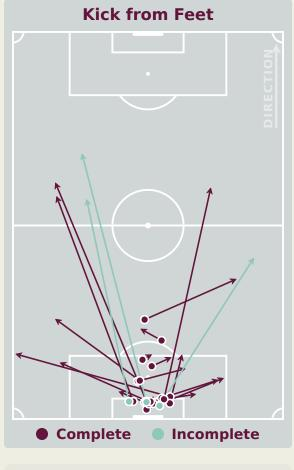


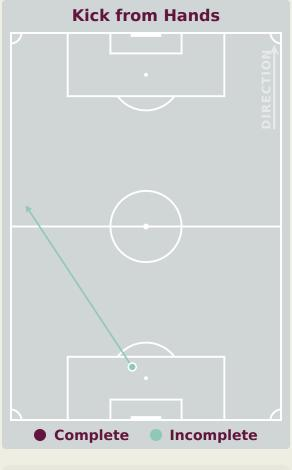


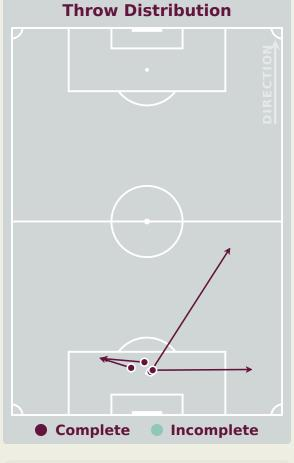


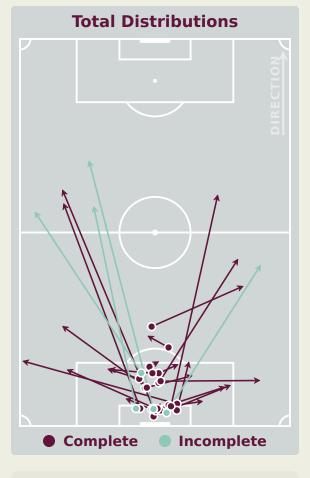
Goalkeeping Distribution













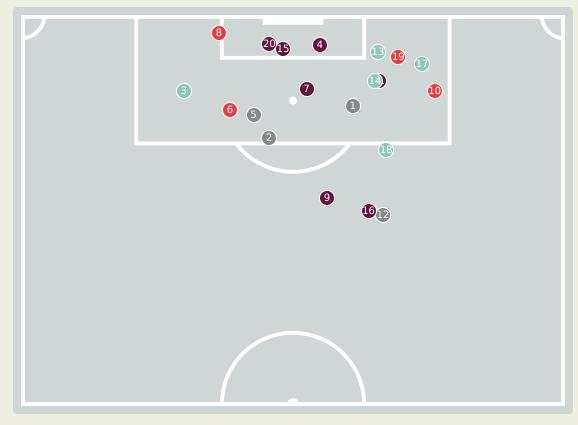




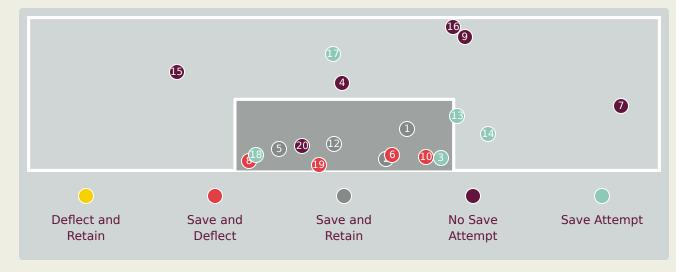


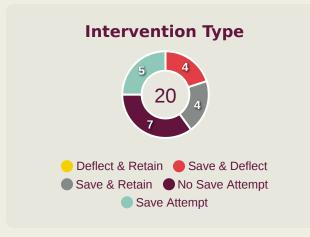
Goal Prevention

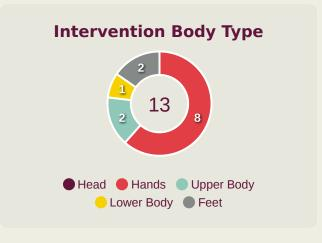








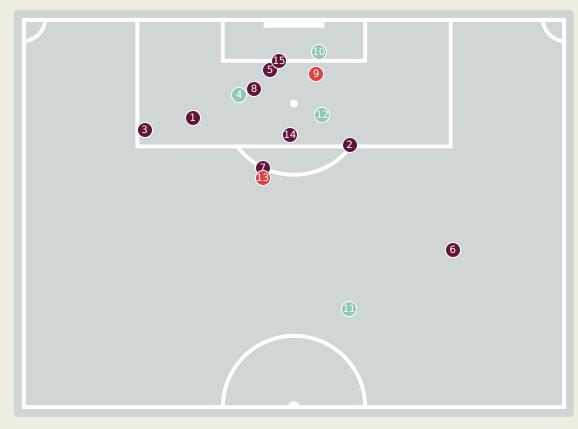


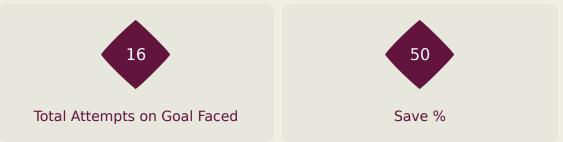


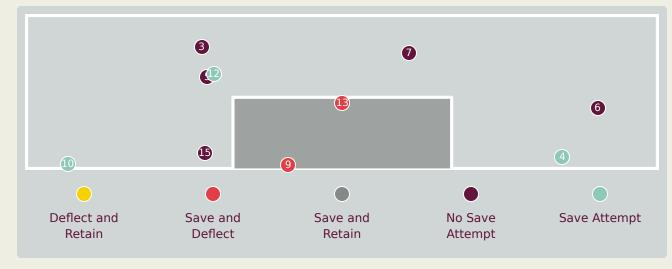
Total Attempts on Goal	Total Goal	Save &	Deflect &	Save &	Save	No Save
Faced	Interventions	Retain	Retain	Deflect	Attempt	Attempt
20	Ω	1	0	1	5	7

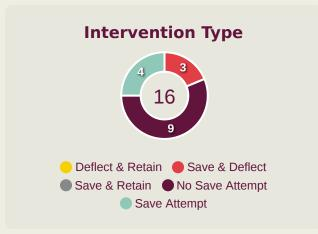
Goal Prevention

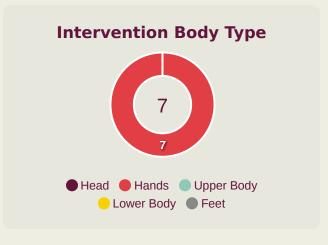











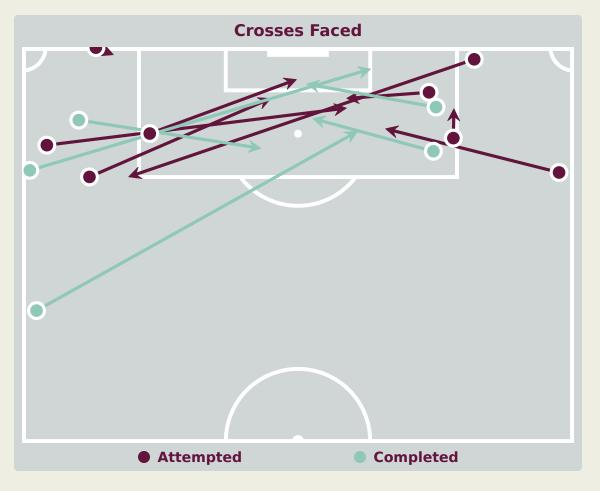


Total Attempts on Goal	Total Goal	Save &	Deflect &	Save &	Save	No Save
Faced	Interventions	Retain	Retain	Deflect	Attempt	Attempt
16	3	0	0	3	4	9

Aerial Control








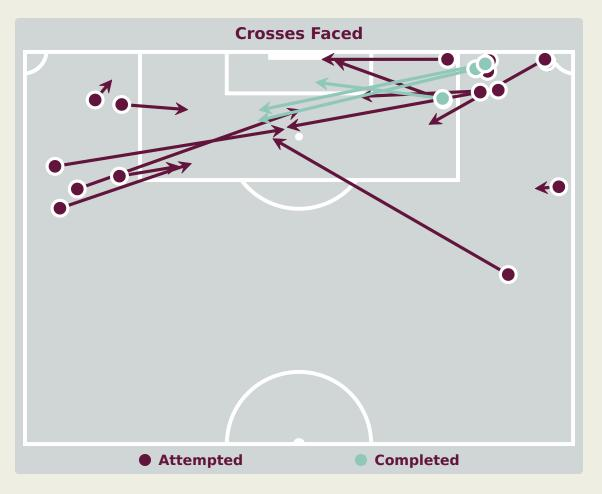
Delivery Types Faced

Total	In Swing	Out Swing	Driven	Lofted	Cutback	Push
20	7	1	1	7	1	3

Aerial Control







Delivery Types Faced

Total	In Swing	Out Swing	Driven	Lofted	Cutback	Push
27	8	4	1	7		7









Set Plays - Corners















Corners - First Contact				
Ecuador				

Delivery Type	From Left Side	From Right Side	Total
Direct to Area	2	6	8
Short		2	2
Edge of Penalty Area			

Delivery Style	Total
Inswing	7
Outswing	
Driven	

Free Kicks		
Туре	Total	
Direct	6	
Direct (on target)		
Direct (off target)	1	
Indirect	1	

First Contacts on Ecuador Crosses





Top 5 Player First Contacts				
Player	Team	Total		
VITOR REIS	Brazil	3		
RAYAN	Brazil	3		
ARROYO Keny	Ecuador	1		
DE JESUS Geremy	Ecuador	1		
OBANDO Allen	Ecuador	1		

Set Plays - Corners















Corners - First Contact					
	Brazil	Ecuador			

Delivery Type	From Left Side	From Right Side	Total
Direct to Area	2	4	6
Short	1		1
Edge of Penalty Area			

Delivery Style	Total
Inswing	4
Outswing	1
Driven	

Free Kicks		
Туре	Total	
Direct	8	
Direct (on target)	1	
Direct (off target)		
Indirect	2	

First Contacts on Brazil Crosses





Top 5 Player First Contacts					
Player Team Total					
COLLAHUAZO Jair	Ecuador	2			
VITOR REIS	Brazil	1			
RAYAN	Brazil	1			
ESTEVAO	Brazil	1			
LUIGHI	Brazil	1			

INDIVIDUAL DATA IN POSSESSION





In Possession - Distributions





#	Player	Passes Attempted	Passes Completed	Pass Completion %	Switches of Play	Crosses Attempted	Crosses Completed	Line Breaks Attempted	Line Breaks Completed	Line Break Completion %	Ball Progressions	Take Ons	Step Ins	Attempts at Goal	Goals
1	LOOR Cristhian	38	32	84%	0	0	0	12	7	58%	0	0	0	0	0
2	COLLAHUAZO Jair	37	30	81%				12	6	50%	1		1	2	
3	DAVIS Ivis	51	42	82%				15	11	73%	2		2		
4	POLO Jesus	44	34	77%		2	1	18	9	50%				1	
6	RUIZ Elkin	30	27	90%		4	1	6	4	66%				3	
7	ARROYO Keny	45	38	84%		12	2	10	7	70%	8	3	5	1	
10	BERMUDEZ Michael	24	19	79%		1		2	2	100%				4	1
13	TROYA Rooney	37	35	95%		1		5	4	80%					
14	SANCHEZ Isaac	39	31	79%		3		13	10	76%				1	
15	RODRIGUEZ Juan	52	48	92%				14	12	85%	2		2		
17	CAICEDO Yorkaeff	23	16	70%				5	3	60%	1		1	2	
8	DE JESUS Geremy	14	13	93%		2		6	5	83%					
11	OBANDO Allen	4	3	75%											
16	VASQUEZ Yandri	1												1	
21	SANCHEZ Santiago	4	3	75%		2					1		1		

In Possession - Offers & Receptions





		Offer movement types										
# Player	Total Offers	In Front	In Between	Out to In	In to Out	In Behind	No Movement	Offers Received				
1 LOOR Cristhian	4						4	1				
2 COLLAHUAZO Jair	4						4	1				
3 DAVIS Ivis												
4 POLO Jesus	3					3		2				
6 RUIZ Elkin	35	1	4	1	1	20	8	11				
7 ARROYO Keny	48	4	8		4	16	16	13				
10 BERMUDEZ Michael	33	2	6			20	5	11				
13 TROYA Rooney	36	10	10	2	5	5	4	9				
14 SANCHEZ Isaac	4					2	2	2				
15 RODRIGUEZ Juan	18	12	2				4	9				
17 CAICEDO Yorkaeff	6	3	2			1		3				
8 DE JESUS Geremy	5	1	1		1	1	1	3				
11 OBANDO Allen	2		1			1		1				
16 VASQUEZ Yandri	4		3			1		1				
21 SANCHEZ Santiago	6				1	5		4				

In Possession - Distributions



#	Player	Passes Attempted	Passes Completed	Pass Completion %	Switches of Play	Crosses Attempted	Crosses Completed	Line Breaks Attempted	Line Breaks Completed	Line Break Completion %	Ball Progressions	Take Ons	Step Ins	Attempts at Goal	Goals
1	PHILLIPE GABRIEL	26	22	85%	0	0	0	8	4	50%	0	0	0	0	0
2	PEDRO LIMA	44	36	82%		2	2	21	15	71%	7	2	5	5	
3	VITOR REIS	38	35	92%				15	13	86%	1		1	1	
4	DA MATA	42	41	98%				14	14	100%	1		1		
5	GUILHERME BATISTA	20	17	85%				7	6	85%	1		1		
7	RAYAN	20	15	75%		2	2	7	5	71%				2	
9	KAUA ELIAS	11	8	73%		2		3	2	66%	2		2	2	
10	DUDU	21	17	81%		3	1	3	3	100%	1		1	2	
16	JOAO HENRIQUE	38	32	84%		3	1	18	13	72%	5	3	2		
18	SIDNEY	34	30	88%		1		13	10	76%					
20	ESTEVAO	26	21	81%		7	2	9	5	55%	3	2	1	5	2
11	LORRAN	4	3	75%				1	1	100%					
15	MATHEUS FERREIRA	18	16	89%				4	3	75%	2		2		
17	RIQUELME FILLIPI	3	1	33%							1		1	1	
19	LUIGHI	5	3	60%							1	1		2	1

In Possession - Offers & Receptions



				Offer move	ment types			
# Player	Total Offers	In Front	In Between	Out to In	In to Out	In Behind	No Movement	Offers Received
1 PHILLIPE GABRIEL	3						3	1
2 PEDRO LIMA	16	5	1			4	6	9
3 VITOR REIS	20	2	1				17	9
4 DA MATA	4					1	3	2
5 GUILHERME BATISTA	3	1	2					1
7 RAYAN	15		1	2		10	2	6
9 KAUA ELIAS	32		4		2	24	2	8
10 DUDU	51	5	18	3	6	12	7	12
16 JOAO HENRIQUE	31	3	4			8	16	14
18 SIDNEY	15	10	2			3		5
20 ESTEVAO	40	2	10	1	1	14	12	18
11 LORRAN								
15 MATHEUS FERREIRA	2	2						1
17 RIQUELME FILLIPI	1					1		
19 LUIGHI	16		1			13	2	6

INDIVIDUAL DATA OUT OF POSSESSION





Out of Possession





#	Player	Tackles Made / Won	Blocks	Interceptions	Pressing Direct	Pressing Indirect	Duels Won - Aerial	Duels Won - Physical	Possession Contests won	Clearances	Loose Ball Receptions	Pushing On	Pushing On into Pressing	Possession Regains	Possession Interrupted
1	LOOR Cristhian	0 / 0	0	0	0	0	0	0	0	0	3	0	0	8	0
2	COLLAHUAZO Jair	3 / 0	2	2		2	1		1	6	6	1	1	1	5
3	DAVIS Ivis	6 / 0	4	2	4	1				7	7	3		2	9
4	POLO Jesus	8 / 0			5	2	1		1	4	3	2	1	3	4
6	RUIZ Elkin	4 / 0	1		6	32	1		1	1	3	20	13		2
7	ARROYO Keny	3/0	1		3	19	4		4	1	10	43	18	4	
10	BERMUDEZ Michael	6 / 0		1	9	43	2		2	4	3	39	24		5
13	TROYA Rooney	2/0		1	5	21				1	3	30	13		1
14	SANCHEZ Isaac	8 / 0	4		7	6	1		1	1	6	12	8	5	2
15	RODRIGUEZ Juan	2/0	3		6	3				1	10	7	3	1	1
17	CAICEDO Yorkaeff	7 / 0	4	2	12	7				1	4	11	4	1	6
8	DE JESUS Geremy	2/0			6	3					3	4	3		1
11	OBANDO Allen					1	2		2		1	2	1		
16	VASQUEZ Yandri		1			1				1		1			2
21	SANCHEZ Santiago														

Out of Possession



#	Player	Tackles Made / Won	Blocks	Interceptions	Pressing Direct	Pressing Indirect	Duels Won - Aerial	Duels Won - Physical	Possession Contests won	Clearances	Loose Ball Receptions	Pushing On	Pushing On into Pressing	Possession Regains	Possession Interrupted
1	PHILLIPE GABRIEL	0 / 0	0	0	0	0	0	0	0	0	2	0	0	5	0
2	PEDRO LIMA	5 / 0	2	1	6	5	1		2	7	8	20	6	2	5
3	VITOR REIS	1/0	3	1	3		2		2	8	3	6	1	7	6
4	DA MATA	1/0	5		2	4	2		2	5	5	6	2	4	4
5	GUILHERME BATISTA	2 / 0	1	1	3	4	1		1		4	3	1	1	
7	RAYAN	1/0	1		2	12	2		2	5	1	10	9	1	4
9	KAUA ELIAS	1/0	1		2	35					3	29	19		
10	DUDU	1/0	2			31					2	21	14	1	
16	JOAO HENRIQUE	7 / 0	3	2	11	7				6	4	15	7	5	5
18	SIDNEY	3 / 0	1	1	3	15	1		1	4	12	17	10	2	3
20	ESTEVAO	2 / 0	4	1	2	17	2		3		5	12	7	2	2
11	LORRAN	1/0	1	1	2	3			1	1	2	3	2		2
15	MATHEUS FERREIRA	1/0			1	1				2	4	2	2	2	
17	RIQUELME FILLIPI				1	2					1	1			
19	LUIGHI		2		1	13	2		2			11	9		1

INDIVIDUAL DATA PHYSICAL





Physical Data





#	Player	Total Distance (m)	Zone 1: 0-7 km/h (m)	Zone 2: 7-15 km/h (m)	Zone 3: 15-20 km/h (m)	Zone 4: 20-25 km/h (m)	Zone 5: 25+ km/h (m)	High Speed Runs (Zone 4)	Sprints (Zone 5)	Top Speed (km/h)
1	LOOR Cristhian	3556.4	2972.1	510.7	73.6					20.0
2	COLLAHUAZO Jair	8990.2	3723.7	3704.0	1038.4	406.4	117.8	96.0	36.0	31.4
3	DAVIS Ivis	7973.6	3677.4	3136.0	649.1	263.1	247.2	71.0	28.0	32.2
4	POLO Jesus	7775.7	3209.8	3141.4	931.5	387.2	105.0	78.0	35.0	30.1
6	RUIZ Elkin	10087.8	3332.0	3866.7	1584.8	893.8	410.6	132.0	77.0	32.3
7	ARROYO Keny	9160.7	3558.0	3620.3	1157.9	576.2	247.3	111.0	48.0	31.4
10	BERMUDEZ Michael	9309.7	3579.6	3928.7	965.4	638.6	197.4	95.0	52.0	31.6
13	TROYA Rooney	9430.0	2958.2	4287.8	1295.7	662.9	225.4	112.0	51.0	31.9
14	SANCHEZ Isaac	9227.4	4460.5	3288.6	825.9	597.0	54.4	72.0	42.0	28.7
15	RODRIGUEZ Juan	9852.0	3128.0	4355.6	1740.9	494.6	133.0	145.0	37.0	34.7
17	CAICEDO Yorkaeff	7539.4	2867.2	2981.8	894.2	531.5	264.6	84.0	44.0	33.4
8	DE JESUS Geremy	2615.1	720.2	1077.1	562.5	224.4	31.1	35.0	13.0	29.5
11	OBANDO Allen	1102.3	422.3	528.0	67.3	84.7		8.0	5.0	26.7
16	VASQUEZ Yandri	1308.5	431.8	616.0	197.2	63.5		15.0	4.0	26.1
21	SANCHEZ Santiago	2038.3	760.5	698.9	357.1	177.5	44.2	23.0	11.0	32.4

Physical Data



#	Player	Total Distance (m)	Zone 1: 0-7 km/h (m)	Zone 2: 7-15 km/h (m)	Zone 3: 15-20 km/h (m)	Zone 4: 20-25 km/h (m)	Zone 5: 25+ km/h (m)	High Speed Runs (Zone 4)	Sprints (Zone 5)	Top Speed (km/h)
1	PHILLIPE GABRIEL	3664.0	3001.5	602.4	48.7	11.4		6.0	2.0	22.1
2	PEDRO LIMA	9841.6	3637.5	4266.3	1278.4	580.7	78.7	117.0	44.0	29.4
3	VITOR REIS	9932.4	4000.8	4362.3	1167.1	325.8	76.5	105.0	25.0	33.1
4	DA MATA	9361.6	3695.0	4280.1	997.0	247.1	141.4	90.0	24.0	30.0
5	GUILHERME BATISTA	5590.6	1578.8	3045.2	731.3	218.0	17.3	55.0	13.0	26.4
7	RAYAN	7845.9	3278.8	3271.7	836.4	360.1	98.9	73.0	27.0	31.1
9	KAUA ELIAS	7662.6	3088.0	2894.9	994.6	491.9	193.1	93.0	45.0	31.1
10	DUDU	12471.7	2928.4	6434.2	2360.9	697.2	51.1	166.0	39.0	29.5
16	JOAO HENRIQUE	9341.2	3707.5	3723.4	1043.4	711.8	155.1	104.0	48.0	31.4
18	SIDNEY	11038.2	3208.8	5995.9	1329.0	406.2	98.2	113.0	30.0	28.6
20	ESTEVAO	9118.7	2841.4	3871.8	1368.7	735.9	300.9	116.0	57.0	31.4
11	LORRAN	1870.0	551.3	642.2	343.5	252.6	80.6	30.0	18.0	28.4
15	MATHEUS FERREIRA	5547.7	2185.2	2145.9	833.8	296.2	86.5	68.0	23.0	33.7
17	RIQUELME FILLIPI	1771.1	576.9	700.5	226.9	158.0	109.1	20.0	13.0	35.1
19	LUIGHI	3121.5	1000.7	1334.4	395.8	232.5	158.3	41.0	19.0	32.5



