
# 

2024

## **Argentina 3 - 1 Iraq**

Group B - Match 11 27 July 2024 15:00 Kick Off Stade de Lyon



#### **Match Summary - Teams**

## **Argentina**

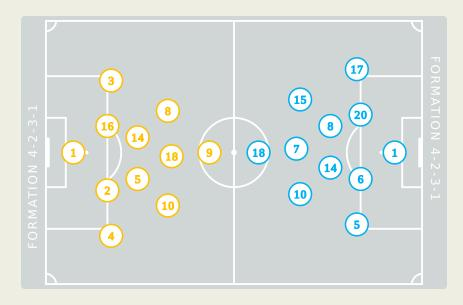
#### **STARTING**

- 1 GK RULLI Geronimo
- 2 DF DI CESARE Marco
- 3 DF SOLER Julio 460'
- 9 4 DF GARCIA Joaquin 50' 4 60'
- 5 MF FERNANDEZ Ezeguiel 85'
- 8 MF MEDINA Cristian
- 9 FW ALVAREZ Julian
- 10 MF ALMADA Thiago 🔞 14' 👃 86'
- 14 MF HEZZE Santiago 4 60°
- 16 DF OTAMENDI Nicolas
- 18 FW BELTRAN Lucas 
   ↓ 45+2¹

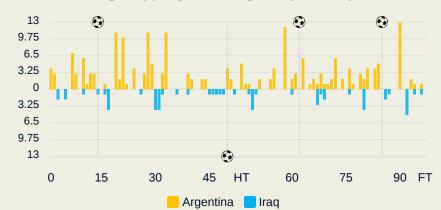
#### SUBSTITUTES

- 12 GK BREY Leandro
- 22 GK IACOVICH Fabricio
- 6 DF AMIONE Bruno \* 86'
- 7 MF ZENON Kevin 60'
- 2 11 MF ECHEVERRI Claudio
- 2 13 DF LUJAN Gonzalo 1 60'
- (2) 15 FW GONDOU Luciano 60' 62' 90'
- 17 FW SIMEONE Giuliano 1 45+2
- 19 DF QUIROS Aaron
- 20 DF NARDONI Juan Ignacio
- 21 MF REDONDO Federico





#### **Distribution in the Final Third**



## Iraq

#### STARTING

- HUSSEIN HASAN GK 1
- AHMED HASAN DF 5
- 46' ZAID TAHSEEN DF 6
  - **♣ 87'** ALI JASIM MF 7
- **₹ 76**' IBRAHIM BAYESH MF 8 (2)
  - YOUSSEF AMYN MF 10 (2)
- **₹87'** KARRAR MOHAMMED MF 14 (2)
- **↓ 60' 52'** NIHAD MOHAMMED MF 15 (2)
  - **↓ 60'** MUSTAFA SAADOON DF 17 (S)
  - 45+5' AYMEN HUSSEIN FW 18
    - HUSSEIN AMER DF 20 (2)

#### SUBSTITUTES

- KUMEL SAADI GK 12 (2)
- HASAN ABBAS GK 22 🙁
- JOSEF AL IMAM DF 2
- 1 60' HUSSEIN ALI DF 3
  - SUAD NATIO DF 4
- ↑ 87' HUSSEIN LAWEND FW 9 (
- ↑ 60' MUNTADHER MOHAMMED MF 11
  - \* 87' KARRAR SAAD DF 13 (2)
- 🕇 76' MUNTADHER ABDULAMEER MF 16 🙁
  - BLND HASSAN FW 19
  - RIDHA FADHIL FW 21

## **Match Summary - Key Statistics**

## **Argentina**



Iraq

#### **Possession**

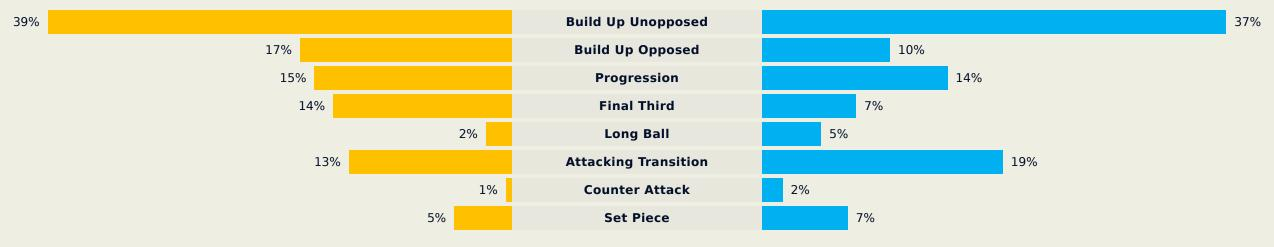


## **Argentina**

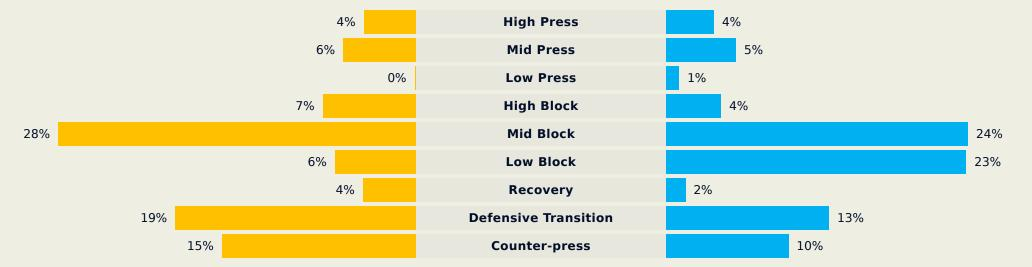
## **Phases of Play**

## Iraq





#### **OUT OF POSSESSION**

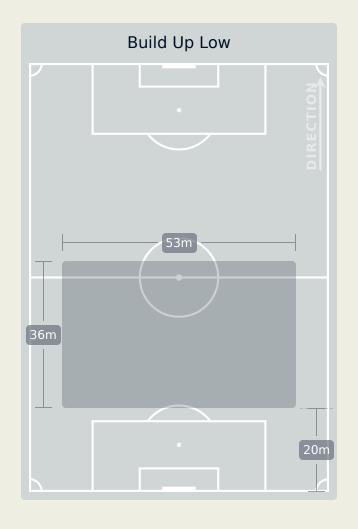


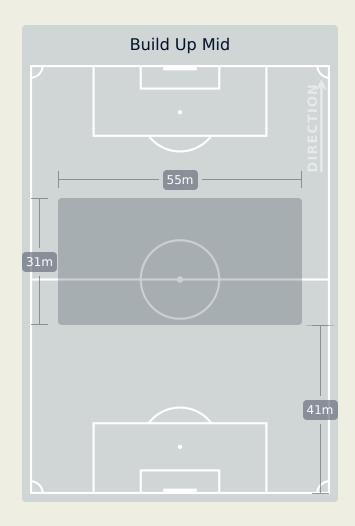


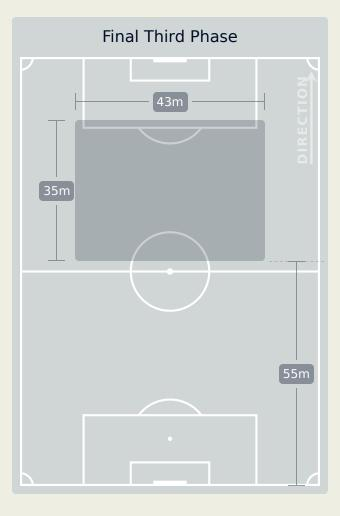
# IN POSSESSION

Argentina 3 - 1 Iraq

## In Possession Line Height & Team Length

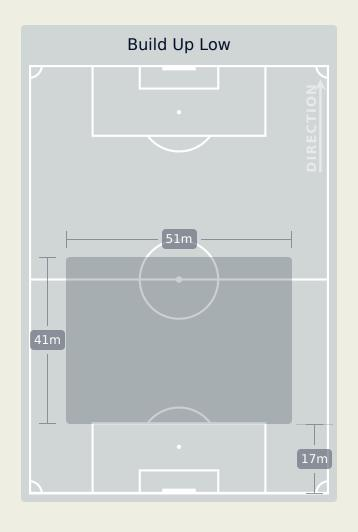


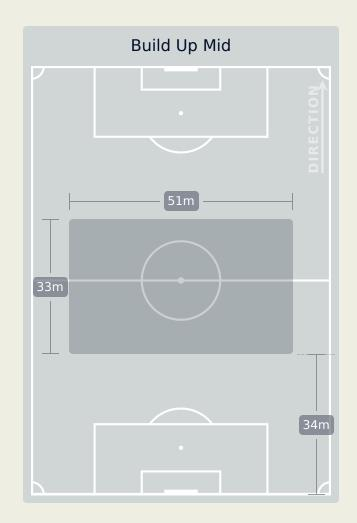


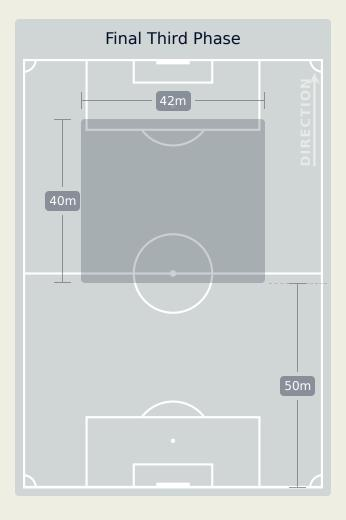


## In Possession Line Height & Team Length









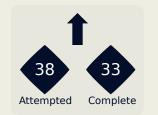
## **Argentina**

4 Units Complete Attempted DEFENSIVE MIDFIELD ADVANCED MIDFIELD

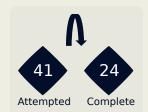
Attempted Line Breaks 6
Inside Shape 4
Outside Shape 2

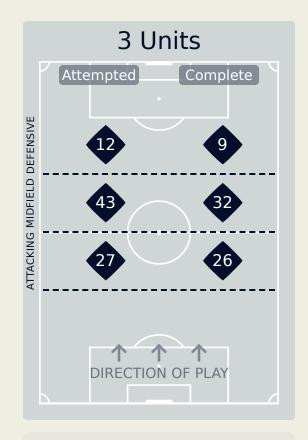
Attempted Line Breaks

137

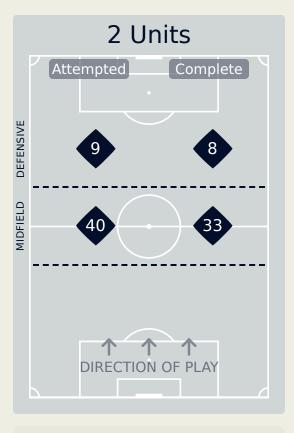








Attempted Line Breaks	82
Inside Shape	42
Outside Shape	40

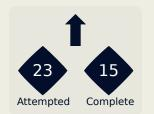


Attempted Line Breaks	49
Inside Shape	30
Outside Shape	19

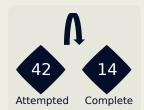
Iraq

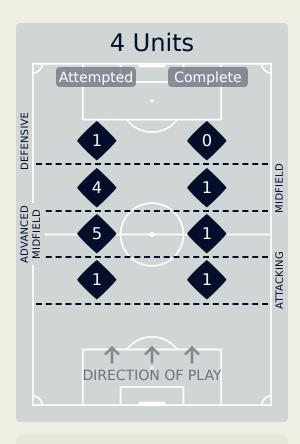
Attempted Line Breaks

97

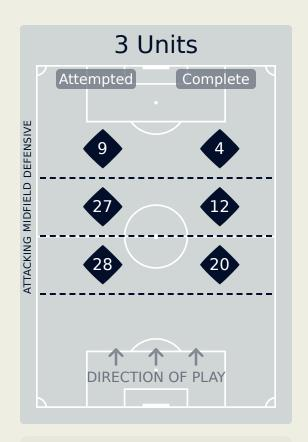




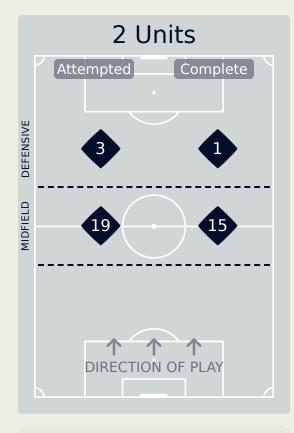




Attempted Line Breaks	11
Inside Shape	8
Outside Shape	3



Attempted Line Breaks	64
Inside Shape	38
Outside Shape	26



Attempted Line Breaks	22
Inside Shape	14
Outside Shape	8

						4 U	nits			3 Units		2 L	Inits		Direction		Di	stribution <sup>*</sup>	Туре
#	Player	Line Breaks Attempted	Line Breaks Completed	Completion	Attacking Line	Attacking Midfield Line	Midfield Line	Defensive Line	Attacking Line	Midfield Line	Defensive Line	Midfield Line	Defensive Line	Through	Around	Over	Pass	Cross	Ball Progression
1	RULLI Geronimo	9	4	44%	1	1			2	5				1		8	9		
2	DI CESARE Marco	13	8	62%			1		4	5		3		2	5	6	13		
3	SOLER Julio	2	1	50%						1	1				2		1		1
4	GARCIA Joaquin	6	6	100%					2	1		2	1	1	2	3	6		
5	FERNANDEZ Ezequiel	16	12	75%					4	2		10		8	5	3	15		1
8	MEDINA Cristian	9	9	100%					1	2	1	4	1	6	3		9		
9	ALVAREZ Julian	4	3	75%						1	3			3		1	4		
10	ALMADA Thiago	22	18	82%			2			6	1	9	4	11	5	6	21	1	
14	HEZZE Santiago	16	16	100%					5	6	1	4		1	13	2	16		
16	OTAMENDI Nicolas	14	13	93%					6	4	1	3		1	10	3	13		1
18	BELTRAN Lucas	3	2	67%						1	1	1		1	2		3		
6	AMIONE Bruno	7	7	100%					2	2		2	1		2	5	7		
7	ZENON Kevin	6	4	67%						3	1	1	1		5	1	6		
13	LUJAN Gonzalo	3	3	100%					1	1		1			2	1	3		
15	GONDOU Luciano	2	1	50%				1					1	1		1	2		
17	SIMEONE Giuliano	5	4	80%						3	2			2	2	1	5		



						4 U	nits			3 Units		2 (	Jnits		Direction		Di	stribution <sup>-</sup>	Гуре
#	Player	Line Breaks Attempted	Line Breaks Completed	Line Break Completion %	Attacking Line	Attacking Midfield Line	Midfield Line	Defensive Line	Attacking Line	Midfield Line	Defensive Line	Midfield Line	Defensive Line	Through	Around	Over	Pass	Cross	Ball Progression
1	HUSSEIN HASAN	13	6	46%			2		1	6	1	3		1	1	11	13		
5	AHMED HASAN	19	14	74%		1		1	6	6	2	3		4	8	7	17	1	1
6	ZAID TAHSEEN	16	8	50%	1	1	1		9	4				5	9	2	15		1
7	ALI JASIM	8	6	75%						3	1	3	1	3		5	7	1	
8	IBRAHIM BAYESH	3	1	33%			1		1	1				1	1	1	3		
10	YOUSSEF AMYN	1	1	100%								1		1			1		
14	KARRAR MOHAMMED	7	5	71%					2	1	2	2		2	1	4	7		
15	NIHAD MOHAMMED	6	3	50%						3	2	1		2	2	2	5	1	
17	MUSTAFA SAADOON	8	4	50%		2			1	1		4		1	3	4	8		
18	AYMEN HUSSEIN	4	1	25%					1	1		1	1	3		1	3	1	
20	HUSSEIN AMER	5	3	60%		1			3	1					2	3	5		
3	HUSSEIN ALI	5	2	40%					4				1		4	1	4		1
9	HUSSEIN LAWEND																		
11	MUNTADHER MOHAMMED	1									1					1	1		
13	KARRAR SAAD																		
16	MUNTADHER ABDULAMEER	1	1	100%								1			1		1		

## **Passing Networks**

# Passes From $\downarrow$ to $\rightarrow$	RULLI Geronimo	DI CESARE Marco	SOLER Julio	GARCIA Joaquin	FERNANDEZ Ezequiel	MEDINA Cristian	ALVAREZ Julian	ALMADA Thiago	HEZZE Santiago	OTAMENDI Nicolas	BELTRAN Lucas	AMIONE Bruno	ZENON Kevin	LUJAN Gonzalo	GONDOU Luciano	SIMEONE Giuliano
1 RULLI Geronimo		7	1	2	3	0	0	0	0	6	0	0	0	0	0	0
2 DI CESARE Marco	7		0	7	7	3	2	1	4	18			1	2		1
3 SOLER Julio				1	4		3	2	7	5	1					
4 GARCIA Joaquin		8	1		3			1	1							1
5 FERNANDEZ Ezequiel	2	8	1	2		12	4	12	16	10	3	1	3	5	2	2
8 MEDINA Cristian		7	1	1	12		2	3	2	1	5		1		2	4
9 ALVAREZ Julian			1		3	2		9	5	1	3		2		1	3
10 ALMADA Thiago		2	6		8	2	15		3	4	3		2		1	3
14 HEZZE Santiago	1	6	10	4	12	8	3	11		8	1					
16 OTAMENDI Nicolas	5	6	7		12	2	1	5	14		1	6	4	2		
18 BELTRAN Lucas		1			4	4	1	2	1	1		0	0			
6 AMIONE Bruno	2					1	2			5			0			
7 ZENON Kevin		1			3	3	2	4				4		0	1	1
13 LUJAN Gonzalo		3			2	3				1			0		1	5
15 GONDOU Luciano					3								4	1		2
17 SIMEONE Giuliano				2	5	1	1	3						2	6	

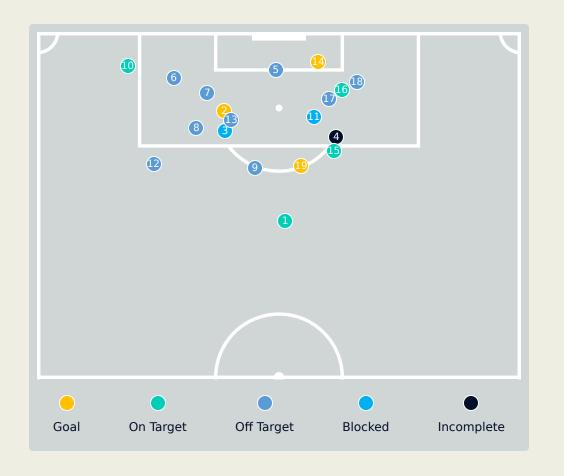
Top 5 Player to Player Passers								
Player	Passed To	% of Total Team Passes						
DI CESARE Marco	OTAMENDI Nicolas	3.4%						
FERNANDEZ Ezequiel	HEZZE Santiago	3%						
ALMADA Thiago	ALVAREZ Julian	2.8%						
OTAMENDI Nicolas	HEZZE Santiago	2.6%						
FERNANDEZ Ezequiel	ALMADA Thiago	2.3%						

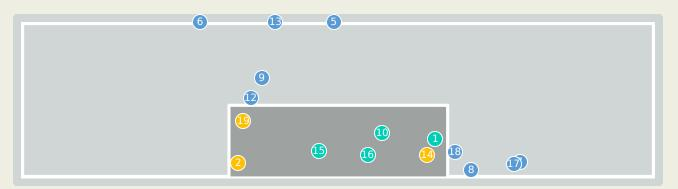
## **Passing Networks**



# Passes From $\downarrow$ to $\rightarrow$	HUSSEIN HASAN	AHMED HASAN	ZAID TAHSEEN	ALI JASIM	IBRAHIM BAYESH	YOUSSEF AMYN	KARRAR MOHAMMED	NIHAD MOHAMMED	MUSTAFA SAADOON	AYMEN HUSSEIN	HUSSEIN AMER	HUSSEIN ALI	HUSSEIN LAWEND	MUNTADHER MOHAMMED	KARRAR SAAD	MUNTADHER ABDULAMEER
1 HUSSEIN HASAN		4	13		2	1	2			1	4					
5 AHMED HASAN	1		3	3	1	9	3			3						
6 ZAID TAHSEEN	4	10		1		3	7		1		4			1		
7 ALI JASIM		1	2		2	2	1	3	1	2	1	1		1		
8 IBRAHIM BAYESH	1		1	0		0	2	1	3	1	4					
10 YOUSSEF AMYN		3	1	7			0	1							2	1
14 KARRAR MOHAMMED	1	3	2	2	1	1		1	1	1	2			1		
15 NIHAD MOHAMMED				2	2	1			1	1	1					
17 MUSTAFA SAADOON			1	1	2		1	4		0	4					
18 AYMEN HUSSEIN		1		3	1				0		0			1		1
20 HUSSEIN AMER	7	1	6		1		2		6	0		5		2		
3 HUSSEIN ALI	2										2		0	4		1
9 HUSSEIN LAWEND												0		0		
11 MUNTADHER MOHAMMED	1		2				1				1	1			1	0
13 KARRAR SAAD			2											0		0
16 MUNTADHER ABDULAMEER				1								3		1		

Top 5 Player to Player Passers									
Player	Passed To	% of Total Team Passes							
HUSSEIN HASAN	ZAID TAHSEEN	5.8%							
ZAID TAHSEEN	AHMED HASAN	4.5%							
AHMED HASAN	YOUSSEF AMYN	4%							
ZAID TAHSEEN	KARRAR MOHAMMED	3.1%							
YOUSSEF AMYN	ALI JASIM	3.1%							



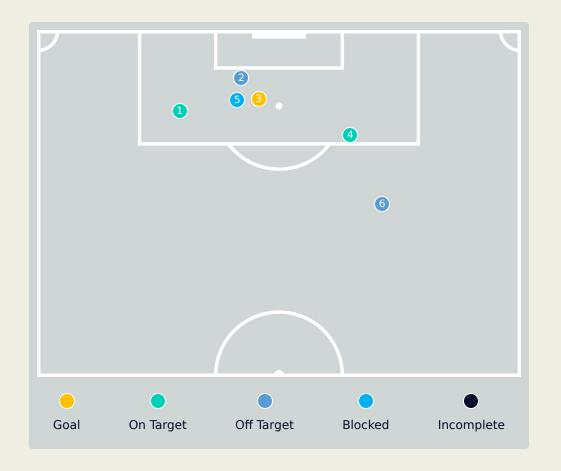



Key	Outcome	Shots
•	Goals	3
•	On Target	4
•	Off Target	9
•	Blocked	2
•	Incomplete	1

Time	Player	Outcome	Body Part	Delivery Type
9	10 ALMADA Thiago	On Target - Saved	Right Foot	Freekick
13	10 ALMADA Thiago	On Target - Goal	Right Foot	Pass
21	9 ALVAREZ Julian	Incomplete - Blocked	Right Foot	Pass
22	4 GARCIA Joaquin	Incomplete	Right Foot	Corner
22	8 MEDINA Cristian	Off Target	Head	Loose Ball
28	3 SOLER Julio	Deflected Off Target - Defensive Event	Left Foot	Pass
39	10 ALMADA Thiago	Off Target	Left Foot	Pass
44	9 ALVAREZ Julian	Off Target	Left Foot	Pass
51	9 ALVAREZ Julian	Off Target	Right Foot	Pass
53	10 ALMADA Thiago	On Target - Saved	Right Foot	Freekick
54	10 ALMADA Thiago	Incomplete - Blocked	Left Foot	Pass
56	10 ALMADA Thiago	Off Target	Right Foot	Freekick
58	5 FERNANDEZ Ezequiel	Off Target	Right Foot	Loose Ball
61	15 GONDOU Luciano	On Target - Goal	Head	Cross
68	15 GONDOU Luciano	On Target - Saved	Left Foot	Other
71	15 GONDOU Luciano	On Target - Saved	Right Foot	Pass
72	16 OTAMENDI Nicolas	Off Target	Head	Other

Time	Player	Outcome	Body Part	Delivery Type
76	17 SIMEONE Giuliano	Deflected Off Target - Defensive Event	Right Foot	Pass
84	5 FERNANDEZ Ezequiel	On Target - Goal	Left Foot	Pass





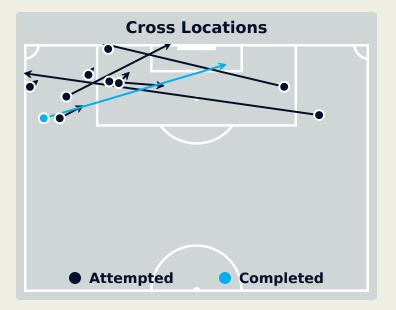


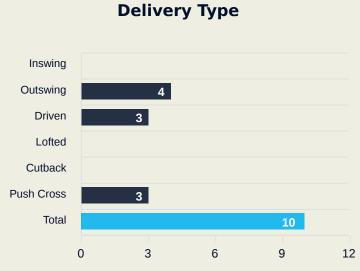
Key	Outcome	Shots
•	Goals	1
•	On Target	2
	Off Target	2
	Blocked	1
•	Incomplete	0



Time	Player	Outcome	Body Part	Delivery Type
26	6 ZAID TAHSEEN	On Target - Saved	Left Foot	Pass
47	18 AYMEN HUSSEIN	Off Target	Head	Corner
49	18 AYMEN HUSSEIN	On Target - Goal	Head	Cross
50	15 NIHAD MOHAMMED	On Target - Saved	Right Foot	Loose Ball
67	11 MUNTADHER MOHAMMED	Incomplete - Blocked	Left Foot	Pass
92	13 KARRAR SAAD	Off Target	Left Foot	Pass

## **Crosses (Open Play)**





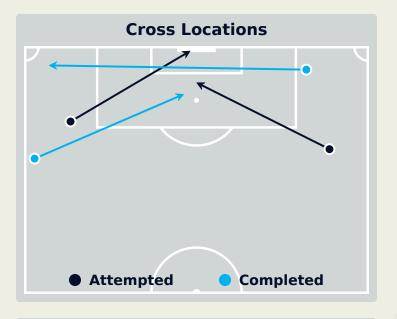


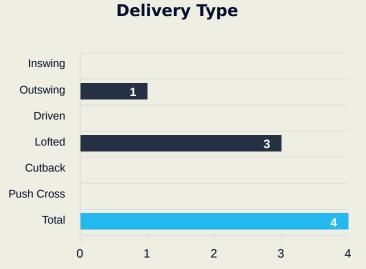


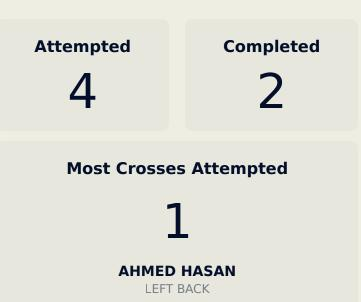
#	Player	Inswing	Outswing	Driven	Lofted	Cutback	Push Cross	Total Attempted
1	RULLI Geronimo	0	0	0	0	0	0	0
2	DI CESARE Marco							
3	SOLER Julio			3				3
4	GARCIA Joaquin							
5	FERNANDEZ Ezequiel							
8	MEDINA Cristian							
9	ALVAREZ Julian						1	1
10	ALMADA Thiago						1	1
14	HEZZE Santiago							
16	OTAMENDI Nicolas							
18	BELTRAN Lucas							
6	AMIONE Bruno							
7	ZENON Kevin		2				1	3
13	LUJAN Gonzalo							
15	GONDOU Luciano							
17	SIMEONE Giuliano		2					2

## **Crosses (Open Play)**









#	Player	Inswing	Outswing	Driven	Lofted	Cutback	Push Cross	Total Attempted
1	HUSSEIN HASAN							
5	AHMED HASAN				1			1
6	ZAID TAHSEEN							
7	ALI JASIM				1			1
8	IBRAHIM BAYESH							
10	YOUSSEF AMYN							
14	KARRAR MOHAMMED							
15	NIHAD MOHAMMED		1					1
17	MUSTAFA SAADOON							
18	AYMEN HUSSEIN				1			1
20	HUSSEIN AMER							
3	HUSSEIN ALI							
9	HUSSEIN LAWEND							
11	MUNTADHER MOHAMMED							
13	KARRAR SAAD							
16	MUNTADHER ABDULAMEER							

	Cro	oss Zone	S	
	0	•	0	
2				2

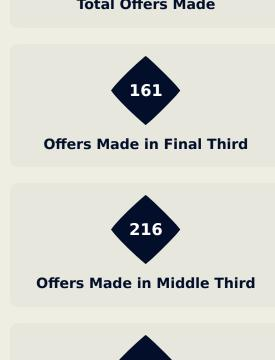
## **Offering to Receive**

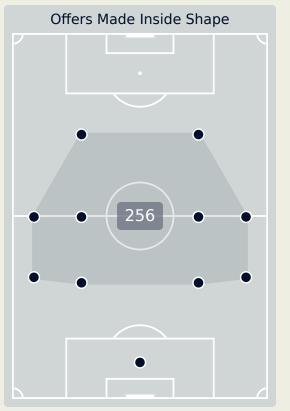


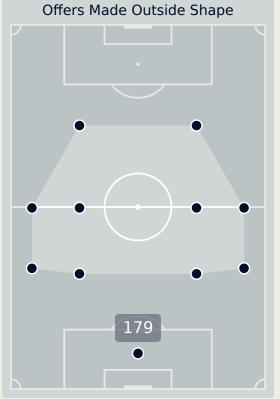












#	Player	Offers Made	Offers Received	% Made & Received
1	RULLI Geronimo	12	6	50%
2	DI CESARE Marco	37	19	51.4%
3	SOLER Julio	12	5	41.7%
4	GARCIA Joaquin	9	1	11.1%
5	FERNANDEZ Ezequiel	49	25	51%
8	MEDINA Cristian	86	26	30.2%
9	ALVAREZ Julian	12	8	66.7%
10	ALMADA Thiago	64	34	53.1%
14	HEZZE Santiago	47	27	57.4%
16	OTAMENDI Nicolas	10	5	50%
18	BELTRAN Lucas	26	8	30.8%
6	AMIONE Bruno	4	1	25%
7	ZENON Kevin	6	3	50%
13	LUJAN Gonzalo	0	0	0%
15	GONDOU Luciano	30	12	40%
17	SIMEONE Giuliano	31	13	41.9%



## **Offering to Receive**

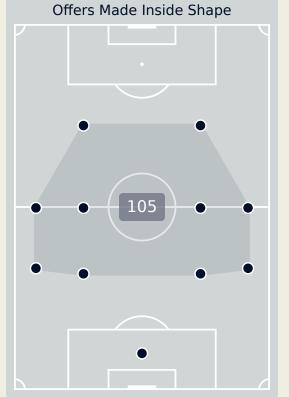














#	Player	Offers Made	Offers Received	% Made & Received
1	HUSSEIN HASAN	5	3	60%
5	AHMED HASAN	36	9	25%
6	ZAID TAHSEEN	17	8	47.1%
7	ALI JASIM	15	7	46.7%
8	IBRAHIM BAYESH	33	10	30.3%
10	YOUSSEF AMYN	29	11	37.9%
14	KARRAR MOHAMMED	6	4	66.7%
15	NIHAD MOHAMMED	7	3	42.9%
17	MUSTAFA SAADOON	4	1	25%
18	AYMEN HUSSEIN	46	8	17.4%
20	HUSSEIN AMER	7	1	14.3%
3	HUSSEIN ALI	3	1	33.3%
9	HUSSEIN LAWEND	1	0	0%
11	MUNTADHER MOHAMMED	6	3	50%
13	KARRAR SAAD	1	1	100%
16	MUNTADHER ABDULAMEER	6	1	16.7%

42
Offers Made in Defensive Third

104

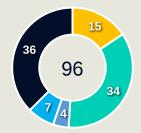
**Offers Made in Middle Third** 

#### **Movement to Receive**

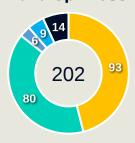
#### **Movement Types by Phase**

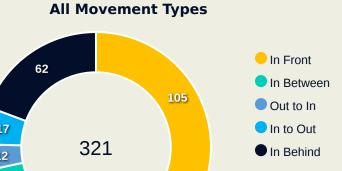


#### **Progression Phase**



#### **Build Up Phase**

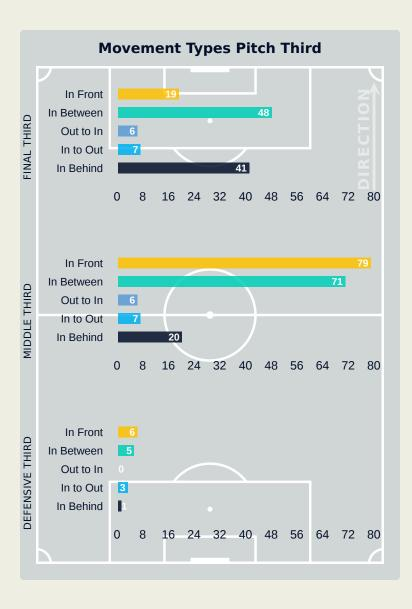




#### **Top Ranked Players**

125

Туре	Player	Movements
In Front	14 HEZZE Santiago	28
In Between	8 MEDINA Cristian	38
Out to In	5 FERNANDEZ Ezequiel	3
In to Out	10 ALMADA Thiago	5
In Behind	8 MEDINA Cristian	11



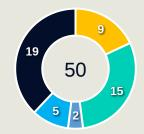
#### **Movement to Receive**

## Iraq

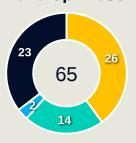
#### **Movement Types by Phase**



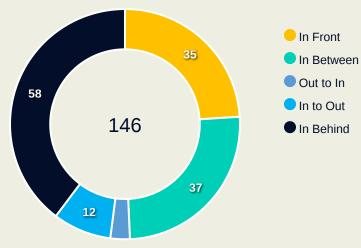
#### **Progression Phase**



#### **Build Up Phase**

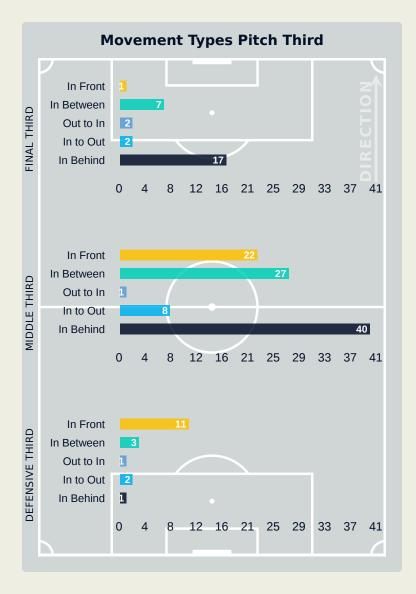






#### **Top Ranked Players**

Туре	Player	Movements
In Front	8 IBRAHIM BAYESH	11
In Between	8 IBRAHIM BAYESH	10
Out to In	18 AYMEN HUSSEIN	2
In to Out	10 YOUSSEF AMYN	3
In Behind	18 AYMEN HUSSEIN	28





# OUT OF POSSESSION

Argentina 3 - 1 Iraq

## **Defensive Actions**

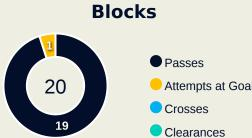






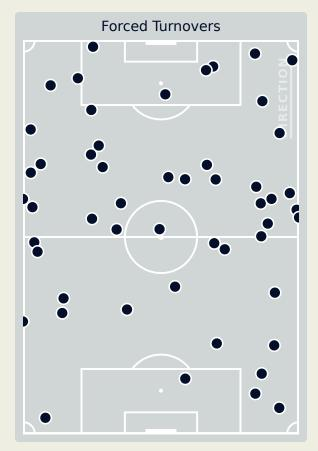


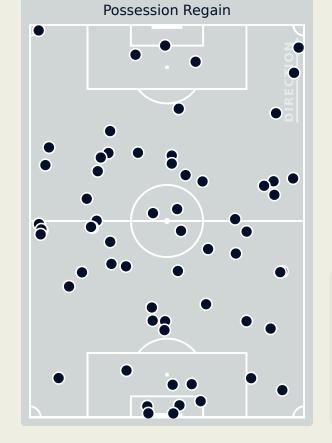




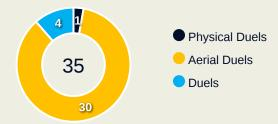


1	Passes
20	Attempts at Goal
	Crosses
19	Clearances





#### **Possession Contests**



## **Most Possession Regains FERNANDEZ Ezequiel** DEFENSIVE MIDFIELD CENTRE RIGHT

#	Player	Total Possession Regains
1	RULLI Geronimo	5
2	DI CESARE Marco	3
3	SOLER Julio	4
4	GARCIA Joaquin	
5	FERNANDEZ Ezequiel	10
8	MEDINA Cristian	3
9	ALVAREZ Julian	1
10	ALMADA Thiago	2
14	HEZZE Santiago	2
16	OTAMENDI Nicolas	10
18	BELTRAN Lucas	3
6	AMIONE Bruno	2
7	ZENON Kevin	2
13	LUJAN Gonzalo	2
15	GONDOU Luciano	2
17	SIMEONE Giuliano	1

#### **Defensive Actions**

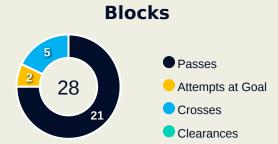




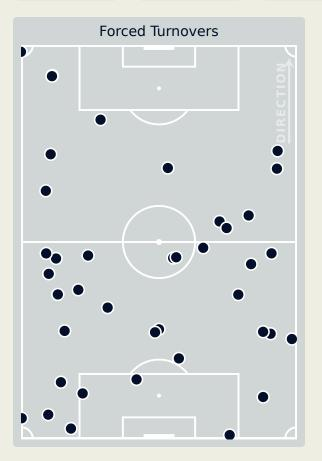


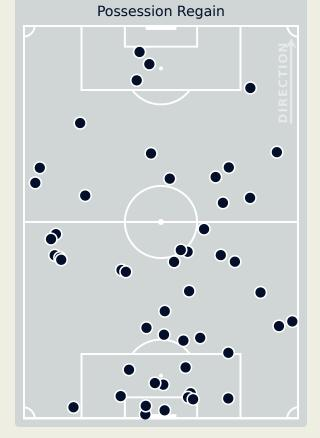


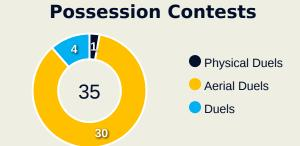








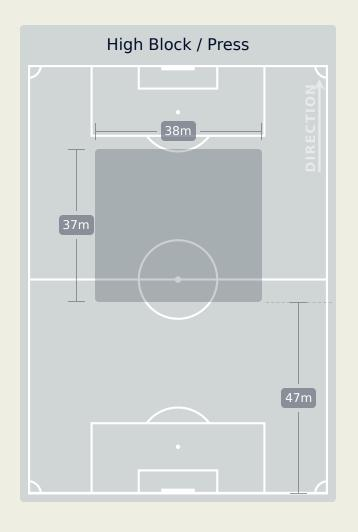


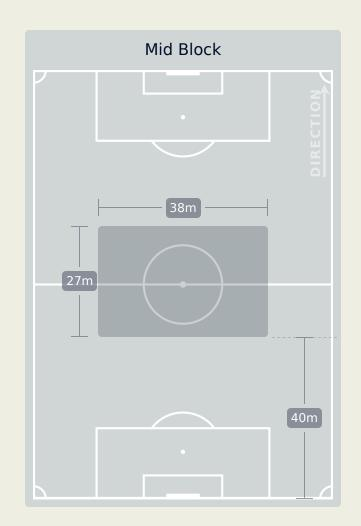


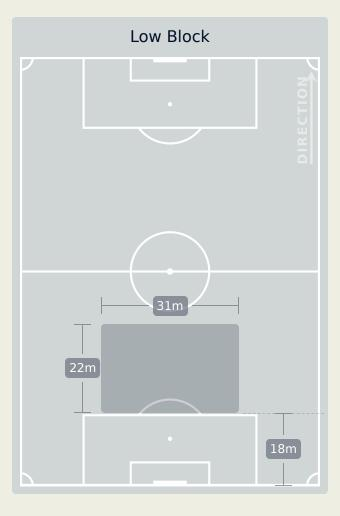


#	Player	Total Possession Regains
1	HUSSEIN HASAN	3
5	AHMED HASAN	4
6	ZAID TAHSEEN	4
7	ALI JASIM	1
8	IBRAHIM BAYESH	5
10	YOUSSEF AMYN	1
14	KARRAR MOHAMMED	4
15	NIHAD MOHAMMED	1
17	MUSTAFA SAADOON	5
18	AYMEN HUSSEIN	3
20	HUSSEIN AMER	5
3	HUSSEIN ALI	2
9	HUSSEIN LAWEND	
11	MUNTADHER MOHAMMED	
13	KARRAR SAAD	1
16	MUNTADHER ABDULAMEER	1

## **Defensive Line Height & Team Length**

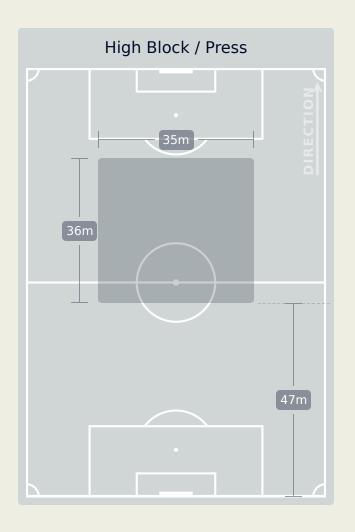


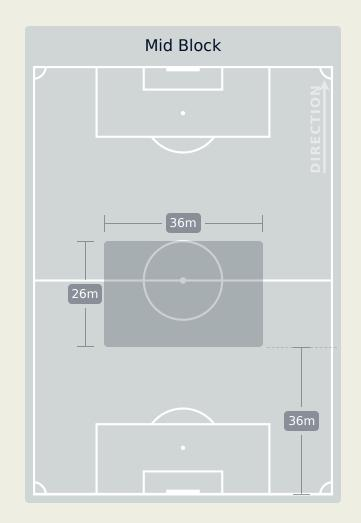


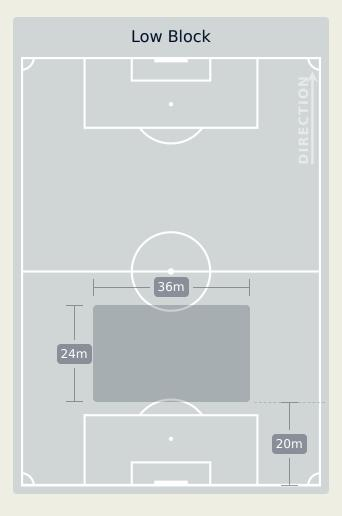


## **Defensive Line Height & Team Length**









#### **Defensive Pressure**

## **Argentina**

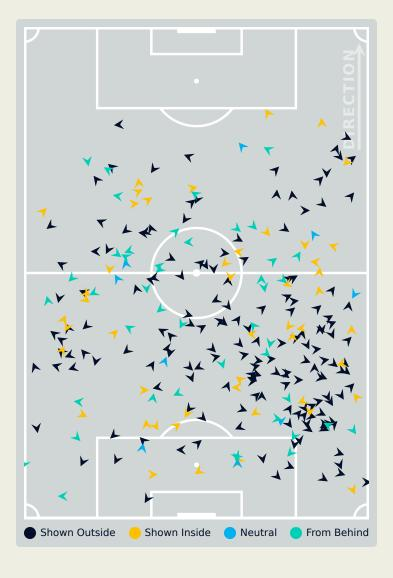






# Most Direct Pressures 7 SOLER Julio LEFT BACK







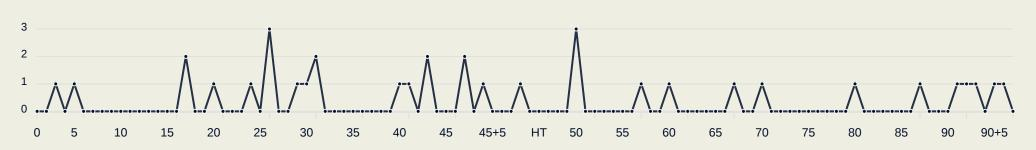
# GOALKEEPING

Argentina 3 - 1 Iraq

## **Goalkeeping Involvement**

## **Argentina**

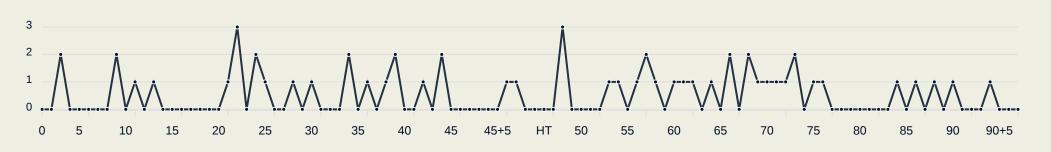
#### **Argentina GK Involvement Timeline**





## Iraq

#### **Iraq GK Involvement Timeline**

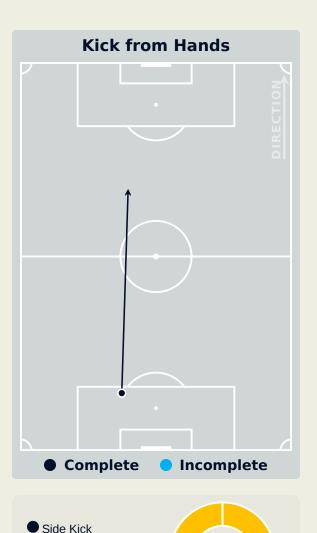




## **Goalkeeping Distribution**

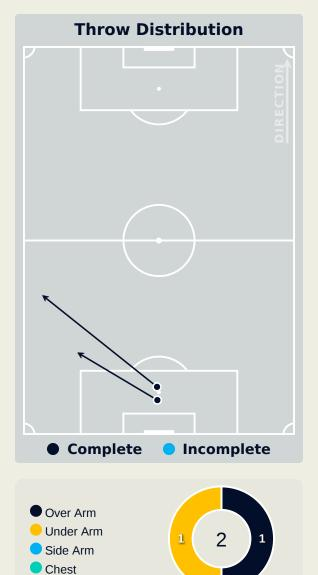
**Kick from Feet** 

# Complete Incomplete Play Onto Play Into Play Around Play Through Play Beyond Other

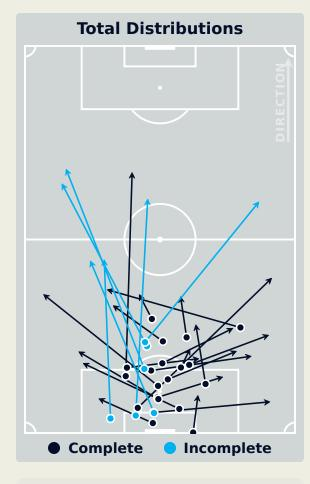


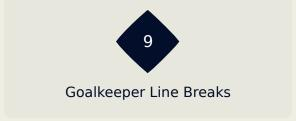
From Hands

Drop Kick



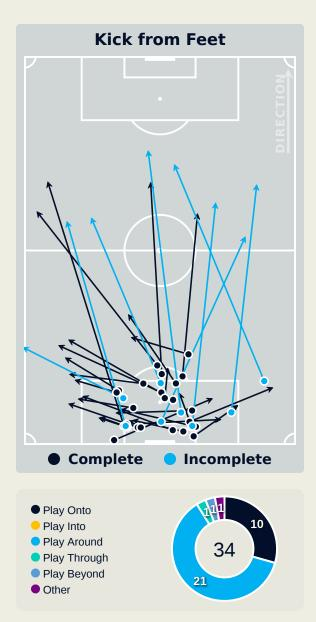




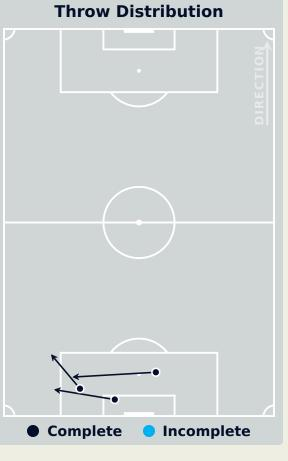


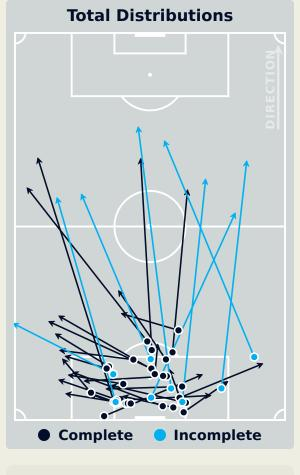
## **Goalkeeping Distribution**

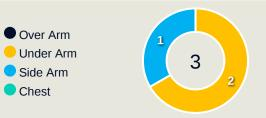







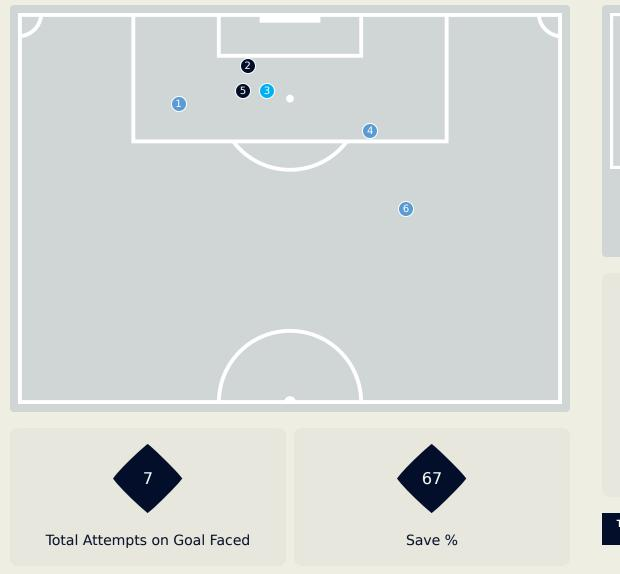


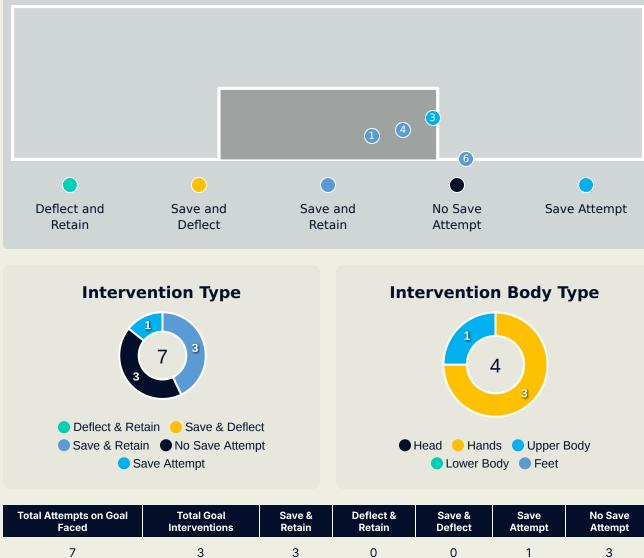






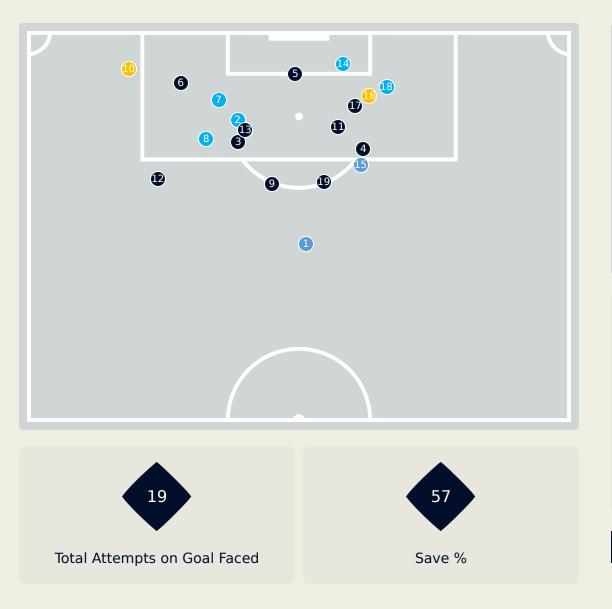
## **Goal Prevention**

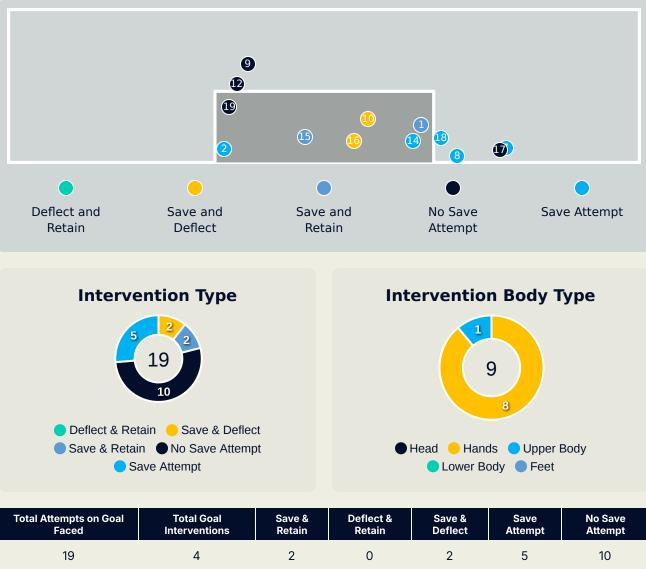




#### **Goal Prevention**




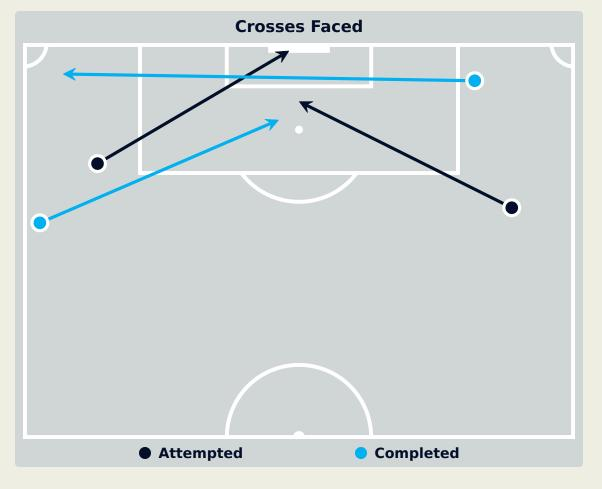




#### **Aerial Control**

## **Argentina**



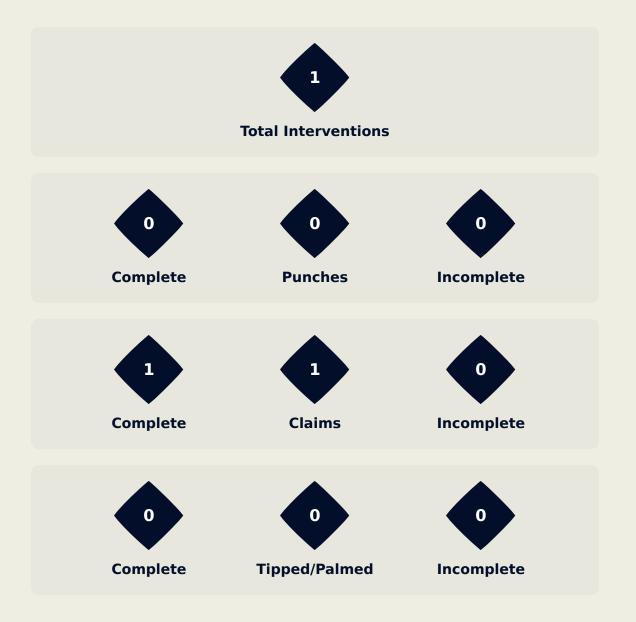


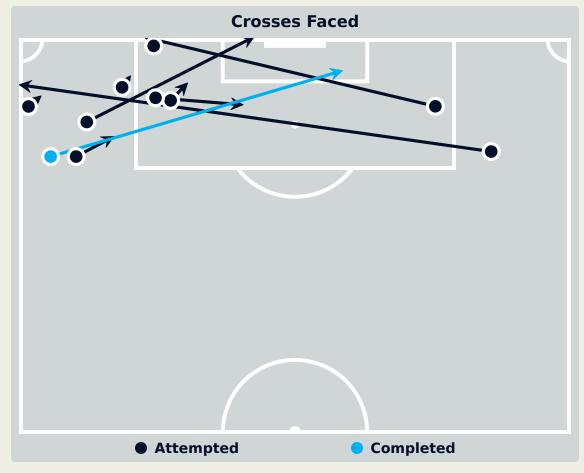
#### **Delivery Types Faced**

Total	In Swing	Out Swing	Driven	Lofted	Cutback	Push
6		3		3		

#### **Aerial Control**

## Iraq





#### **Delivery Types Faced**

Total	In Swing	Out Swing	Driven	Lofted	Cutback	Push
18	4	6	3	2		3



# SET PLAYS

#### **Set Plays**



Free Kicks	
Туре	Total
Direct	12
Direct (on target)	2
Direct (off target)	1
Indirect	

Corners									
Delivery Type	From Left Side	From Right Side	Total						
Direct to Area	4	2	6						
Short									
Edge of Penalty Area	1		1						

Corners	
Delivery Style	Total
Inswing	3
Outswing	2
Driven	

#### **Set Plays**



Free Kicks						
Туре	Total					
Direct	7					
Direct (on target)						
Direct (off target)						
Indirect	3					

# Iraq

Corners										
Delivery Type	From Left Side	From Right Side	Total							
Direct to Area	2		2							
Short										
Edge of Penalty Area										

Corners	
Delivery Style	Total
Inswing	
Outswing	2
Driven	



# INDIVIDUAL DATA IN POSSESSION

#### **In Possession - Distributions**

#	Player	Passes Attempted	Passes Completed	Pass Completion %	Switches of Play	Crosses Attempted	Crosses Completed	Line Breaks Attempted	Line Breaks Completed	Line Break Completion %	Ball Progressions	Take Ons	Step Ins	Attempts at Goal	Goals
1	RULLI Geronimo	26	20	77%	0	0	0	9	4	44%	0	0	0	0	0
2	DI CESARE Marco	66	54	82%	5			13	8	62%					
3	SOLER Julio	29	28	97%		3		2	1	50%	1	1		1	
4	GARCIA Joaquin	29	27	93%				6	6	100%	1		1	1	
5	FERNANDEZ Ezequiel	93	85	91%	1			16	12	75%	1		1	2	1
8	MEDINA Cristian	44	41	93%				9	9	100%	2	1	1	1	
9	ALVAREZ Julian	38	30	79%	1	1		4	3	75%	1	1		3	
10	ALMADA Thiago	57	49	86%	1	5	3	22	18	82%	1	1		6	1
14	HEZZE Santiago	65	64	98%				16	16	100%					
16	OTAMENDI Nicolas	68	65	96%	1			14	13	93%	3		3	1	
18	BELTRAN Lucas	18	15	83%				3	2	67%					
6	AMIONE Bruno	19	15	79%				7	7	100%					
7	ZENON Kevin	21	19	90%		7	2	6	4	67%	1	1			
13	LUJAN Gonzalo	19	17	89%				3	3	100%					
15	GONDOU Luciano	12	10	83%				2	1	50%				3	1
17	SIMEONE Giuliano	22	20	91%		2		5	4	80%				1	

#### **In Possession - Offers & Receptions**

			Offer movement types							
# Player	Total Offers	In Front	In Between	Out to In	In to Out	In Behind	No Movement	Offers Received		
1 RULLI Geronimo	12						12	6		
2 DI CESARE Marco	37	2	1				34	19		
3 SOLER Julio	12			1		8	3	5		
4 GARCIA Joaquin	9	2			1	1	5	1		
5 FERNANDEZ Ezequiel	49	25	16	3	2		3	25		
8 MEDINA Cristian	86	21	38	3	4	11	9	26		
9 ALVAREZ Julian	12	1	7			3	1	8		
10 ALMADA Thiago	64	12	27	3	5	6	11	34		
14 HEZZE Santiago	47	28	4				15	27		
16 OTAMENDI Nicolas	10	2					8	5		
18 BELTRAN Lucas	26	8	12			6		8		
6 AMIONE Bruno	4		1	1		1	1	1		
7 ZENON Kevin	6				1	4	1	3		
13 LUJAN Gonzalo										
15 GONDOU Luciano	30	2	17			11		12		
17 SIMEONE Giuliano	31	2	2	1	4	11	11	13		

#### **In Possession - Distributions**



# Player	Passes Attempted	Passes Completed	Pass Completion %	Switches of Play	Crosses Attempted	Crosses Completed	Line Breaks Attempted	Line Breaks Completed	Line Break Completion %	Ball Progressions	Take Ons	Step Ins	Attempts at Goal	Goals
1 HUSSEIN HASAN	37	29	78%	0	0	0	13	6	46%	0	0	0	0	0
5 AHMED HASAN	34	26	76%		3	2	19	14	74%	1		1		
6 ZAID TAHSEEN	43	31	72%	1			16	8	50%	1	1		1	
7 ALI JASIM	23	17	74%	1	1	1	8	6	75%	2	1	1		
8 IBRAHIM BAYESH	15	13	87%				3	1	33%	1		1		
10 YOUSSEF AMYN	17	15	88%				1	1	100%	3	3			
14 KARRAR MOHAMMED	23	18	78%				7	5	71%	1	1			
15 NIHAD MOHAMMED	14	8	57%		1		6	3	50%				1	
17 MUSTAFA SAADOON	23	19	83%	1			8	4	50%	1		1		
18 AYMEN HUSSEIN	10	7	70%		1		4	1	25%				2	1
20 HUSSEIN AMER	32	30	94%	1			5	3	60%					
3 HUSSEIN ALI	15	11	73%				5	2	40%	2	1	1		
9 HUSSEIN LAWEND														
11 MUNTADHER MOHAMMED	9	7	78%				1						1	
13 KARRAR SAAD	2	2	100%										1	
16 MUNTADHER ABDULAMEER	6	5	83%				1	1	100%					

#### **In Possession - Offers & Receptions**



			Offer movement types							
# Player	Total Offers	In Front	In Between	Out to In	In to Out	In Behind	No Movement	Offers Received		
1 HUSSEIN HASAN	5						5	3		
5 AHMED HASAN	36	10	2		1	6	17	9		
6 ZAID TAHSEEN	17					1	16	8		
7 ALI JASIM	15	1	4		1	4	5	7		
8 IBRAHIM BAYESH	33	11	10	1	2	4	5	10		
10 YOUSSEF AMYN	29	3	10	1	3	5	7	11		
14 KARRAR MOHAMMED	6	3					3	4		
15 NIHAD MOHAMMED	7	1				4	2	3		
17 MUSTAFA SAADOON	4				1	1	2	1		
18 AYMEN HUSSEIN	46	1	10	2	2	28	3	8		
20 HUSSEIN AMER	7	1					6	1		
3 HUSSEIN ALI	3					2	1	1		
9 HUSSEIN LAWEND	1						1			
11 MUNTADHER MOHAMMED	6	3	1			1	1	3		
13 KARRAR SAAD	1						1	1		
16 MUNTADHER ABDULAMEER	6	1			2	2	1	1		



# INDIVIDUAL DATA OUT OF POSSESSION

#### **Out of Possession**

#	Player	Tackles Made / Won	Blocks	Interceptions	Pressing Direct	Pressing Indirect	Duels Won - Aerial	Duels Won - Physical	Possession Contests won	Clearances	Loose Ball Receptions	Pushing On	Pushing On into Pressing	Possession Regains	Possession Interrupted
1	RULLI Geronimo	0 / 0	0	0	0	0	0	0	0	2	2	0	0	5	2
2	DI CESARE Marco	3 / 1		1	5	4				6	5	19	2	3	4
3	SOLER Julio	2/0	3		7	2				4	3	2	2	4	2
4	GARCIA Joaquin	2/0			2					1		12	2		1
5	FERNANDEZ Ezequiel	4/3	5	2	6	9				1	6	17	4	10	2
8	MEDINA Cristian	1/0	2	1	2	20	1		1		6	27	16	3	
9	ALVAREZ Julian	2/0	2		3	14	1		3		9	8	3	1	1
10	ALMADA Thiago	2/1	1		3	11					5	11	3	2	
14	HEZZE Santiago	1/0	1		2	8	2		2	2	9	11	3	2	3
16	OTAMENDI Nicolas		1	1		4	8		8	5	2	4	1	10	1
18	BELTRAN Lucas	2/2	1		4	11	1	1	2		2	6	4	3	1
6	AMIONE Bruno	1/1	1		1	4					2	5	1	2	
7	ZENON Kevin	1/1			2	2					1	2	2	2	
13	LUJAN Gonzalo		1		1	3	1		1		4	7	3	2	
15	GONDOU Luciano	2/1	1		3	6	2		2		2	5	3	2	
17	SIMEONE Giuliano	1/1	1		2	13			1	1	3	9	8	1	2

#### **Out of Possession**



#	Player	Tackles Made / Won	Blocks	Interceptions	Pressing Direct	Pressing Indirect	Duels Won - Aerial	Duels Won - Physical	Possession Contests won	Clearances	Loose Ball Receptions	Pushing On	Pushing On into Pressing	Possession Regains	Possession Interrupted
1	HUSSEIN HASAN	0 / 0	0	0	0	0	0	0	0	0	2	0	0	3	0
5	AHMED HASAN	5 / 1	3	2	10	10	3		3		4	15	6	4	2
6	ZAID TAHSEEN	2 / 1			1	4				6	5	17		4	1
7	ALI JASIM	1/0	1		4	13			1		1	5	2	1	2
8	IBRAHIM BAYESH	7/3	3	2	10	38				1	1	23	15	5	3
10	YOUSSEF AMYN	4 / 1			4	13					3	12	6	1	
14	KARRAR MOHAMMED	7/1	7		14	27	2		2	1	4	24	3	4	6
15	NIHAD MOHAMMED		4		2	21	1		1	1	6	8	3	1	3
17	MUSTAFA SAADOON	5 / 1	2	1	2	10	1		1	5	2	14	6	5	2
18	AYMEN HUSSEIN	2/0		1	4	19	6		6	2	2	27	10	3	1
20	HUSSEIN AMER	1/0	6	2	2	4	1		1	7	4	9	1	5	7
3	HUSSEIN ALI	3/1	2	1	1	5				2	3	16	4	2	2
9	HUSSEIN LAWEND					4						6	3		
11	MUNTADHER MOHAMMED	1/0			6	14				1	1	5	3		2
13	KARRAR SAAD	1/0		1	1	3						4		1	1
16	MUNTADHER ABDULAMEER	1/0	2		5	16					2	4	3	1	1

**FIFA**<sup>®</sup> 2024

# INDIVIDUAL DATA PHYSICAL

## **Physical Data**

#	Player	Total Distance (m)	Zone 1: 0-7 km/h (m)	Zone 2: 7-15 km/h (m)	Zone 3: 15-20 km/h (m)	Zone 4: 20-25 km/h (m)	Zone 5: 25+ km/h (m)	High Speed Runs (Zone 4)	Sprints (Zone 5)	Top Speed (km/h)
1	RULLI Geronimo	5331.5	4416.4	856.0	56.3	2.8				20.5
2	DI CESARE Marco	10696.6	4686.7	4504.9	983.4	401.0	120.6	52.0	11.0	29.9
3	SOLER Julio	6404.5	2863.6	2547.6	680.7	219.3	93.4	36.0	8.0	30.8
4	GARCIA Joaquin	7046.7	2605.0	3096.8	845.1	334.8	165.1	46.0	10.0	31.5
5	FERNANDEZ Ezequiel	10657.3	4231.4	4567.7	1487.0	340.0	31.2	36.0	2.0	30.4
8	MEDINA Cristian	11065.9	4905.3	4016.2	1307.5	666.2	170.7	90.0	17.0	31.9
9	ALVAREZ Julian	10437.7	4227.7	4330.4	1237.5	398.0	244.0	62.0	17.0	32.7
10	ALMADA Thiago	9278.1	3888.0	3787.4	1095.2	457.4	50.1	48.0	8.0	27.7
14	HEZZE Santiago	7053.0	2372.8	3394.6	985.1	260.6	39.8	31.0	3.0	27.9
16	OTAMENDI Nicolas	9653.0	4304.3	3850.2	1053.8	363.1	81.6	42.0	6.0	28.7
18	BELTRAN Lucas	4762.3	1939.7	1919.9	608.4	228.3	66.0	38.0	7.0	28.6
6	AMIONE Bruno	1295.5	448.5	556.7	216.6	36.4	37.3	7.0	1.0	32.0
7	ZENON Kevin	4250.1	1564.6	1552.5	579.7	383.8	169.6	44.0	14.0	30.6
13	LUJAN Gonzalo	3748.3	1708.4	1475.3	380.9	140.3	43.3	20.0	4.0	27.8
15	GONDOU Luciano	3957.7	1440.4	1683.6	455.4	261.1	117.3	35.0	10.0	30.8
17	SIMEONE Giuliano	6419.0	2697.6	2432.0	766.2	322.7	200.5	49.0	12.0	33.5

## **Physical Data**



#	Player	Total Distance (m)	Zone 1: 0-7 km/h (m)	Zone 2: 7-15 km/h (m)	Zone 3: 15-20 km/h (m)	Zone 4: 20-25 km/h (m)	Zone 5: 25+ km/h (m)	High Speed Runs (Zone 4)	Sprints (Zone 5)	Top Speed (km/h)
1	HUSSEIN HASAN	5151.1	4364.6	714.6	63.3	8.6	0	1.0	0	21.1
5	AHMED HASAN	9694.5	4510.1	3341.4	1041.4	531.1	270.5	81.0	19.0	32.3
6	ZAID TAHSEEN	9424.5	4124.0	3851.3	1097.5	326.6	25.1	45.0	4.0	26.9
7	ALI JASIM	10996.4	3579.6	4897.1	1766.6	606.8	146.3	73.0	16.0	29.3
8	IBRAHIM BAYESH	8840.3	3293.1	3805.6	1244.2	439.2	58.2	54.0	9.0	28.7
10	YOUSSEF AMYN	10776.4	4330.9	4312.1	1348.8	580.6	204.0	81.0	16.0	33.7
14	KARRAR MOHAMMED	9165.7	3775.3	3970.5	1052.3	334.2	33.4	45.0	5.0	29.3
15	NIHAD MOHAMMED	6688.9	2584.7	2689.4	906.7	359.3	148.8	59.0	11.0	34.5
17	MUSTAFA SAADOON	6154.2	3263.0	2002.9	539.9	238.3	110.1	36.0	10.0	31.6
18	AYMEN HUSSEIN	9548.8	5315.2	2667.9	855.1	537.7	173.0	68.0	18.0	33.0
20	HUSSEIN AMER	9588.6	4309.4	4051.9	913.9	242.6	70.8	36.0	7.0	29.3
3	HUSSEIN ALI	3985.3	1536.9	1638.9	524.0	202.5	82.9	27.0	7.0	30.4
9	HUSSEIN LAWEND	1483.2	388.4	708.4	221.0	119.9	45.5	18.0	5.0	29.9
11	MUNTADHER MOHAMMED	4414.8	1398.7	1847.6	822.9	305.0	40.5	33.0	5.0	29.2
13	KARRAR SAAD	1513.6	336.3	867.1	186.8	108.9	14.3	13.0	2.0	26.5
16	MUNTADHER ABDULAMEER	2157.3	793.2	779.0	433.0	124.9	27.3	18.0	3.0	31.3

