



1st Round - Match 1 01 February 2023 20:00 Kick Off Tangier Stadium

POST MATCH SUMMARY REPORT

Match Summary - Teams



Al Ahly FC

STARTING

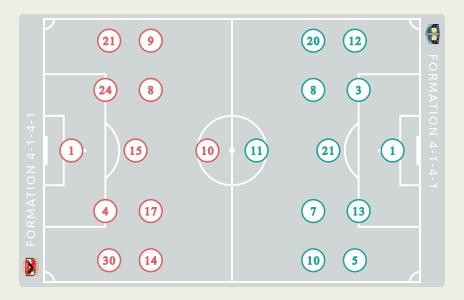
- MOHAMED ELSHENAWY (C)
- MAHMOUD METWALY
- HAMDY FATHY **4 80'**
- AHMED ABDELKADER **₽** 75'
- **⊕** 56' **♣** 80' MOHAMED SHERIF
- **HUSSEIN ELSHAHAT** ⊕ 45+2'

 ↓ 75'
- **DIENG Aliou** 15
- AMRO ELSOULIA ₩ 83'
- MAALOUL Ali
- MOHAMED ABDELMONEIM
- MOHAMED HANY

SUBSTITUTES

- **GK ALILOTFY**
- HAMZA ALAA 33
- KHALED ABDELFATTAH
- **RAMY RABIA**
- YASSER IBRAHIM
- KAHRABA ↑ 80'
- MARAWAN ATTIA **1** 80' 13
- MOHAMED AFSHA **1** 83
- TAU Percy **1** 75' **3** 86'
- TAHER MOHAMED **1** 75' 27
- MOHAMED FAKHRY 34
- MOHAMED ASHRAF





Distribution in the Final Third



Auckland City FC

90'



STARTING

- TRACEY Conor GK
- MITCHELL Adam
- **BOXALL Nikko** 5
- (C) HOWIESON Cameron MF
- **GARRIGA** Gerard MF 8
- MANICKUM Dylan FW 10
- DE VRIES Ryan **♣** 71' FW 11
- MURATI Regont DF 12
- LOBO Nathan DF 13
- **4** 55' **TADE** Emiliano FW 20
 - **DEN HEIJER Michael** MF 21

SUBSTITUTES

- DOCKERTY Finn GK 18 24 **BROWN Cameron**
- - **ILICH Mario** MF 2
- **GRAY Christian** DF
- KILKOLLY Angus **↑** 71' FW
 - ↑ 71' VALE Jordan DF 14
 - CAREY Aidan DF 15
 - LEE Joseph FW 16
 - **DRAKE Reid** MF 17
- **GILLION William 1** 55' FW 19
 - **ELLIS Matthew** MF 23
 - DF IWATA Takuya 25

Match Summary - Key Statistics

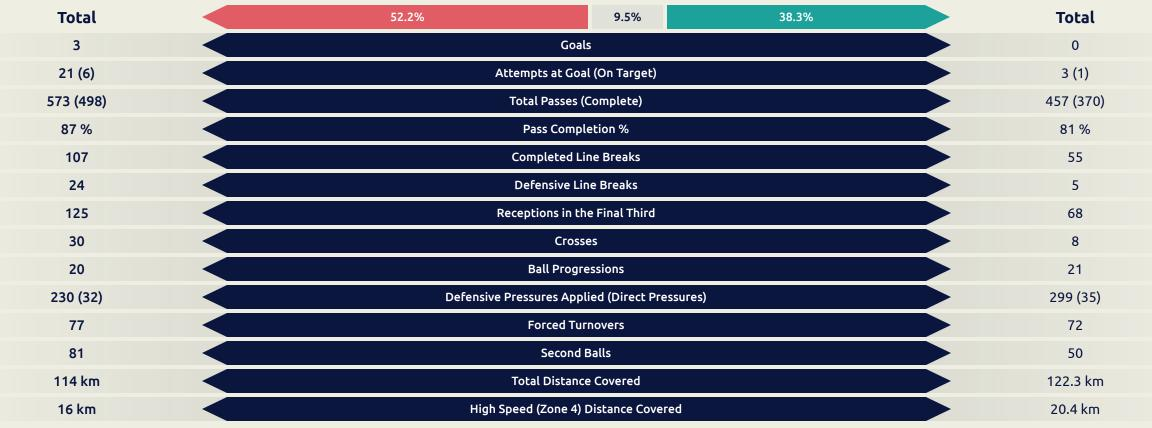




Auckland City FC



Possession



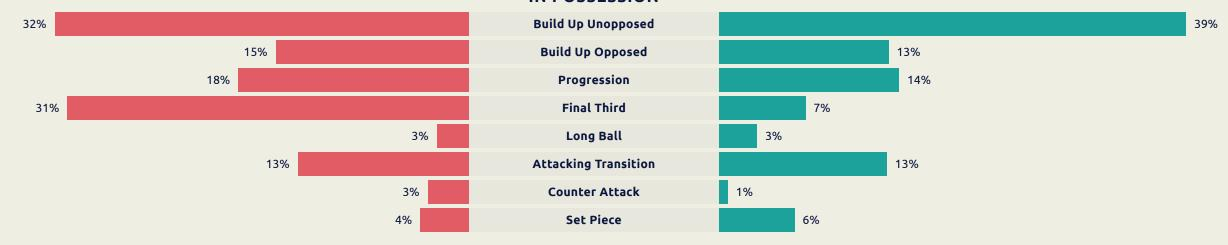


Phases of Play

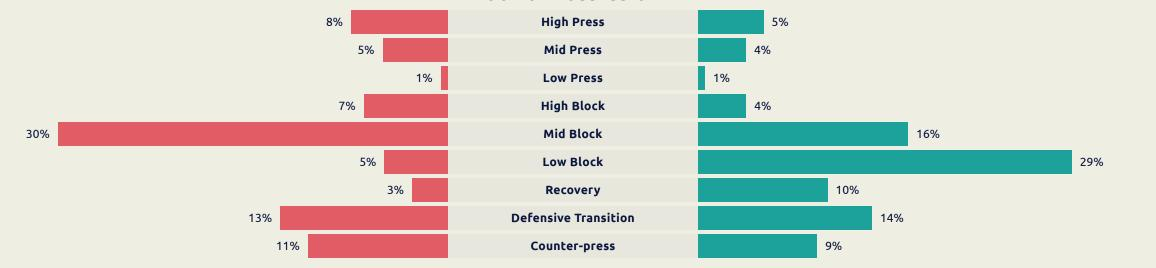




IN POSSESSION



OUT OF POSSESSION





• • • • • • • • • • • • • • • •

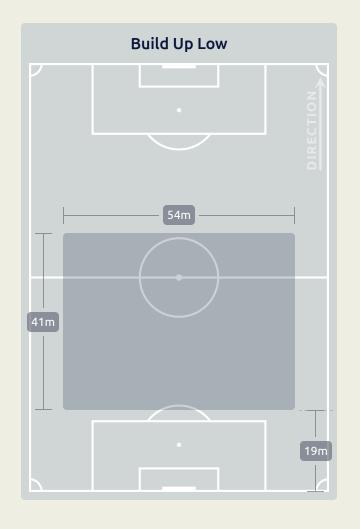
IN POSSESSION

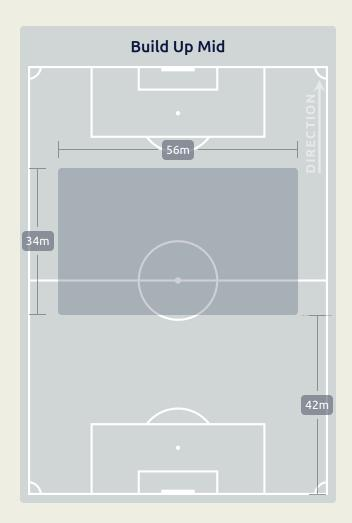


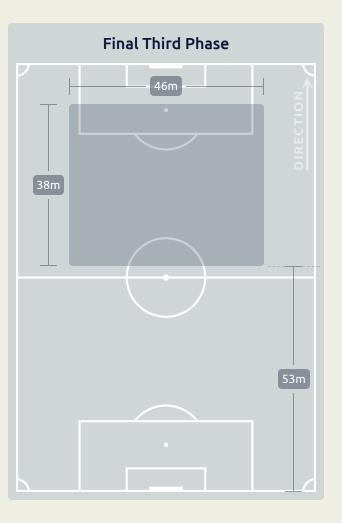
. 🛊 🔸

In Possession Line Height & Team Length





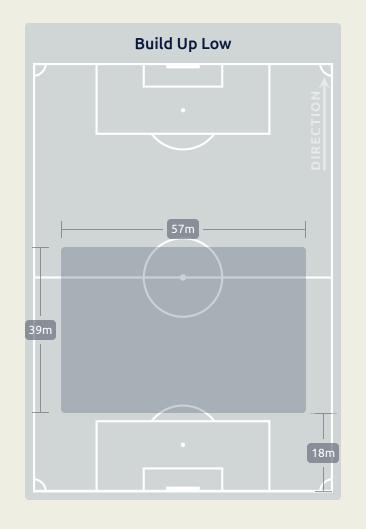


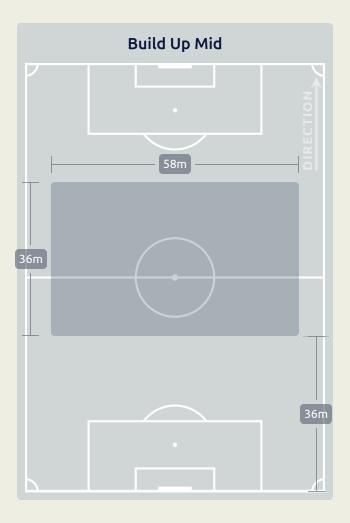


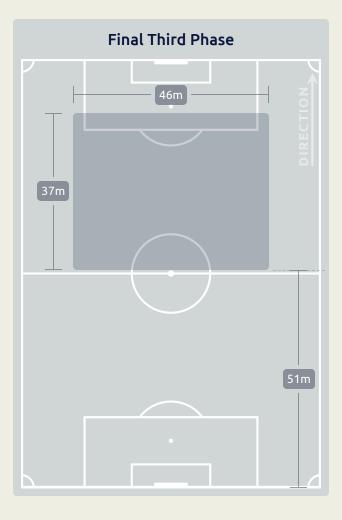
In Possession Line Height & Team Length



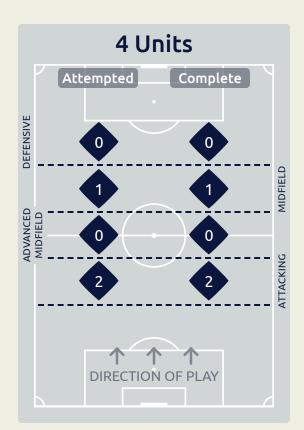













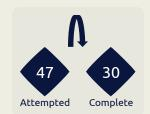
Attempted Line Breaks 3
Inside Shape 1
Outside Shape 2

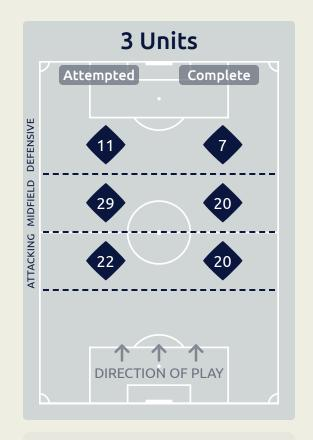
Attempted Line Breaks

132

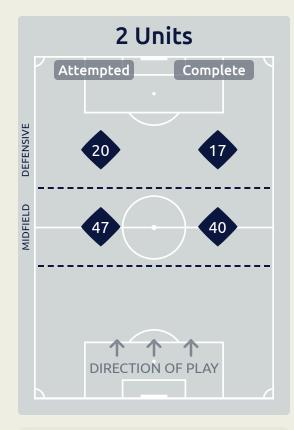






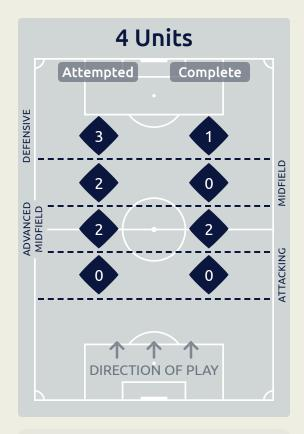


Attempted Line Breaks	62
Inside Shape	42
Outside Shape	20



Attempted Line Breaks	67
Inside Shape	34
Outside Shape	33





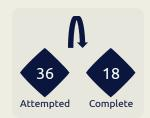
Attempted Line Breaks 7
Inside Shape 4
Outside Shape 3

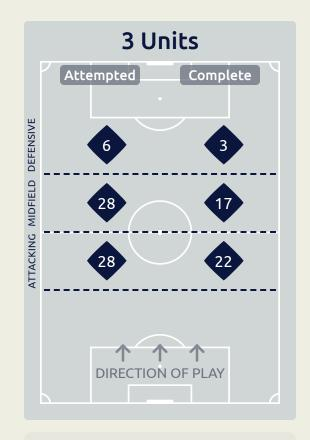
Attempted Line Breaks

88

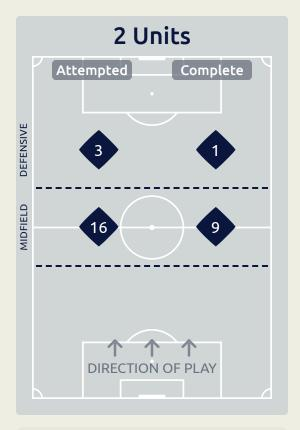








Attempted Line Breaks	62
Inside Shape	42
Outside Shape	20



Attempted Line Breaks	19
Inside Shape	17
Outside Shape	2





						4 Ur	nits			3 Units		2 L	Inits		Direction		D	istribution [.]	Туре
#	Player	Line Breaks Attempted	Line Breaks Completed	Line Break Completion %	Attacking Line	Attacking Midfield Line	Midfield Line	Defensive Line	Attacking Line	Midfield Line	Defensive Line	Midfield Line	Defensive Line	Through	Around	Over	Pass	Cross	Ball Progression
1	MOHAMED ELSHENAWY	14	10	71%	1				3	6	2	2		1	2	11	14		
4	MAHMOUD METWALY	8	5	62%					1	3	2	2		1	1	6	8		
8	HAMDY FATHY	7	6	85%					1	1	1	3	1	3	3	1	7		
9	AHMED ABDELKADER	10	8	80%			1		1	2		2	4	4	4	2	6		4
10	MOHAMED SHERIF	1											1	1			1		
14	HUSSEIN ELSHAHAT	14	11	78%						3	1	5	5	4	6	4	12	1	1
15	DIENG Aliou	17	15	88%					3	3		9	2	9	8		16		1
17	AMRO ELSOULIA	8	6	75%						1	2	4	1	1	3	4	8		
21	MAALOUL Ali	20	17	85%					4	4	2	8	2	2	10	8	20		
24	MOHAMED ABDELMONEIM	16	16	100%	1				7	3		5		2	8	6	15		1
30	MOHAMED HANY	11	9	81%					2	2		5	2	2	6	3	10	1	
7	KAHRABA	1										1		1			1		
13	MARAWAN ATTIA																		
19	MOHAMED AFSHA	2	1	50%							1	1		1		1	2		
23	TAU Percy	2	2	100%						1			1		2		2		
27	TAHER MOHAMED	1	1	100%									1			1			1

Auckland City FC



						4 U	nits		3 Units		2 Units		Direction			Distribution Type		Туре	
#	Player	Line Breaks Attempted	Line Breaks Completed	Line Break Completion %	Attacking Line	Attacking Midfield Line	Midfield Line	Defensive Line	Attacking Line	Midfield Line	Defensive Line	Midfield Line	Defensive Line	Through	Around	Over	Pass	Cross	Ball Progression
1	TRACEY Conor	14	8	57%		1			5	7		1		2	2	10	14		
3	MITCHELL Adam	14	9	64%				1	7	2	2	2		3	4	7	13		1
5	BOXALL Nikko	16	11	68%				1	6	7		1	1	3	9	4	15		1
7	HOWIESON Cameron	8	5	62%			1		2	3		1	1		3	5	8		
8	GARRIGA Gerard	9	6	66%					1	2	1	5		4	3	2	9		
10	MANICKUM Dylan	2	1	50%				1				1		1	1		2		
11	DE VRIES Ryan	2	1	50%						1		1		1		1	2		
12	MURATI Regont	3	1	33%			1		1		1				1	2	3		
13	LOBO Nathan	4	2	50%					1	1	1	1		1	2	1	2		2
20	TADE Emiliano	2	1	50%						1			1	1	1		2		
21	DEN HEIJER Michael	10	7	70%		1			3	3	1	2		3	4	3	10		
9	KILKOLLY Angus	1	1	100%					1							1	1		
14	VALE Jordan	2	1	50%						1		1			2		2		
16	LEE Joseph																		
17	DRAKE Reid																		
19	GILLION William	1	1	100%					1					1			1		

Passing Networks





#	Passes From \bigvee to \Longrightarrow	MOHAMED ELSHENAWY	MAHMOUD METWALY	HAMDY FATHY	AHMED ABDELKADER	MOHAMED SHERIF	HUSSEIN ELSHAHAT	DIENG Aliou	AMRO ELSOULIA	MAALOUL Ali	MOHAMED ABDELMONEIM	MOHAMED HANY	KAHRABA	MARAWAN ATTIA	MOHAMED AFSHA	TAU Percy	TAHER MOHAMED
1	MOHAMED ELSHENAWY		1	1	2		1	3	4	2	2	1					
4	MAHMOUD METWALY	6		1	3		3	2	2	4	9	11		1		2	
8	HAMDY FATHY		1		5		1	6	1	8	2	6					
9	AHMED ABDELKADER	1	2	4		0	6	3	5	18	1	1					
10	MOHAMED SHERIF				4		1										
14	HUSSEIN ELSHAHAT		2	4	2	1		2	2	1	1	7					
15	DIENG Aliou		7	3	9	1	3		5	9	7	10		3		1	
17	AMRO ELSOULIA		2	2	3	1	3	5		8	2	1				1	1
21	MAALOUL Ali	3	2	9	12	4	1	11	4		11	3	1	2	2		3
24	MOHAMED ABDELMONEIM	6	10	1	7		3	2	3	8		7	0	2		2	1
30	MOHAMED HANY	1	12	2			9	6	2	2	8		0	1		1	
7	KAHRABA									1				1	0	1	
13	MARAWAN ATTIA		1					4		2	2	2	0		3	1	
19	MOHAMED AFSHA							2		1				1		2	1
23	TAU Percy		1					2			1	2	1		2		0
27	TAHER MOHAMED								1	1				3	1		

Top 5 Player to Player Passers								
Player	Passed To	% of Total Team Passes						
AHMED ABDELKADER	MAALOUL Ali	3.8%						
MAALOUL Ali	AHMED ABDELKADER	2.5%						
MOHAMED HANY	MAHMOUD METWALY	2.5%						
MAHMOUD METWALY	MOHAMED HANY	2.3%						
MAALOUL Ali	MOHAMED ABDELMONEIM	2.3%						

Passing Networks

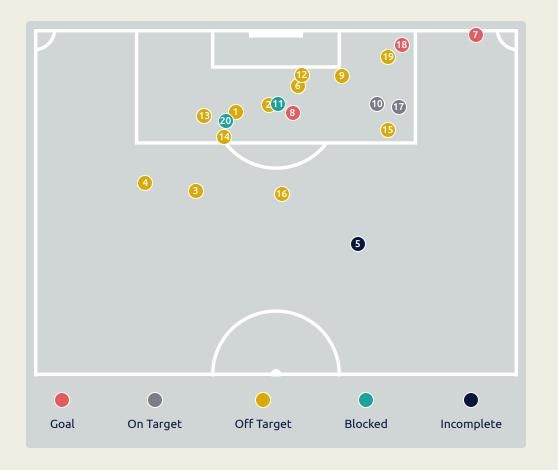
Auckland City FC

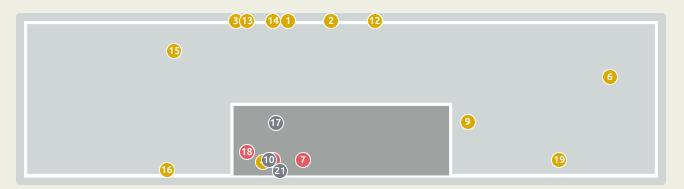


#	Passes From ↓ to →	TRACEY Conor	MITCHELL Adam	BOXALL Nikko	HOWIESON Cameron	GARRIGA Gerard	MANICKUM Dylan	DE VRIES Ryan	MURATI Regont	LOBO Nathan	TADE Emiliano	DEN HEIJER Michael	KILKOLLY Angus	VALE Jordan	LEE Joseph	DRAKE Reid	GILLION William
1	TRACEY Conor		10	6	1			1	2	2		4				1	2
3	MITCHELL Adam	8		11	5	3	2		3		3	15		1			
5	BOXALL Nikko	10	17		9	1				5		14		2			4
7	HOWIESON Cameron		3	7		2	4	2		8	1	8		1	1	1	
8	GARRIGA Gerard		5	5	2		1	4		1		2					
10	MANICKUM Dylan				1	1		0	1	2	2		1				
11	DE VRIES Ryan			2	2	1			2	1	2	2					
12	MURATI Regont		7			2	2	0		0	1	2					
13	LOBO Nathan		2	2	7	3	1	2	0		2	0					
20	TADE Emiliano	1	1	2				2	1	1		0					
21	DEN HEIJER Michael	1	12	16	7	3	2	3	7	1	4		1	1	1		
9	KILKOLLY Angus				1							0		0	0		1
14	VALE Jordan			1	2								1		0		
16	LEE Joseph															0	0
17	DRAKE Reid													1	0		0
19	GILLION William			2		1								1			

Top 5 Player to Player Passers										
Player	Passed To	% of Total Team Passes								
BOXALL Nikko	MITCHELL Adam	4.7%								
DEN HEIJER Michael	BOXALL Nikko	4.5%								
MITCHELL Adam	DEN HEIJER Michael	4.2%								
BOXALL Nikko	DEN HEIJER Michael	3.9%								
DEN HEIJER Michael	MITCHELL Adam	3.3%								







Key	Outcome	Shots
•	Goals	3
•	On Target	3
	Off Target	12
•	Blocked	2
•	Incomplete	1



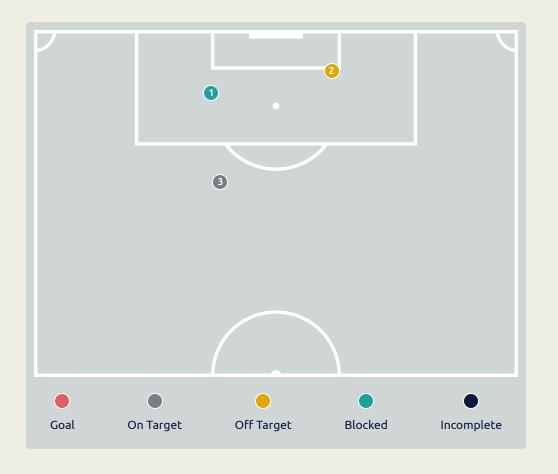


Time	Player	Outcome	Body Part	Delivery Type
5	10 MOHAMED SHERIF	Off Target	Right Foot	Pass
22	8 HAMDY FATHY	Deflected Off Target - Defensive Event	Head	Corner
23	8 HAMDY FATHY	Off Target	Right Foot	Pass
25	9 AHMED ABDELKADER	Off Target - Saved	Right Foot	Pass
36	15 DIENG Aliou	Incomplete	Right Foot	Pass
38	10 MOHAMED SHERIF	Off Target	Right Foot	Cross
46	14 HUSSEIN ELSHAHAT	On Target - Goal	Right Foot	Pass
55	10 MOHAMED SHERIF	On Target - Goal	Right Foot	Pass
65	10 MOHAMED SHERIF	Off Target	Right Foot	Pass
68	14 HUSSEIN ELSHAHAT	On Target - Saved	Right Foot	Other
68	14 HUSSEIN ELSHAHAT	Incomplete - Blocked	Left Foot	Pass
69	8 HAMDY FATHY	Deflected Off Target - Defensive Event	Right Foot	Cross
70	17 AMRO ELSOULIA	Deflected Off Target - Defensive Event	Right Foot	Corner
73	9 AHMED ABDELKADER	Off Target	Right Foot	Pass
80	23 TAU Percy	Off Target	Left Foot	Pass
84	19 MOHAMED AFSHA	Off Target	Right Foot	Pass
84	23 TAU Percy	On Target - Saved	Left Foot	Cross



Time	Player	Outcome	Body Part	Delivery Type
85	23 TAU Percy	On Target - Goal	Right Foot	Pass
90	23 TAU Percy	Deflected Off Target - Defensive Event	Left Foot	Pass
97	19 MOHAMED AFSHA	Incomplete - Blocked	Right Foot	Freekick
97	13 MARAWAN ATTIA	On Target - Saved	Right Foot	Loose Ball







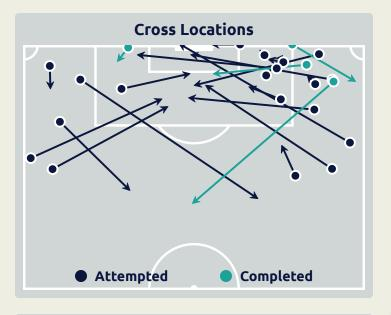
Key	Outcome	Shots
•	Goals	0
•	On Target	1
•	Off Target	1
•	Blocked	1
•	Incomplete	0

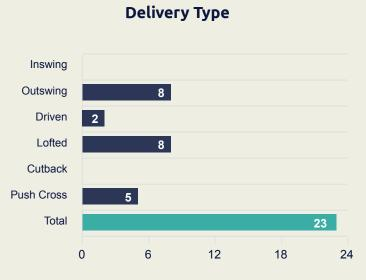


Time	Player	Outcome	Body Part	Delivery Type
18	20 TADE Emiliano	Incomplete - Blocked	Right Foot	Pass
68	3 MITCHELL Adam	Off Target	Head	Freekick
89	19 GILLION William	On Target - Saved	Right Foot	Ball Progression

Crosses (Open Play)





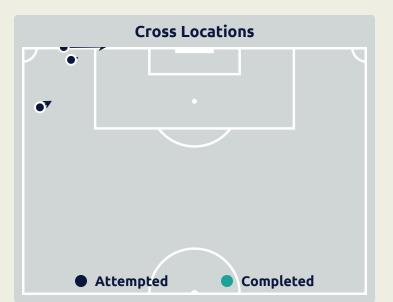






								GP THE CENT
#	Player	Inswing	Outswing	Driven	Lofted	Cutback	Push Cross	Total Attempted
1	MOHAMED ELSHENAWY							
4	MAHMOUD METWALY							
8	HAMDY FATHY							
9	AHMED ABDELKADER							
10	MOHAMED SHERIF							
14	HUSSEIN ELSHAHAT		1	2	1		2	6
15	DIENG Aliou							
17	AMRO ELSOULIA				2			2
21	MAALOUL Ali				3		1	4
24	MOHAMED ABDELMONEIM							
30	MOHAMED HANY		7		2			9
7	KAHRABA							
13	MARAWAN ATTIA							
19	MOHAMED AFSHA							
23	TAU Percy							
27	TAHER MOHAMED						2	2

Crosses (Open Play)













#	Player	Inswing	Outswing	Driven	Lofted	Cutback	Push Cross	Total Attempted
1	TRACEY Conor	0	0	0	0	0	0	0
3	MITCHELL Adam							
5	BOXALL Nikko							
7	HOWIESON Cameron		1					1
8	GARRIGA Gerard							
10	MANICKUM Dylan							
11	DE VRIES Ryan							
12	MURATI Regont							
13	LOBO Nathan			2				2
20	TADE Emiliano							
21	DEN HEIJER Michael							
9	KILKOLLY Angus							
14	VALE Jordan							
16	LEE Joseph							
17	DRAKE Reid							
19	GILLION William							

Offering to Receive

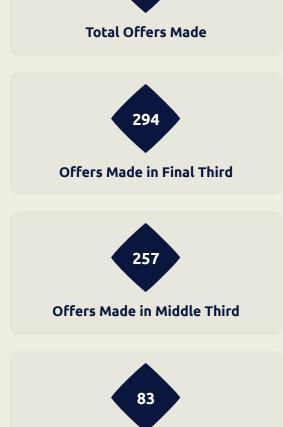


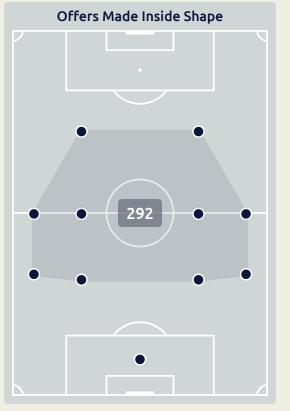


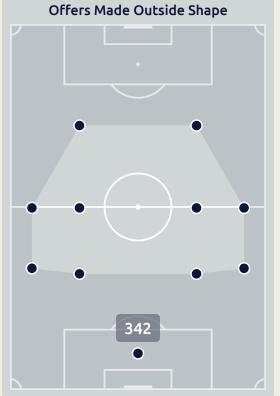












#	Player	Offers Made	Offers Received	% Made & Received
1	MOHAMED ELSHENAWY	4	2	50%
4	MAHMOUD METWALY	50	22	44%
8	HAMDY FATHY	74	17	23%
9	AHMED ABDELKADER	62	35	56.5%
10	MOHAMED SHERIF	33	6	18.2%
14	HUSSEIN ELSHAHAT	66	21	31.8%
15	DIENG Aliou	51	24	47.1%
17	AMRO ELSOULIA	36	14	38.9%
21	MAALOUL Ali	80	37	46.2%
24	MOHAMED ABDELMONEIM	26	13	50%
30	MOHAMED HANY	73	40	54.8%
7	KAHRABA	13	2	15.4%
13	MARAWAN ATTIA	19	6	31.6%
19	MOHAMED AFSHA	5	4	80%
23	TAU Percy	23	11	47.8%
27	TAHER MOHAMED	19	4	21.1%

83
Offers Made in Defensive Third

Offering to Receive



Offers

Made

8

56

49

66

57

47

22

39

42

46

26

15

10

8

18

38

Offers

Received

3

32

25

29

16

8

5

9

11

12

15

2

3

1

2

5



% Made &

Received

37.5%

57.1%

51%

43.9%

28.1%

17%

22.7%

23.1%

26.2%

26.1%

57.7%

13.3%

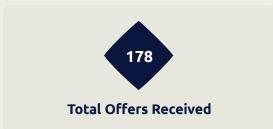
30%

12.5%

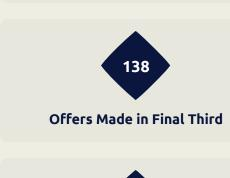
11.1%

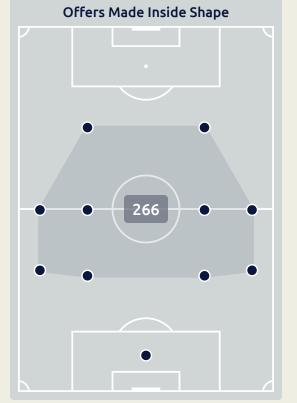
13.2%













HOWIESON Cameron		
LEFT CENTRE MIDFIELD	5	BOXALL Nikko
Offers Made Outside Shape	7	HOWIESON Cameron
	8	GARRIGA Gerard
	10	MANICKUM Dylan
	11	DE VRIES Ryan
•	12	MURATI Regont
	13	LOBO Nathan
	20	TADE Emiliano
	21	DEN HEIJER Michael
	9	KILKOLLY Angus
	14	VALE Jordan
281	16	LEE Joseph
•	17	DRAKE Reid
	19	GILLION William

Player

1 TRACEY Conor

3 MITCHELL Adam

Offers Made in Defensive Third	Offers Made in Middle Third
	146 Offers Made in Defensive Third

263

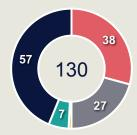
Movement to Receive



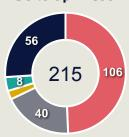
Movement Types by Phase

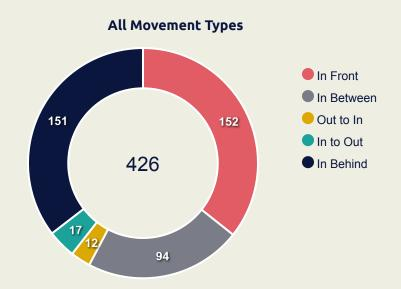


Progression Phase



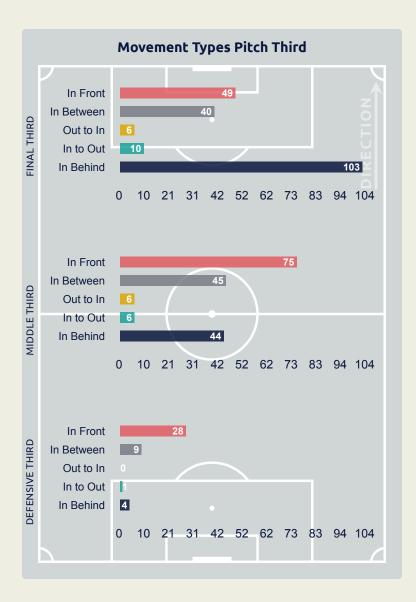
Build Up Phase





Top Ranked Players

Туре	Player	Movements
In Front	30 MOHAMED HANY	28
In Between	8 HAMDY FATHY	25
Out to In	8 HAMDY FATHY	3
In to Out	8 HAMDY FATHY	4
In Behind	14 HUSSEIN ELSHAHAT	37

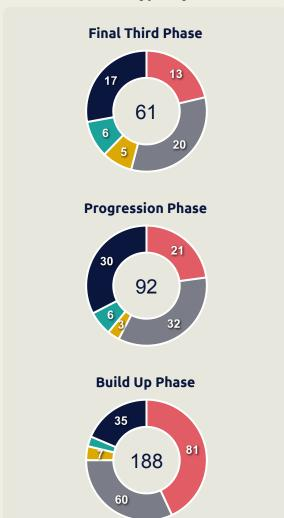


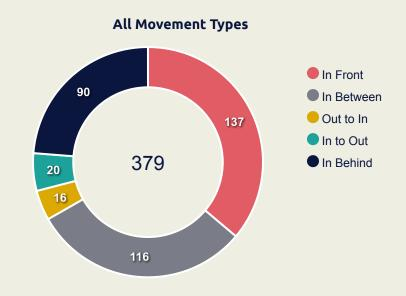
Movement to Receive

Auckland City FC



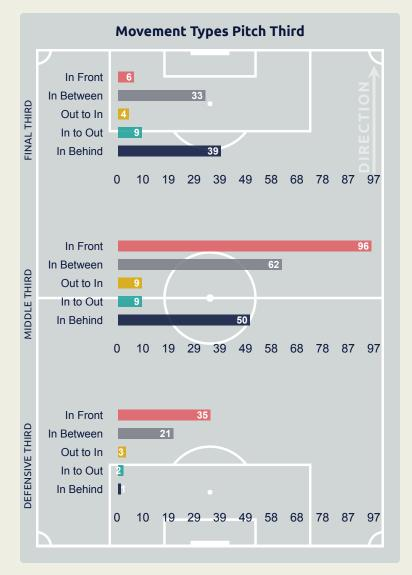
Movement Types by Phase





Top Ranked Players

Туре	Player	Movements
In Front	7 HOWIESON Cameron	31
In Between	8 GARRIGA Gerard	26
Out to In	20 TADE Emiliano	5
In to Out	10 MANICKUM Dylan	5
In Behind	20 TADE Emiliano	17





• • • • • • • • • • • • • • • •

OUT OF POSSESSION



. 🐞 🔸

Defensive Actions





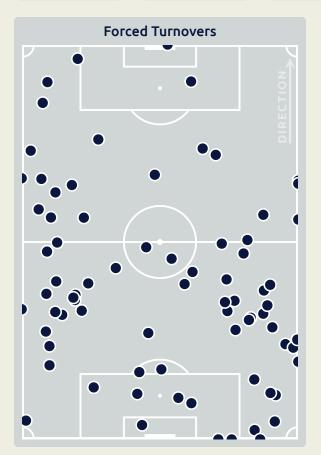


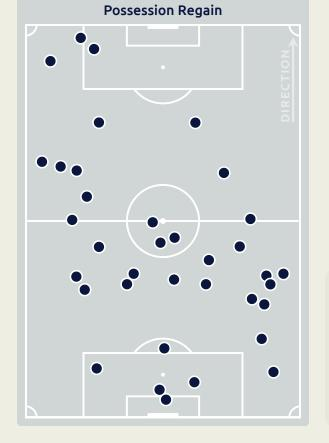
















Most Possession Regains

MOHAMED ABDELMONEIM
LEFT CENTRE BACK

#	Player	Total Possession Regains
1	MOHAMED ELSHENAWY	3
4	MAHMOUD METWALY	3
8	HAMDY FATHY	1
9	AHMED ABDELKADER	2
10	MOHAMED SHERIF	
14	HUSSEIN ELSHAHAT	2
15	DIENG Aliou	5
17	AMRO ELSOULIA	2
21	MAALOUL Ali	2
24	MOHAMED ABDELMONEIM	6
30	MOHAMED HANY	6
7	KAHRABA	
13	MARAWAN ATTIA	4
19	MOHAMED AFSHA	
23	TAU Percy	
27	TAHER MOHAMED	2

Defensive Actions









Possession Regain







Total

Possession

2

2

1

7

1

		Reg
1	TRACEY Conor	8
3	MITCHELL Adam	3
5	BOXALL Nikko	1
7	HOWIESON Cameron	4

Player

8 GARRIGA Gerard

11 DE VRIES Ryan

12 MURATI Regont

LOBO Nathan

TADE Emiliano

KILKOLLY Angus

VALE Jordan


DRAKE Reid

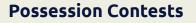
GILLION William

16 LEE Joseph


DEN HEIJER Michael

MANICKUM Dylan









Most Possession Regains

BOXALL Nikko LEFT BACK

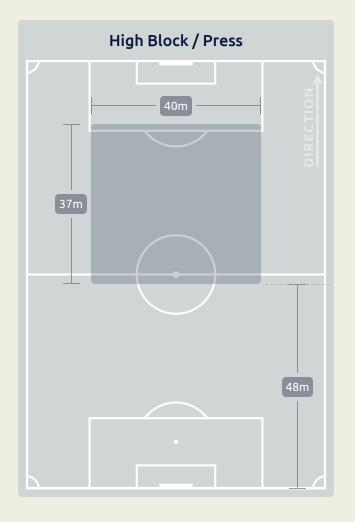
BECTION.
• • •

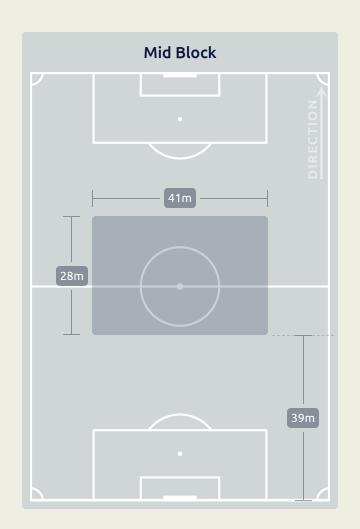
Forced Turnovers

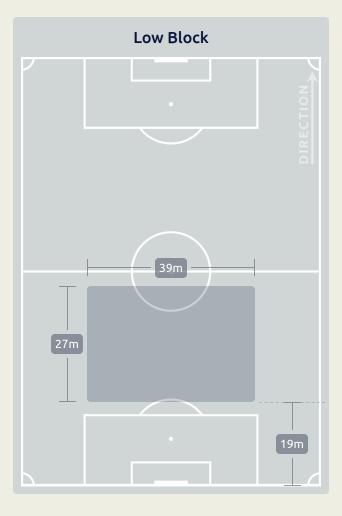


Defensive Line Height & Team Length





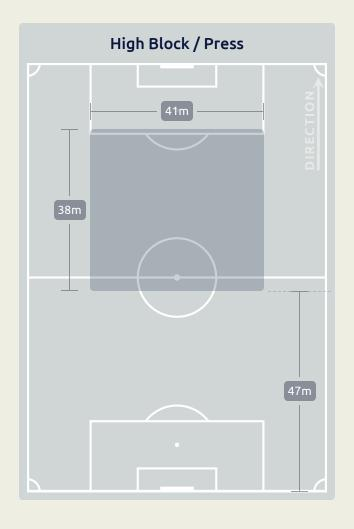


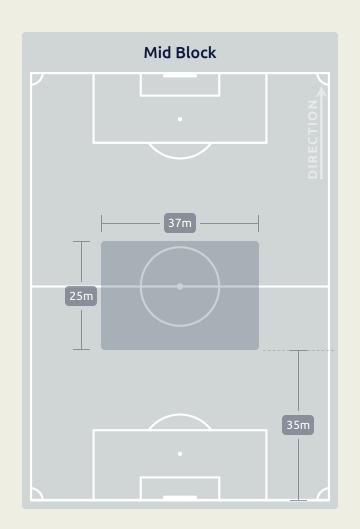


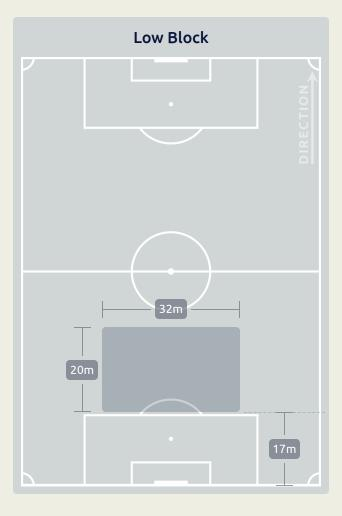
Defensive Line Height & Team Length









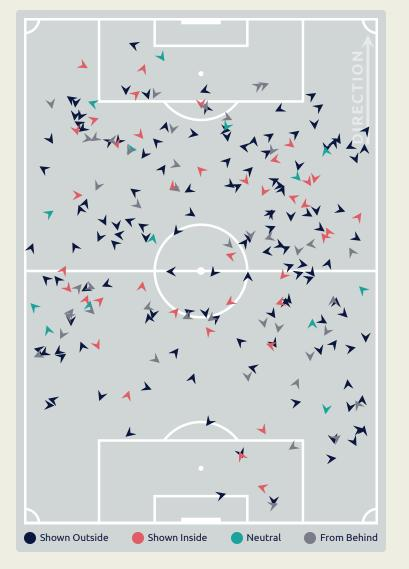


Defensive Pressure



Al Ahly FC















· · · • • • • • • • • • · · ·

GOALKEEPING



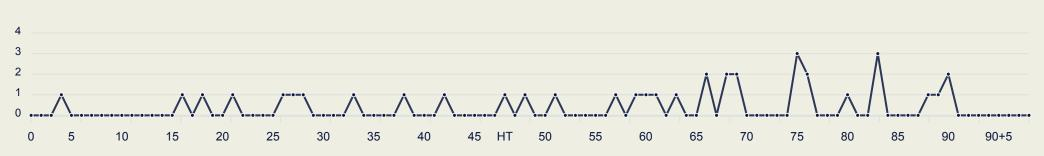
· · · • • • • • • • • • · · ·

Goalkeeping Involvement



Al Ahly FC

Al Ahly FC GK Involvement Timeline

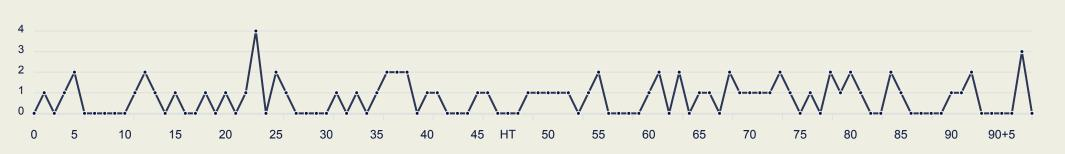






Auckland City FC

Auckland City FC GK Involvement Timeline

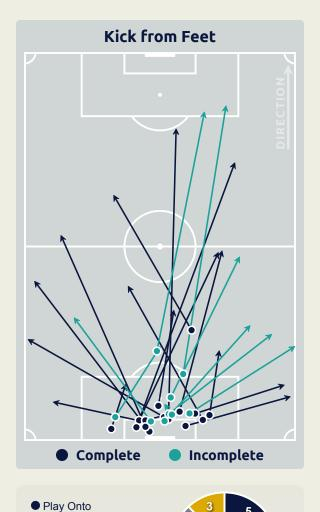




Goalkeeping Distribution







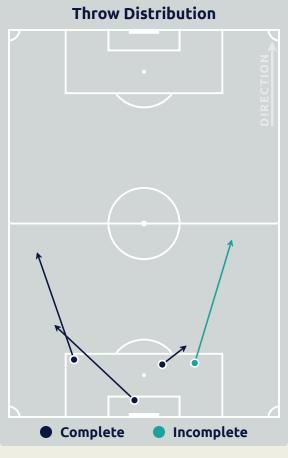
Play Into

Play Around Play Through

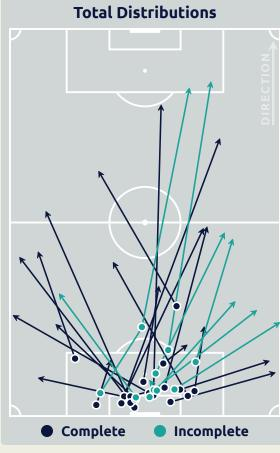
Play Beyond

Other









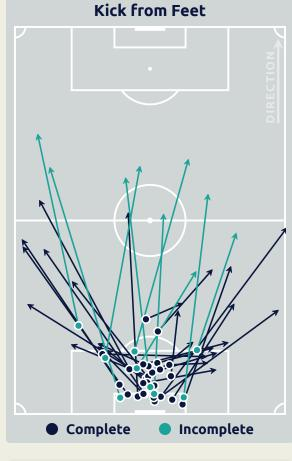


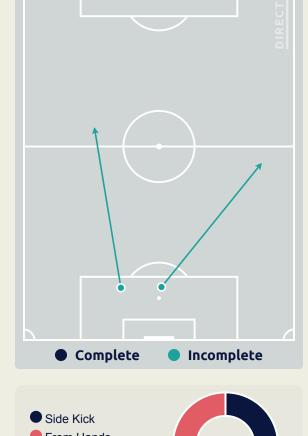
Goalkeeping Distribution



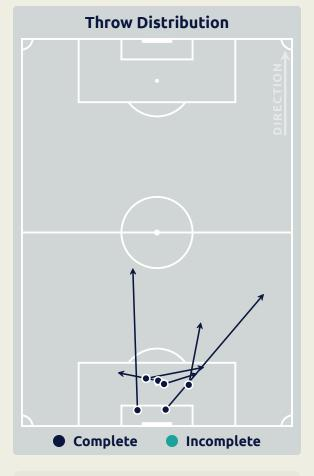
Total Distributions

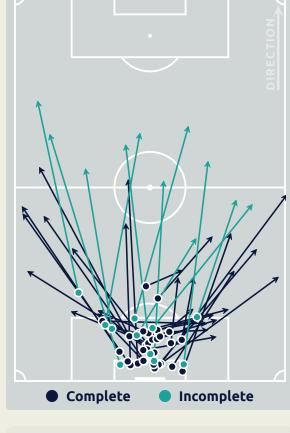






Kick from Hands







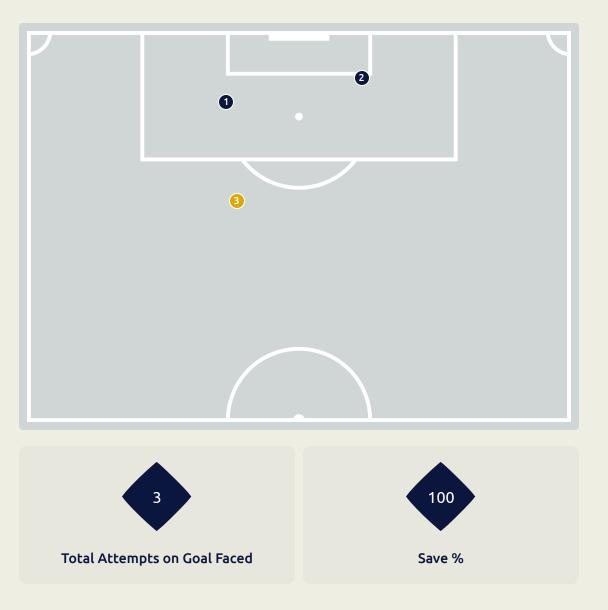


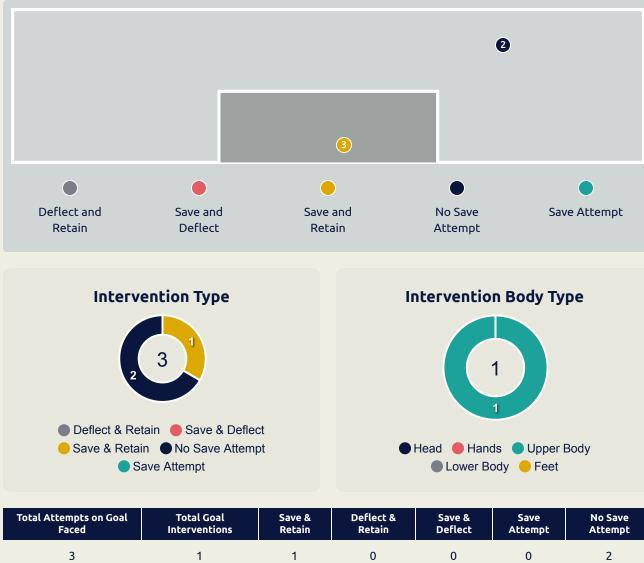




Goal Prevention



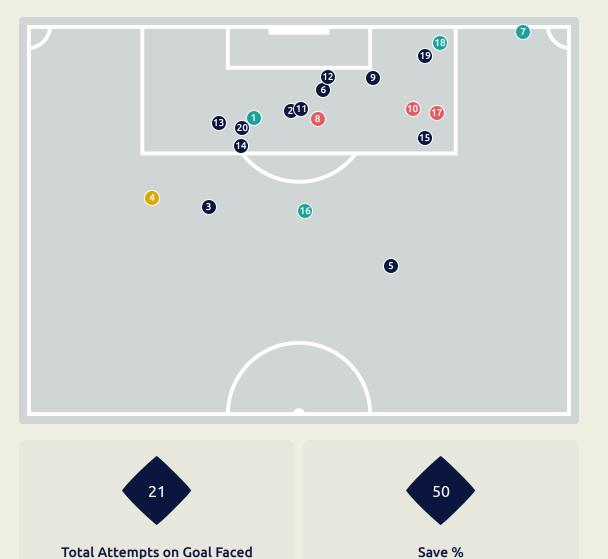




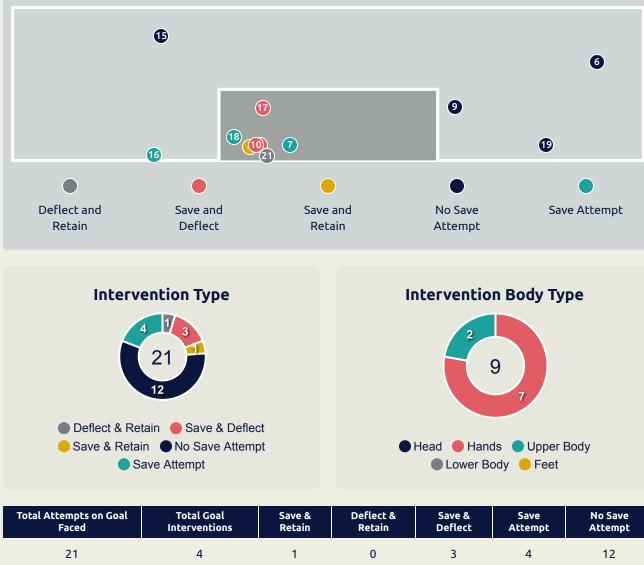
Goal Prevention








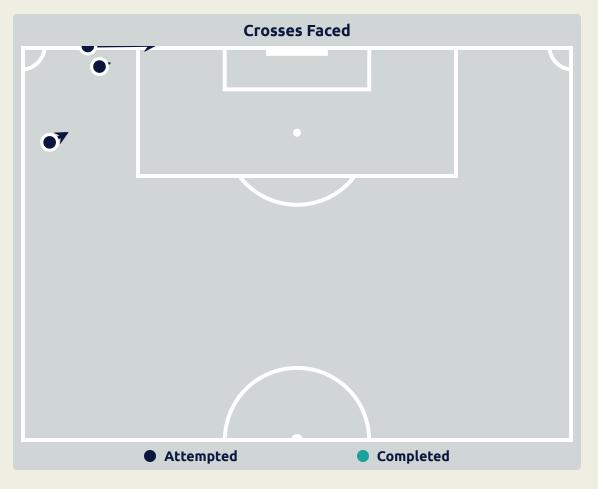
2



Aerial Control








Delivery Types Faced

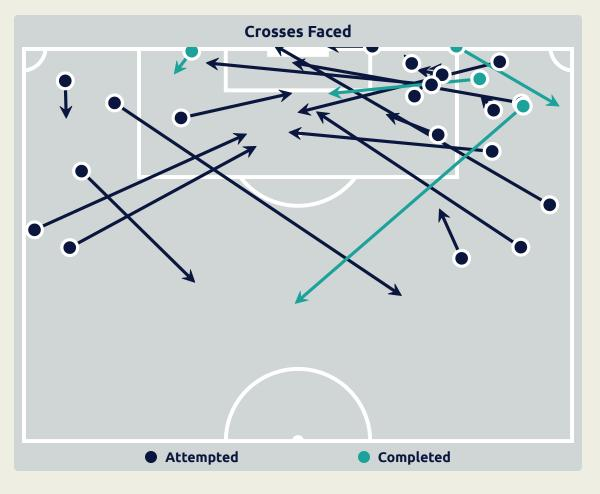
Total	In Swing	Out Swing	Driven	Lofted	Cutback	Push
8	5	1	2			

Aerial Control









Delivery Types Faced

Total	In Swing	Out Swing	Driven	Lofted	Cutback	Push
30		11	3	11		5



SET PLAYS



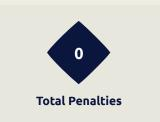
· · · • • • • • • • • • · · ·

Set Plays - Corners



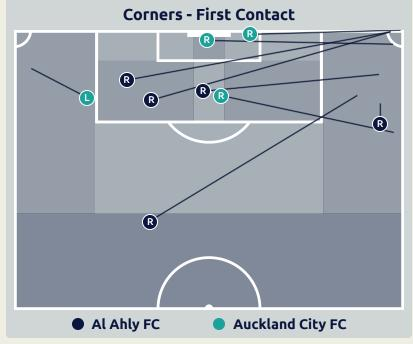












Delivery Type	From Left Side	From Right Side	Total
Direct to Area	1	5	6
Short	1	2	3
Edge of Penalty Area		1	1

Delivery Style	Total
Inswing	
Outswing	3
Driven	1

Free Kicks				
Туре	Total			
Direct	2			
Direct (on target)				
Direct (off target)	1			
Indirect				

First Contacts on Al Ahly FC Crosses





Top 5 Player First Contacts								
Player	Team	Total						
AMRO ELSOULIA	Al Ahly FC	2						
MAALOUL Ali	Al Ahly FC	2						
GARRIGA Gerard	Auckland City FC	2						
HAMDY FATHY	Al Ahly FC	1						
TRACEY Conor	Auckland City FC	1						

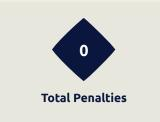
Set Plays - Corners





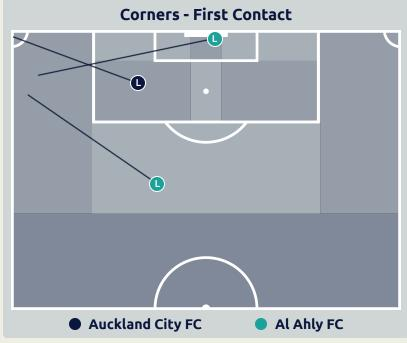












Delivery Type	From Left Side	From Right Side	Total
Direct to Area	3	2	5
Short	1		1
Edge of Penalty Area			

Delivery Style	Total
Inswing	5
Outswing	
Driven	

Free Kicks				
Туре	Total			
Direct	8			
Direct (on target)				
Direct (off target)				
Indirect	2			

First Contacts on Auckland City FC Crosses





Top 5 Player First Contacts							
Player	Team	Total					
TADE Emiliano	Auckland City FC	1					
MOHAMED ELSHENAWY	Al Ahly FC	1					
AMRO ELSOULIA	Al Ahly FC	1					



NUDIIAI DAT

INDIVIDUAL DATA IN POSSESSION



Al Ahly FC v Auckland City FC

In Possession - Distributions





#	Player	Passes Attempted	Passes Completed	Pass Completion %	Switches of Play	Crosses Attempted	Crosses Completed	Line Breaks Attempted	Line Breaks Completed	Line Break Completion %	Ball Progressions	Take Ons	Step Ins	Attempts at Goal	Goals
1	MOHAMED ELSHENAWY	29	19	66%				14	10	71%					
4	MAHMOUD METWALY	49	46	94%				8	5	62%					
8	HAMDY FATHY	35	32	91%				7	6	85%				3	
9	AHMED ABDELKADER	50	44	88%	1			10	8	80%	9	2	7	2	
10	MOHAMED SHERIF	6	5	83%				1						4	1
14	HUSSEIN ELSHAHAT	35	25	71%		9	2	14	11	78%	2	1	1	3	1
15	DIENG Aliou	69	63	91%	1			17	15	88%	3	1	2	1	
17	AMRO ELSOULIA	38	30	79%		2		8	6	75%				1	
21	MAALOUL Ali	94	81	86%		8	2	20	17	85%					
24	MOHAMED ABDELMONEIM	59	56	95%	1			16	16	100%	2		2		
30	MOHAMED HANY	59	53	90%		9	3	11	9	81%	2		2		
7	KAHRABA	4	3	75%				1							
13	MARAWAN ATTIA	19	16	84%										1	
19	MOHAMED AFSHA	10	9	90%				2	1	50%				2	
23	TAU Percy	10	10	100%				2	2	100%	1		1	4	1
27	TAHER MOHAMED	7	6	86%		2	1	1	1	100%	1		1		

In Possession - Offers & Receptions



		Offer movement types							
# Player	Total Offers	In Front	In Between	Out to In	In to Out	In Behind	No Movement	Offers Received	
1 MOHAMED ELSHENAWY	4						4	2	
4 MAHMOUD METWALY	50	8	1				41	22	
8 HAMDY FATHY	74	13	25	3	4	16	13	17	
9 AHMED ABDELKADER	62	15	5	1	1	18	22	35	
10 MOHAMED SHERIF	33		5	1	2	24	1	6	
14 HUSSEIN ELSHAHAT	66	8	8	3	2	37	8	21	
15 DIENG Aliou	51	26	10			1	14	24	
17 AMRO ELSOULIA	36	9	16		2	6	3	14	
21 MAALOUL Ali	80	25	5		2	8	40	37	
24 MOHAMED ABDELMONEIM	26	3					23	13	
30 MOHAMED HANY	73	28	4		1	12	28	40	
7 KAHRABA	13		3		1	8	1	2	
13 MARAWAN ATTIA	19	10	8				1	6	
19 MOHAMED AFSHA	5	3	1				1	4	
23 TAU Percy	23	2	3	1	1	12	4	11	
27 TAHER MOHAMED	19	2		3	1	9	4	4	

In Possession - Distributions

Auckland City FC



#	Player	Passes Attempted	Passes Completed	Pass Completion %	Switches of Play	Crosses Attempted	Crosses Completed	Line Breaks Attempted	Line Breaks Completed	Line Break Completion %	Ball Progressions	Take Ons	Step Ins	Attempts at Goal	Goals
1	TRACEY Conor	44	32	73%				14	8	57%					
3	MITCHELL Adam	67	55	82%	1			14	9	64%	1		1	1	
5	BOXALL Nikko	78	69	88%				16	11	68%	5		5		
7	HOWIESON Cameron	49	42	86%	1	3		8	5	62%					
8	GARRIGA Gerard	27	22	81%				9	6	66%					
10	MANICKUM Dylan	13	9	69%				2	1	50%	1		1		
11	DE VRIES Ryan	19	13	68%				2	1	50%	1	1			
12	MURATI Regont	22	17	77%				3	1	33%	1	1			
13	LOBO Nathan	33	27	82%		2		4	2	50%	5	1	4		
20	TADE Emiliano	16	9	56%		3		2	1	50%	3	2	1	1	
21	DEN HEIJER Michael	68	62	91%				10	7	70%	1		1		
9	KILKOLLY Angus	3	2	67%				1	1	100%					
14	VALE Jordan	8	5	62%				2	1	50%					
16	LEE Joseph	2													
17	DRAKE Reid	3	1	33%											
19	GILLION William	5	5	100%				1	1	100%	3	1	2	1	

In Possession - Offers & Receptions





			Offer movement types								
#	Player	Total Offers	In Front	In Between	Out to In	In to Out	In Behind	No Movement	Offers Received		
1	TRACEY Conor	8	0	0	0	0	0	8	3		
3	MITCHELL Adam	56	11		1		1	43	32		
5	BOXALL Nikko	49	15				1	33	25		
7	HOWIESON Cameron	66	31	21	3	4	2	5	29		
8	GARRIGA Gerard	57	27	26		1	2	1	16		
10	MANICKUM Dylan	47	4	15	2	5	13	8	8		
11	DE VRIES Ryan	22	1	5	1	1	13	1	5		
12	MURATI Regont	39	16	1			2	20	9		
13	LOBO Nathan	42	10	1			11	20	11		
20	TADE Emiliano	46	4	15	5	2	17	3	12		
21	DEN HEIJER Michael	26	12	5				9	15		
9	KILKOLLY Angus	15		6	1	2	6		2		
14	VALE Jordan	10	1				2	7	3		
16	LEE Joseph	8	1	1	1		2	3	1		
17	DRAKE Reid	18	1	12		1	4		2		
19	GILLION William	38	3	8	2	4	14	7	5		



INDIVIDUAL DATA OUT OF POSSESSION



Out of Possession





#	Player	Tackles Made / Won	Blocks	Interceptions	Pressing Direct	Pressing Indirect	Duels Won - Aerial	Duels Won - Physical	Possession Contests won	Clearances	Loose Ball Receptions	Pushing On	Pushing On into Pressing	Possession Regains	Possession Interrupted
1	MOHAMED ELSHENAWY									1	1			3	1
4	MAHMOUD METWALY	3/0	1		1	4	1		1	7	4	9	1	3	5
8	HAMDY FATHY	3/1			6	32			1	2	2	48	24	1	2
9	AHMED ABDELKADER	1/0	2	2	2	19			1		9	26	13	2	1
10	MOHAMED SHERIF				2	37					2	33	15		
14	HUSSEIN ELSHAHAT		2	1		14	1		1	1	5	17	10	2	1
15	DIENG Aliou	4/0	4	1	7	25	2		2	4	11	42	17	5	5
17	AMRO ELSOULIA	2/0		1	5	27	1		1	1	2	38	18	2	2
21	MAALOUL Ali	3/0	2	1		9				1	11	33	4	2	3
24	MOHAMED ABDELMONEIM	2/0		1	3	2	4		4	1	8	12	1	6	
30	MOHAMED HANY	4/0	8	1	4	5	2		2	3	6	35	5	6	3
7	KAHRABA					4					1	1	1		
13	MARAWAN ATTIA	3/2	2		1	2					5	9	2	4	
19	MOHAMED AFSHA					9						10	7		
23	TAU Percy				1	6					1	8	4		
27	TAHER MOHAMED		1			3	1		1		2	5	2	2	

Out of Possession





#	Player	Tackles Made / Won	Blocks	Interceptions	Pressing Direct	Pressing Indirect	Duels Won - Aerial	Duels Won - Physical	Possession Contests won	Clearances	Loose Ball Receptions	Pushing On	Pushing On into Pressing	Possession Regains	Possession Interrupted
1	TRACEY Conor									1	3			8	1
3	MITCHELL Adam	2/1	4		2	8	1		1	10	3	3	1	3	8
5	BOXALL Nikko		5	4	2	3	3		3	8	2	13	1	10	7
7	HOWIESON Cameron	2/0	2	1	3	21				3	6	36	7	4	3
8	GARRIGA Gerard	2/0	3	1	3	46			1	3	4	45	22	2	4
10	MANICKUM Dylan		2		1	28					3	14	5	1	1
11	DE VRIES Ryan	1/0		1	3	23	2		2	1	2	21	10		2
12	MURATI Regont	4/1			4	20		1	1	4	5	35	14	2	2
13	LOBO Nathan	2/0	2		3	11				1	4	24	7	1	2
20	TADE Emiliano	3/0	2		3	30	1		1	1	2	28	17		1
21	DEN HEIJER Michael	2/1	4	3	5	8	1		2	6	8	37	7	7	6
9	KILKOLLY Angus					12					1	13	9		
14	VALE Jordan	1/0				6				1		5	2		
16	LEE Joseph		1		1	6						9	4		1
17	DRAKE Reid	1/0	1		1	13					1	16	7		1
19	GILLION William		3	1	4	29				2	1	24	15	1	2



INDIVIDUAL DATA PHYSICAL



Physical Data





#	Player	Total Distance (m)	Zone 1: 0-7 km/h (m)	Zone 2: 7-15 km/h (m)	Zone 3: 15-20 km/h (m)	Zone 4: 20-25 km/h (m)	Zone 5: 25+ km/h (m)	High Speed Runs (Zone 4)	Sprints (Zone 5)	Top Speed (km/h)
1	MOHAMED ELSHENAWY	5276.2	3994.1	1180.8	59.1	42.2		6	5	31.2
4	MAHMOUD METWALY	9949.6	3511.2	4463.4	1500.4	376.1	98.5	119	41	31.5
8	HAMDY FATHY	10082.8	2767.7	4372.9	1831.0	826.8	283.3	152	63	33.0
9	AHMED ABDELKADER	8153.0	3131.5	3171.5	913.1	574.0	362.8	83	54	32.8
10	MOHAMED SHERIF	9254.0	2995.5	4007.0	1067.0	845.8	338.7	101	71	33.0
14	HUSSEIN ELSHAHAT	8886.1	2742.3	3813.9	1332.9	762.4	234.6	114	57	32.8
15	DIENG Aliou	12021.0	2937.9	5896.3	2208.3	810.2	168.3	176	66	32.7
17	AMRO ELSOULIA	10091.8	3213.2	4149.8	1691.4	816.4	220.0	144	64	32.9
21	MAALOUL Ali	10741.4	3704.7	4336.3	1625.2	711.1	363.1	139	58	32.3
24	MOHAMED ABDELMONEIM	9345.7	3510.3	4083.1	1041.1	474.8	235.5	108	50	32.7
30	MOHAMED HANY	10191.2	3665.8	4236.5	1216.8	647.1	424.0	114	57	32.2
7	KAHRABA	1634.5	533.0	718.7	206.9	116.5	59.3	25	11	29.8
13	MARAWAN ATTIA	2071.1	544.7	937.8	406.5	136.7	45.4	39	9	31.2
19	MOHAMED AFSHA	1682.3	401.7	839.6	357.3	71.2	12.6	28	5	28.5
23	TAU Percy	2432.1	763.9	934.4	280.2	290.6	163.0	31	16	32.9
27	TAHER MOHAMED	2206.3	681.1	982.0	228.6	155.5	158.9	25	17	32.3

Physical Data

Auckland City FC



#	Player	Total Distance (m)	Zone 1: 0-7 km/h (m)	Zone 2: 7-15 km/h (m)	Zone 3: 15-20 km/h (m)	Zone 4: 20-25 km/h (m)	Zone 5: 25+ km/h (m)	High Speed Runs (Zone 4)	Sprints (Zone 5)	Top Speed (km/h)
1	TRACEY Conor	4976.5	3681.1	1174.4	98.0	22.9		14	3	27.2
3	MITCHELL Adam	10539.3	3545.4	4803.8	1431.2	580.7	178.1	124	45	31.6
5	BOXALL Nikko	10285.8	3175.2	4880.6	1370.1	690.2	169.7	112	53	33.0
7	HOWIESON Cameron	12479.9	2805.5	5964.2	2675.7	787.5	245.9	202	60	33.2
8	GARRIGA Gerard	10940.0	2217.5	5327.8	2346.6	747.2	300.9	183	57	34.0
10	MANICKUM Dylan	10062.8	2472.4	4454.8	2209.8	753.7	171.1	179	66	33.0
11	DE VRIES Ryan	8126.5	2662.2	3728.4	859.8	624.9	250.3	81	44	31.9
12	MURATI Regont	11056.4	3447.4	4970.9	1631.9	749.6	257.6	135	63	33.9
13	LOBO Nathan	8918.7	2462.4	4016.1	1447.5	656.4	336.2	120	52	32.2
20	TADE Emiliano	7056.2	1897.4	3106.1	1239.1	607.5	206.0	102	46	30.7
21	DEN HEIJER Michael	11520.6	3284.5	5316.7	1759.2	917.0	244.2	156	68	32.4
9	KILKOLLY Angus	3062.7	685.7	1194.1	784.3	342.1	56.4	55	22	31.7
14	VALE Jordan	2953.9	740.8	1200.2	561.8	392.3	58.8	46	25	28.7
16	LEE Joseph	2385.9	543.3	1083.2	473.1	179.7	106.9	38	12	29.8
17	DRAKE Reid	2446.7	458.0	1267.6	406.4	231.7	82.7	31	16	30.2
19	GILLION William	5461.0	1085.1	2647.0	1100.4	450.5	178.6	76	39	34.3



. 🐞

. 📥